Premier Cryogenics Limited



# **PREMIER CRYOGENICS LIMITED**

**TWENTY-SIXTH ANNUAL REPORT 2019-2020** 

#### **CORPORATE INFORMATION**

# **BOARD OF DIRECTORS** as on 31<sup>st</sup> July, 2020

DR. PRANABANANDA BHARALI, Chairman ABHIJIT BAROOAH, Managing Director ANAMIKA CHOWDHARY, Director NITIN CHANDRA BARUAH, Director GEORGE CHACKO, Director DR. MUNINDRA KAKATI, Independent Director SWAPAN KR HANDIQUE, Independent Director CA RAJKAMAL BHUYAN, Independent Director DIPAK KR. DEKA, Nominee Director

#### AUDIT COMMITTEE

CA RAJKAMAL BHUYAN, Chairman SWAPAN KR HANDIQUE, Member NITIN CH. BARUAH, Member

#### NOMINATION & REMUNERATION COMMITTEE

SWAPAN KR HANDIQUE, Chairman DR. MUNINDRA KAKATI, Member GEORGE CHACKO, Member

#### STAKEHOLDERS RELATIONSHIP COMMITTEE

SWAPAN KR HANDIQUE, Chairman ABHIJIT BAROOAH, Member

ANAMIKA CHOWDHARY, Member

#### CORPORATE SOCIAL RESPONSIBILITY COMMITTEE

SWAPAN KR HANDIQUE, Chairman ABHIJIT BAROOAH, Member GEORGE CHACKO, Member

#### **CHIEF FINANCIAL OFFICER**

ARCHANA BARUAH

# COMPANY SECRETARY

ANJAN TALUKDAR

#### **REGISTERED OFFICE**

136, Maniram Dewan Road Chandmari, Guwahati – 781 003 Phone : (0361) 2660192, 2660193 Fax : 91 – 0361 – 2661787 E-mail : info@premiercryogenics.com Website : www.premiercryogenics.com CIN : L24111AS1994PLC004051

#### FACTORY

Lokhra Road, Saukuchi, Guwahati–781 034 Gandhalibebejia, P.O. Samaguri, Nagaon–782140

#### AUDITORS

Messers Singhi & Co. Chartered Accountants

#### BANKER

State Bank of India

#### REGISTRAR & SHARE TRANSFER AGENT

NICHE TECHNOLOGIES (P) LTD. 3A, Auckland Place, 7<sup>th</sup> Floor, Room No. 7A & 7B Kolkata – 700 017

#### STOCK EXCHANGE

THE CALCUTTA STOCK EXCHANGE LTD. 7, Lyons Range, Kolkata – 700 001

#### **Contents :** Notice .....1 Annexure to Notice ... ... 11 Boards' Report ... ... 12 Annexures to Boards' Report ... ... 21 Management Discussion & Analysis Key Performance Indicators Corporate Governance Report Corporate Policies & Report .... 50 **Compliance** Certificates .... 52 Standalone Financial Statements Auditors' Report 55 Balance Sheet Statement of Profit and Loss Cash Flow Statement .... 62 Notes to the Financial Statements & Significant Accounting Policies ...... 63 Notes on Financial Statements **Consolidated Financial Statements** Auditors' Report Consolidated Balance Sheet Consolidated Statement of Profit and Loss ..... 81 Consolidated Cash Flow Statement Notes on Consolidated Financial Statements & Significant Accounting Policies Nomination Form 92 ... ...

#### NOTICE

**NOTICE** is hereby given that the Twenty-sixth Annual General Meeting of the Members of Premier Cryogenics Ltd. will be held on Monday the 28<sup>th</sup> September, 2020 at 3:30 P.M. (IST) through Video Conferencing ("VC") / Other Audio Visual Means ("OAVM") to transact the following business:

#### **ORDINARY BUSINESS :**

- 1) To receive, consider and adopt the Audited Financial Statements of the Company (including Consolidated Financial Statements) for the financial year ended March 31, 2020 together with the Reports of the Board of Directors and Auditors thereon.
- 2) To declare Dividend on Equity Shares for the financial year ended March 31, 2020.
- 3) To appoint a Director in place of Dr. Pranabananda Bharali (DIN: 00627151) who retires by rotation and being eligible, offers himself for re-appointment.

#### **SPECIAL BUSINESS :**

4) To re-appoint Mr. Abhijit Barooah (DIN: 00287145) as the Managing Director and in this regard to consider and if thought fit, to pass with or without modification(s), the following resolution, as an Ordinary Resolution:

"RESOLVED THAT pursuant to and in accordance with the provisions of Sections 196, 197, 203 and any other applicable provisions of the Companies Act, 2013, Rules thereunder (including any statutory modification(s) or re-enactment thereof for the time being in force) read with Schedule V to the Companies Act, 2013, the Company's Articles of Association and any other applicable laws for the time being in force, the Company hereby approves the re-appointment and terms of remuneration of Mr. Abhijit Barooah (DIN : 00287145) as Managing Director of the Company for a further period of five consecutive years with effect from 6th October, 2020 until 5<sup>th</sup> October, 2025 upon the terms and conditions of re-appointment and remuneration as contained in the draft Agreement, material terms of which are set out in the explanatory statement attached to the notice of this meeting, and the Board of Directors (hereinafter called 'the Board') be and is hereby authorized to alter and vary the terms and conditions of the said re-appointment and remuneration in such manner so as not to exceed the limits specified in Schedule V to the Companies Act, 2013, as may be agreed to between the Board and Mr. Abhijit Barooah".

5) To approve for continuation of the appointment of Dr. Pranabananda Bharali (DIN: 00627151) as a Nonexecutive Director and in this regard to consider and if thought fit, to pass with or without modification, the following resolution as a Special Resolution:

"RESOLVED THAT pursuant to and in accordance with the provisions of Regulation 17(1A) of the Securities and Exchange Board of India (Listing Obligations and Disclosure Requirements) Regulations, 2015, as amended and other applicable provisions, if any, of the Companies Act, 2013 and Rules framed thereunder, consent of the members be and is hereby accorded for the continuation of appointment of Dr. Pranabananda Bharali (DIN:00627151), Director of the Company, to continue to hold office as a Non-executive Director of the Company till the end of his term notwithstanding that Dr. Bharali has already crossed 75 years of age."

> For **PREMIER CRYOGENICS LTD.** By Order of the Board Sd/-ANJAN TALUKDAR COMPANY SECRETARY

Date : 31<sup>st</sup> July, 2020 Place: Guwahati

- Note :
- 1) In view of the present Covid-19 pandemic, the Ministry of Corporate Affairs ('MCA') has vide its General Circular Nos. 14/2020, 17/2020 and 20/2020 dated 8<sup>th</sup> April, 2020, 13<sup>th</sup> April, 2020 and 5<sup>th</sup> May, 2020 respectively and the Securities and Exchange Board of India (SEBI) vide Circular No. SEBI/HO/CFD/CMD1/CIR/P/2020/79 dated 12<sup>th</sup> May, 2020 (collectively referred to as "the Circulars") permitted the holding of the Annual General Meeting ('AGM') through Video Conferencing ('VC') or Other Audio Visual Means ('OAVM'), without the physical presence of the Members at a common venue. In compliance with the provisions of the said Circulars and the provisions of the Companies Act, 2013 ('Act') and the SEBI (Listing Obligations and Disclosure Requirements) Regulations, 2015, the AGM of the Company is being held through VC/OAVM. The deemed venue for the AGM shall be the Registered Office of the Company.

- 2) An Explanatory statement pursuant to Section 102 of the Companies Act, 2013 relating to the Special Businesses to be transacted at the Annual General Meeting is annexed hereto. The Board of Directors have considered and decided to include the item Nos. 4 and 5 given above as Special Business in the AGM as they are unavoidable in nature.
- 3) PURSUANT TO THE PROVISIONS OF THE ACT, A MEMBER ENTITLED TO ATTEND AND VOTE AT THE AGM IS ENTITLED TO APPOINT A PROXY TO ATTEND AND VOTE ON HIS/HER BEHALF AND THE PROXY NEED NOT BE A MEMBER OF THE COMPANY. SINCE THIS AGM IS BEING HELD PURSUANT TO THE CIRCULARS THROUGH VC/OAVM, THE REQUIREMENT OF PHYSICAL ATTENDANCE OF MEMBERS HAS BEEN DISPENSED WITH. ACCORDINGLY, IN TERMS OF THE CIRCULARS, THE FACILITY FOR APPOINTMENT OF PROXIES BY THE MEMBERS WILL NOT BE AVAILABLE FOR THIS AGM AND HENCE THE PROXY FORM AND ATTENDANCE SLIP ARE NOT ANNEXED TO THIS NOTICE.
- 4) Since the AGM shall be held through VC/OAVM, the Route Map of the venue of the meeting is not annexed hereto.
- 5) **DESPATCH OF NOTICE, ANNUAL REPORT THROUGH ELECTRONIC MODE:** Pursuant to the MCA and SEBI Circulars mentioned above, in view of the prevailing situation, owing to the difficulties involved in dispatching of physical copies, the Notice of the 26<sup>th</sup> AGM and the Annual Report for the year 2019-2020, including therein the Audited Financial Statements for the said year, are being sent only by email to the Members. Therefore, those Members, whose email address is not registered with the Company or its RTA or with their respective Depository Participant(s), and who wish to receive the Notice and the Annual Report and all other communication sent by the Company, from time to time, can get their email address registered by following the steps as given below:

#### Instructions to register/update the Email ID:

a.	For Members holding shares in Physical Form: Send a mail to the Company and Registrar & Share Transfer Agent of the Company, Niche Technologies Pvt. Ltd. at info@premiercryogenics.com and nichetechpl@nichetechpl.com respectively along with the scanned copy of the request letter duly signed by sole/first shareholder quoting the Folio No., Name of shareholder, scanned copy of the share certificate (front and back), PAN (self-attested scanned copy of PAN Card), AADHAR (self-attested scanned copy of Aadhar Card) for registering email address.
b.	<b>For Members holding shares in Demat Form:</b> Please contact your Depository Participant (DP) and register your email address.

- 6) The Notice of the 26<sup>th</sup> AGM and the Annual Report for the year 2019-20 will be available on the website of the Company at www.premiercryogenics.com.
- 7) The Register of Members and Share Transfer Books of the Company shall remain closed from Tuesday the 22<sup>nd</sup> September, 2020 to Monday the 28<sup>th</sup> September, 2020 both days inclusive.
- 8) The Instructions for participation by Shareholders in the AGM through VC/OAVM and E-Voting are given in the subsequent paragraphs.

#### 9) CDSL e-Voting System - For Remote e-Voting and e-voting during AGM

- As you are aware, in view of the situation arising due to COVID-19 global pandemic, the general meetings of the companies shall be conducted as per the guidelines issued by the Ministry of Corporate Affairs (MCA) vide Circular No. 14/2020 dated April 8, 2020, Circular No.17/2020 dated April 13, 2020 and Circular No. 20/2020 dated May 05, 2020. The forthcoming AGM will thus be held through video conferencing (VC) or other audio visual means (OAVM). Hence, Members can attend and participate in the ensuing AGM through VC/OAVM.
- 2. Pursuant to the provisions of Section 108 of the Companies Act, 2013 read with Rule 20 of the Companies (Management and Administration) Rules, 2014 (as amended) and Regulation 44 of SEBI (Listing Obligations & Disclosure Requirements) Regulations 2015 (as amended), and MCA Circulars dated April 08, 2020, April 13, 2020 and May 05, 2020 the Company is providing facility of remote e-voting to its Members in respect of the business to be transacted at the AGM. For this purpose, the Company has entered into an agreement with Central Depository Services (India) Limited (CDSL) for facilitating voting through electronic means, as the authorized e-Voting's agency. The facility of casting votes by a member using remote e-voting as well as the e-voting system on the date of the AGM will be provided by CDSL.

- 3. The Members can join the AGM in the VC/OAVM mode 15 minutes before and after the scheduled time of the commencement of the Meeting by following the procedure mentioned in the Notice. The facility of participation at the AGM through VC/OAVM will be made available to atleast 1000 members on first come first served basis. This will not include large Shareholders (Shareholders holding 2% or more shareholding), Promoters, Institutional Investors, Directors, Key Managerial Personnel, the Chairpersons of the Audit Committee, Nomination and Remuneration Committee and Stakeholders Relationship Committee, Auditors etc. who are allowed to attend the AGM without restriction on account of first come first served basis.
- 4. The attendance of the Members attending the AGM through VC/OAVM will be counted for the purpose of ascertaining the quorum under Section 103 of the Companies Act, 2013.
- 5. Pursuant to MCA Circular No. 14/2020 dated April 08, 2020, , the facility to appoint proxy to attend and cast vote for the members is not available for this AGM. However, in pursuance of Section 112 and Section 113 of the Companies Act, 2013, representatives of the members such as the President of India or the Governor of a State or body corporate can attend the AGM through VC/OAVM and cast their votes through e-voting.
- 6. In line with the Ministry of Corporate Affairs (MCA) Circular No. 17/2020 dated April 13, 2020, the Notice calling the AGM has been uploaded on the website of the Company at www.premiercryogenics.com. The Notice can also be accessed from the websites of the Stock Exchange i.e. Calcutta Stock Exchange at www.cse-india.com. The AGM Notice is also disseminated on the website of CDSL (agency for providing the Remote e-Voting facility and e-voting system during the AGM) i.e. www.evotingindia.com.
- The AGM has been convened through VC/OAVM in compliance with applicable provisions of the Companies Act, 2013 read with MCA Circular No. 14/2020 dated April 8, 2020 and MCA Circular No. 17/2020 dated April 13, 2020 and MCA Circular No. 20/2020 dated May 05, 2020.

#### THE INSTRUCTIONS FOR SHAREHOLDERS FOR REMOTE E-VOTING ARE AS UNDER:

- (i) The voting period begins on 25<sup>th</sup> September, 2020 (9:00 am IST) and ends on 27<sup>th</sup> September, 2020 (5:00 pm IST). During this period shareholders of the Company, holding shares either in physical form or in dematerialized form, as on the cut-off date of 21<sup>st</sup> September, 2020, may cast their vote electronically. The e-voting module shall be disabled by CDSL for voting thereafter.
- (ii)Shareholders who have already voted prior to the meeting date would not be entitled to vote at the meeting.
- (iii) The shareholders should log on to the e-voting website www.evotingindia.com.
- (iv) Click on "Shareholders" module.
- (v) Now Enter your User ID
  - a. For CDSL: 16 digits beneficiary ID,
  - b. For NSDL: 8 Character DP ID followed by 8 Digits Client ID,
  - c. Shareholders holding shares in Physical Form should enter Folio Number registered with the Company. OR

Alternatively, if you are registered for CDSL's **EASI/EASIEST** e-services, you can log-in at <u>https://www.cdslindia.com</u> from <u>Login - My@asi</u> using your login credentials. Once you successfully log-in to CDSL's **EASI/EASIEST** e-services, click on **e-Voting** option and proceed directly to cast your vote electronically.

- (vi) Next enter the Image Verification as displayed and Click on Login.
- (vii) If you are holding shares in demat form and had logged on to <u>www.evotingindia.com</u> and voted on an earlier evoting of any company, then your existing password is to be used.
- (viii) If you are a first time user follow the steps given below:

	For Members holding shares in Demat Form and Physical Form		
PAN	Enter your 10 digit alpha-numeric PAN issued by Income Tax Department (Applicable for both demat shareholders as well as physical shareholders)		
	•Shareholders who have not updated their PAN with the Company/Depository		
	Participant are requested to use the sequence number which is printed on Postal Ballot / Attendance Slip indicated in the PAN field.		

Dividend	Enter the Dividend Bank Details or Date of Birth (in dd/mm/yyyy format) as recorded in		
Bank	your demat account or in the company records in order to login.		
Details <b>OR</b>	•If both the details are not recorded with the depository or company, please enter the		
Date of	member-id / folio number in the Dividend Bank details field as mentioned in		
Birth	instruction (v).		
(DOB)			

(ix) After entering these details appropriately, click on "SUBMIT" tab.

- (x) Shareholders holding shares in physical form will then directly reach the Company selection screen. However, shareholders holding shares in demat form will now reach 'Password Creation' menu wherein they are required to mandatorily enter their login password in the new password field. Kindly note that this password is to be also used by the demat holders for voting for resolutions of any other company on which they are eligible to vote, provided that company opts for e-voting through CDSL platform. It is strongly recommended not to share your password with any other person and take utmost care to keep your password confidential.
- (xi) For shareholders holding shares in physical form, the details can be used only for e-voting on the resolutions contained in this Notice.
- (xii) Click on the EVSN for the relevant Company Name i.e. **PREMIER CRYOGENICS LTD.** on which you choose to vote.
- (xiii) On the voting page, you will see "RESOLUTION DESCRIPTION" and against the same the option "YES/NO" for voting. Select the option YES or NO as desired. The option YES implies that you assent to the Resolution and option NO implies that you dissent to the Resolution.
- (xiv) Click on the "RESOLUTIONS FILE LINK" if you wish to view the entire Resolution details.
- (xv) After selecting the resolution you have decided to vote on, click on "SUBMIT". A confirmation box will be displayed. If you wish to confirm your vote, click on "OK", else to change your vote, click on "CANCEL" and accordingly modify your vote.
- (xvi) Once you "CONFIRM" your vote on the resolution, you will not be allowed to modify your vote.
- (xvii) You can also take a print of the votes cast by clicking on "Click here to print" option on the Voting page.
- (xviii) If a demat account holder has forgotten the login password then Enter the User ID and the image verification code and click on Forgot Password & enter the details as prompted by the system.
- (xix)Shareholders can also cast their vote using CDSL's mobile app "**m-Voting**". The m-Voting app can be downloaded from respective Store. Please follow the instructions as prompted by the mobile app while voting on your mobile.

# PROCESS FOR THOSE SHAREHOLDERS WHOSE EMAIL ADDRESSES ARE NOT REGISTERED WITH THE DEPOSITORIES FOR OBTAINING LOGIN CREDENTIALS FOR E-VOTING FOR THE RESOLUTIONS PROPOSED IN THIS NOTICE:

- 1. For Physical shareholders- please provide necessary details like Folio No., Name of shareholder, scanned copy of the share certificate (front and back), PAN (self attested scanned copy of PAN card), AADHAR (self attested scanned copy of Aadhar Card) by email to Company's email id at info@premiercryogenics.com/ RTA email id at nichetechpl@nichetechpl.com.
- **2. For Demat shareholders -**, please provide Demat account details (CDSL-16 digit beneficiary ID or NSDL-16 digit DPID + CLID), Name, client master or copy of Consolidated Account statement, PAN (self attested scanned copy of PAN card), AADHAR (self attested scanned copy of Aadhar Card) to Company's email id at info@premiercryogenics.com/ RTA email id at nichetechpl@nichetechpl.com.

# INSTRUCTIONS FOR SHAREHOLDERS ATTENDING THE AGM THROUGH VC/OAVM ARE AS UNDER:

- 1.Shareholder will be provided with a facility to attend the AGM through VC/OAVM through the CDSL e-Voting system. Shareholders may access the same at https://www.evotingindia.com under shareholders/members login by using the remote e-voting credentials. The link for VC/OAVM will be available in shareholder/members login where the EVSN of Company will be displayed.
- 2. Shareholders are encouraged to join the Meeting through Laptops / IPads for better experience.

- 3. Further shareholders will be required to allow Camera and use Internet with a good speed to avoid any disturbance during the meeting.
- 4.Please note that Participants Connecting from Mobile Devices or Tablets or through Laptop connecting via Mobile Hotspot may experience Audio/Video loss due to Fluctuation in their respective network. It is therefore recommended to use Stable Wi-Fi or LAN Connection to mitigate any kind of aforesaid glitches.
- 5.Shareholders who would like to express their views/ask questions during the meeting may register themselves as a speaker by sending their request in advance atleast 2 (two) days (48 hours) prior to meeting mentioning their name, demat account number/folio number, email id, mobile number at company's email id: info@premiercryogenics.com. The shareholders who do not wish to speak during the AGM but have queries may send their queries in advance 2 (two) days (48 hours) prior to meeting mentioning their name, demat account number/folio number, email id, mobile number at company's email id: info@premiercryogenics.com. The shareholders who do not wish to speak during the AGM but have queries may send their queries in advance 2 (two) days (48 hours) prior to meeting mentioning their name, demat account number/folio number, email id, mobile number at: info@premiercryogenics.com. These queries will be replied to by the company suitably by email.
- 6. Those shareholders who have registered themselves as a speaker will only be allowed to express their views/ask questions during the meeting.

#### INSTRUCTIONS FOR SHAREHOLDERS FOR E-VOTING DURING THE AGM ARE AS UNDER:-

- 1. The procedure for e-Voting on the day of the AGM is same as the instructions mentioned above for Remote e-voting.
- 2. Only those shareholders, who are present in the AGM through VC/OAVM facility and have not casted their vote on the Resolutions through remote e-Voting and are otherwise not barred from doing so, shall be eligible to vote through e-Voting system available during the AGM.
- 3. If any Votes are cast by the shareholders through the e-voting available during the AGM and if the same shareholders have not participated in the meeting through VC/OAVM facility, then the votes cast by such shareholders shall be considered invalid as the facility of e-voting during the meeting is available only to the shareholders attending the meeting.
- 4. Shareholders who have voted through Remote e-Voting will be eligible to attend the AGM. However, they will not be eligible to vote at the AGM.

#### (xx) Note for Non-Individual Shareholders & Custodians :

- Non-Individual shareholders (i.e. other than Individuals, HUF, NRI etc.) and Custodian are required to log on to <u>www.evotingindia.com</u> and register themselves in the "Corporates" module.
- A scanned copy of the Registration Form bearing the stamp and sign of the entity should be emailed to <u>helpdesk.evoting@cdslindia.com</u>.
- After receiving the login details a Compliance User should be created using the admin login and password. The Compliance User would be able to link the account(s) for which they wish to vote on.
- The list of accounts linked in the login should be mailed to helpdesk.evoting@cdslindia.com and on approval of the accounts they would be able to cast their vote.
- A scanned copy of the Board Resolution and Power of Attorney (POA) which they have issued in favour of the Custodian, if any, should be uploaded in PDF format in the system for the scrutinizer to verify the same.
- Alternatively Non Individual shareholders are required to send the relevant Board Resolution/ Authority letter etc. together with attested specimen signature of the duly authorized signatory who are authorized to vote, to the Scrutinizer at his email address: chandancsp@rediffmail.com and to the Company at the email address viz; info@premiercryogenics.com, if they have voted from individual tab & not uploaded same in the CDSL e-voting system for the scrutinizer to verify the same.

If you have any queries or issues regarding attending AGM & e-Voting from the e-Voting System, you may refer the Frequently Asked Questions ("FAQs") and e-voting manual available at <u>www.evotingindia.com</u>, under help section or write an email to <u>helpdesk.evoting@cdslindia.com</u> or contact Mr. Nitin Kunder (022-23058738) or Mr. Mehboob Lakhani (022-23058543) or Mr. Rakesh Dalvi (022-23058542).

All grievances connected with the facility for voting by electronic means may be addressed to Mr. Rakesh Dalvi, Manager, (CDSL, ) Central Depository Services (India) Limited, A Wing, 25th Floor, Marathon Futurex, Mafatlal Mill Compounds, N M Joshi Marg, Lower Parel (East), Mumbai - 400013 or send an email to helpdesk.evoting@cdslindia.com or call on 022-23058542/43.

#### 10) Other information for Members:

- a. In case of joint holders attending the meeting, only such joint holder who is higher in the order of names will be entitled to vote.
- b. The voting right of shareholders shall be in proportion to their shares of the paid-up equity capital of the Company as on the cut-off date of 21<sup>st</sup> September, 2020. A person who is not a member as on cut-off date should treat this notice for information purpose only.
- c. The Shareholders shall have one vote per equity share held by them as on the cut-off date of 21<sup>st</sup> September, 2020. The facility of e-voting would be provided once for every folio / client id, irrespective of the number of joint holders.
- d. Since the Company is required to provide members the facility to cast their vote by electronic means, Shareholders of the Company, holding shares either in physical form or in dematerialized form, as on the cut-off date of 21<sup>st</sup> September, 2020 and not casting their vote electronically before the AGM, may only cast their vote at the Annual General Meeting.
- e. Investors who became members of the Company subsequent to the dispatch of the Notice / Email and holds the shares as on the cut-off date i.e. 21<sup>st</sup> September, 2020, are requested to send the written / email communication to the Company at info@premiercryogenics.com or to the Company's RTA Niche Technologies Pvt. Ltd. at nichetechpl@nichetechpl.com by mentioning their Folio No. / DP ID and Client ID to obtain the Login-ID and Password for e-voting.
- f. Mr. Chandan Kr. Dowerah, Practicing Company Secretary (Certificate of Practice Number 785) has been appointed as the Scrutinizer to scrutinize the remote e-voting process and voting at the AGM in a fair and transparent manner. The Scrutinizer will submit, not later than 3 days of conclusion of the AGM, a consolidated Scrutinizer's Report of the total votes cast in favour or against, if any, to the Chairman of the Company or a person authorized by him in writing, who shall countersign the same and declare the result of the voting forthwith.
- g. The Results declared along with the Scrutinizer's Report shall be placed on the Company's website www.premiercryogenics.com and on the website of CDSL. The same will be communicated to the listed stock exchanges viz. The Calcutta Stock Exchange where shares are listed.

#### Information relating to Dividend:

- 11) Dividend for the year ended 31<sup>st</sup> March, 2020, as recommended by the Board, if declared at the meeting, will be paid on or after 28<sup>th</sup> September, 2020 within the statutory period, to those Members whose names appear on the Company's Register of Members / Beneficiary Owners as on 21<sup>st</sup> September, 2020. In respect of shares held in Electronic/demat form, the dividend will be paid as per details furnished by the Depositories for the purpose.
- 12) Pursuant to Sec. 124 of the Companies Act, 2013, the Company has transferred the amount of dividend remaining unpaid or unclaimed for a period of seven years to the Investor Education and Protection Fund (IEPF) of the Central Government. The unpaid/unclaimed dividend for the year 2012-13 will complete the statutory period of 7 years on 28<sup>th</sup> October, 2020 and the amount shall be due for transfer thereafter to the IEPF. Members who have not yet encashed their dividend for financial years 2012-13, 2013-14, 2014-15, 2015-16, 2016-17, 2017-18 and 2018-19 are requested to make their claims to the Company without any delay. The details of the unpaid or unclaimed amounts lying with the Company as on 23<sup>rd</sup> September, 2019 (date of last AGM) is uploaded on the Company's website (www.premiercryogenics.com). The Company has also been uploading the details with the Ministry of Corporate Affairs every year.
- 13) The Company has been distributing dividend through National Electronic Clearing Services (NECS) to those members who have given their mandates and to members holding shares in electronic/demat form. The dividend for the year ended 31<sup>st</sup> March, 2020, if declared by the Members at the meeting, will be paid as per their mandate registered with the Company or with their Depository Participants.
- 14) Members who have not registered or updated their mandate for receiving the dividend directly in their bank accounts through Electronic Clearing Service or any other means, can register their Mandate to receive their dividend directly into their bank account by sending scanned copy of the following details/documents by email at the Company's email address: info@premiercryogenics.com or email address of the Company's RTA: nichetechpl@nichetechpl.com by 18<sup>th</sup> September, 2020:

1.	For Members holding shares in physical form:			
	a. a signed request letter mentioning your name, folio number, complete address and			
	following details relating to bank account in which the dividend is to be received:			
	i) Name and Branch of Bank and Bank Account type;			
	ii)Bank Account Number allotted by your bank;			
	iii)11 digit IFSC Code;			
	b. self attested scanned copy of cancelled cheque bearing the name of the Member or the			
	first holder, in case the shares are held jointly;			
	c. self attested scanned copy of the PAN Card; and			
	d. self attested scanned copy of address proof (viz., Aadhar Card) in support of the address			
	of the Member as registered with the Company.			
2.	For Members holding shares in demat form:			
	Please update your Mandate through your Depository Participant (DP)			

- 15) In the event the Company is unable to pay the dividend to any Member directly in their bank accounts through Electronic Clearing Service or any other means, due to non-registration of the Electronic Bank Mandate, the Company shall dispatch the dividend warrant/Banker's cheque/demand draft to such Members, after normalization of the postal services.
- 16) Members are requested to notify immediately any change in their address to the Company at: info@premiercryogenics.com or the Company's RTA M/s. Niche Technologies Pvt. Ltd. at nichetechpl@nichetechpl.com. In respect of Members holding shares in electronic form, instructions regarding change in address be furnished to their DPs.

#### Information relating to TDS on Dividend distribution:

- 17) Pursuant to the Finance Act, 2020, dividend income will be taxable in the hands of the shareholders w.e.f. 1<sup>st</sup> April, 2020 and the Company is required to deduct tax at source ("TDS") from dividend paid to the Members at prescribed rates in the Income Tax Act, 1961 ("IT Act").
- 18) To enable compliance with the TDS requirements, Members are requested to complete and/or update their Residential Status, PAN, Category as per the IT Act with their Depository Participants or in case shares are held in physical form, with the Company by sending email to the Company's email Id: info@premiercryogenics.com or with the Company's RTA at their email Id: nichetechpl@nichetechpl.com.

The information, in brief, relating to TDS on dividend distribution are given below:

a) **For Resident Shareholders**, TDS shall be made u/s194 of the IT Act at 7.5% on the amount of dividend declared and paid by the Company during financial year 2020-21provided PAN is registered by the Shareholder. If PAN is not registered, TDS would be at 20% as per section 206AA of the IT Act.

However, no tax shall be deducted on the dividend payable to a resident individual if the total dividend to be received by them during financial year 2020-21 does not exceed Rs.5,000/-.

Where the shareholder provides Form 15G (applicable to any person other than a Company or a Firm)/ Form 15H (applicable to an individual above the age of 60 years), provided that the eligibility conditions are being met, no TDS shall be deducted.

- b) For Non-resident Shareholders, taxes are required to be withheld as per section 195 of the IT Act at the rates in force. As per the relevant provisions of the IT Act, the withholding tax rate shall be @20% (plus applicable surcharge and cess) on the amount of Dividend payable to them. However, as per section 90 of the IT Act, the Non-resident shareholder has the option to be governed by the provisions of the Double Tax Avoidance Agreement (DTAA) between India and the country of tax residence of the shareholder. For this purpose, i.e., to avail the Tax Treaty benefits, the non-resident shareholder will have to provide the following:
  - Self-attested copy of the Tax Residency Certificate (TRC) obtained from the tax authorities of the country of which the shareholder is resident.
  - Self declaration in Form 10F if all the details required in this form are not mentioned in the TRC.
  - Self attested copy of the Permanent Account Number (PAN Card) allotted by the Indian Income Tax authorities.

- Self declaration, certifying the following points:
- i.Member is and will continue to remain a tax resident of the country of its residence during the financial year 2020-21;ii.Member is eligible to claim the beneficial DTAA rate for the purposes of tax withholding on dividend declared by the Company.
- iii.Member has no reason to believe that its claim for the benefits of the DTAA is impaired in any manner;
- iv.Member is the ultimate beneficial owner of its shareholding in the Company and Dividend receivable from the Company; and
- v.Member does not have a taxable presence or a permanent establishment in India during the financial year 2020-21.

Please note that the Company is not obligated to apply the beneficial DTAA rates at the time of tax deduction / withholding on dividend amounts. Application of beneficial DTAA rate shall depend upon the completeness and satisfactory review by the Company of the documents submitted by Non-Resident shareholder.

Accordingly, in order to enable the Company to determine and deduct the appropriate TDS/withholding tax rate applicable, shareholders are requested to provide these details and documents as mentioned above on or before 18<sup>th</sup> September, 2020 with the Company at info@premiercryogenics.com or with the Company's RTA at nichetechpl@nichetechpl.com. No communication on the tax determination/ deduction shall be entertained thereafter. In case the Company deducts tax at a higher rate in the absence of receipt of the aforementioned details/ documents, the concerned shareholder would still have the option to file the return of income and claim appropriate refund, if eligible.

The Company shall arrange to email the soft copy of TDS certificate to the Shareholders at their e-mail Id in due course, post payment of the said dividend.

Members may please note that the changes in the IncomeTax Act,1961 as well as the relevant procedure to be adopted by the Members are uploaded in the Company's website: www.premiercryogenics.com. For details on TDS on dividend distribution, please refer to the provisions of the Income Tax Act, 1961.

#### **Others:**

- 19) In terms of Regulation 40 of the SEBI Listing Regulations, as amended, securities of listed companies can only be transferred in dematerialized form w.e.f. 1<sup>st</sup> April, 2019. In view of the above, Members are advised to dematerialize shares held by them in physical form.
- 20) As per SEBI Circular No. MRD/DOP/CIR-05/2007 dated 27/04/2007, PAN has been made the sole identification number for security transactions. Accordingly, Members holding shares in physical form are informed to furnish copy of PAN card to the Company or to the Company's RTA M/s. Niche Technologies Pvt. Ltd. Members holding shares in demat form are requested to submit the PAN to their Depository Participants.
- 21) Appointment/Reappointment of Directors: At the ensuing Annual General Meeting, Dr. Pranabananda Bharali, Director (DIN:00627151) shall retire by rotation and is eligible for reappointment. The information in respect of the said Director is as below:

Dr. Pranabananda Bharali aged 84 years, has been one of the foremost Directors of the Company since 6<sup>th</sup> Oct.,1995. Dr. Bharali is a B. Tech., IIT, Kharagpur, M. Tech. IISc and PhD. from London University. An Engineer by profession, Dr. Bharali worked for 27 years in Oil India Ltd. in various senior positions retiring in 1990 as Director (Operations) after working in that position for 6 years. Apart from his directorship in the Company, Dr. Bharali has been associated with several esteemed Institutions in the fields of Engineering and technology. With his rich experience and maturity, Dr. Bharali has been contributing towards the growth and development of the Company over the years. Dr. Bharali does not hold any shares in the Company. Presently he is the Chairman of the Company and does not hold Directorship in any other Company.

The relevant details, pursuant to Regulations 26(4) and 36(3) of the Listing Regulations and Secretarial Standards on General Meetings issued by the Institute of Company Secretaries of India, in respect of a Director seeking re-appointment at this AGM and whose appointment is proposed to be continued pursuant to Regulation 17(1A) of the said Regulations are given in Annexure-A to this notice.

- 22) All documents referred to in the Notice are available for inspection electronically without any fee by the members of the Company and a request may be made by e-mail to info@premiercryogenics.com.
- 23) Members can make nomination in respect of their shareholding in the Company pursuant to Section 72 of the Companies Act, 2013 and the rules made thereunder. The prescribed Nomination Form SH 13 is attached to the Annual report.

#### EXPLANATORY STATEMENT PURSUANT TO SECTION 102 OF THE COMPANIES ACT, 2013

#### Item No. 4

Mr. Abhijit Barooah (DIN: 00287145) is a Promoter and Managing Director of the Company. He was re-appointed in the current term as Managing Director for a period of five consecutive years from 6th Oct., 2015. The Agreement for appointment was executed on 6th Oct., 2015 and the term of his office expires on 5th Oct, 2020. Mr. Barooah is a B.Tech (Chem Engg.), IIT Delhi and M.S. (Chem Engg.), USA and has over 35 years experience in the Industrial Gas industry including as the Managing Director of the Company and Assam Air Products Pvt. Ltd., and as Director in several other Companies. He possesses the requisite experience and expertise and fulfills the criteria laid down in section 196(3) of the Companies Act, 2013. It has therefore, been considered desirable in the interest of the Company to continue his appointment as Managing Director of the Company. In view of the above, and as per the recommendation of the Nomination and remuneration Committee and of the Board of Directors of the Company, it is proposed to offer Mr. Barooah re-appointment for a further period of five consecutive years from 6th Oct., 2020 to 5<sup>th</sup> Oct., 2025 on the terms and conditions set out in the draft agreement.

The principal terms and conditions including the remuneration as contained in the draft Agreement between the Company and Mr. Abhijit Barooah are as follows:

- a) Salary : Rs. 2,00,000.00 per month in the scale of 2,00,000.00 20,000.00 2,80,000.00.
- b) Commission : At the rate of 1% of the net profit for each financial year or part thereof of the Company computed in the manner laid down in Section 197 of the Companies Act, 2013.

c) Perquisites :

- i)House Rent Allowance at the rate of 40% of salary per month or rent free furnished accommodation subject to a ceiling of 40% of the salary with service of personnel for maintenance and protection of property of the accommodation.
- ii)The expenditure incurred on gas, electricity, water and furnishing shall be paid by the Company and shall be valued as per Income Tax Rules, 1962 and shall be subject to a ceiling of 10% of salary.
- iii)Reimbursement of medical and hospitalization expenses incurred for self and family, subject to a ceiling of one month's salary in a year or three months salary over a period of three years.
- iv) Leave Travel Concession for self and family once in a year in accordance with the Rules of the Company.
- iv) Club Fees subject to a maximum of two clubs. This will not include Admission and Life Membership fees.
- v) Personnel Accident Insurance premium which shall not exceed Rs.15,000/- per annum.
- vi) Reimbursement of expense towards education of dependent children in accordance with Company Policy.
- vii) Reimbursement of expenses properly incurred in accordance with the Rules/Policies of the Company.
- ix) Contribution to Provident Fund and Superannuation Fund or Annuity Fund to the extent these are either singly or put together not taxable under Income Tax Act, 1961.
- x) Gratuity payable at a rate not exceeding half a month's salary for each completed year of service.
- xi) Encashment of unutilized leave as per Company policy.

Provided, however, that the overall remuneration payable to the Managing Director shall not exceed the maximum prescribed under the Companies Act, 2013.

d) Minimum Remuneration:

In the event of absence or inadequacy of profits in any financial year during the aforesaid period, the Managing Director will be entitled to the above Salary and Perquisites as minimum remuneration.

e) Provision of Car:

The Company will provide Car with driver to the Managing Director for use in the Company's business. However, use of car for private purpose shall be borne by him.

f) The terms and conditions of the appointment may be varied or enhanced from time to time by the Board as it may at its discretion deem fit within the maximum amount payable to Managing Director in accordance with Schedule V to the Companies Act, 2013 or any amendments hereafter in this regard.

This may be treated as an abstract of the draft Agreement between the Company and Mr. Abhijit Barooah, pursuant to Section 190 of the Companies Act, 2013.

In compliance with the provisions of Companies Act, 2013, the above resolution in item No. 4 is placed before the Members for approval. The draft Agreement between the Company and Mr. Barooah and any other documents mentioned above is available for inspection electronically without any fee by the Members of the Company and a request may be made by e-mail to info@premiercryogenics.com.

Mr. Abhijit Barooah holds 15,86,600 Equity shares being 32.22% in the share capital of the Company. He is also the promoter and honorary Managing Director of Assam Air Products Pvt. Ltd. and holds 30,72,020 Equity shares being 60.27% in the share capital in that other Company. Besides the above, Mr. Barooah is also a non-Executive Director in several other Companies, viz., Assam Industrial Development Corporation Ltd., PCL Power Pvt. Ltd., Superior Gas Products Pvt. Ltd., Derby Commodities Pvt. Ltd., Classic Technotrade Pvt. Ltd. and Bamboo Technology Park Ltd. He is Chairman of the Confederation of Indian Industry (N. E. Council) and former President of the Federation of Industries and Commerce of North Eastern Region. All the information and facts considered pertinent for the aforesaid item of business have been stated as above.

None of the directors, key managerial personnel or their relatives, except Mr. Abhijit Barooah, and Mrs. Anamika Chowdhary are concerned or interested in the proposed resolutions.

The Board recommends the resolutions set forth in Item No. 4 for approval of the members.

#### Item No. 5

Dr. Pranabananda Bharali (DIN:00627151) is a Non-executive Director and Chairman of the Company and is one of the foremost directors of the Company since 6<sup>th</sup> October, 1995. His current term in the office of Director, which is liable to retire by rotation, is upto the conclusion of this Annual General Meeting (AGM) and being eligible, Dr. Bharali has offered himself for re-appointment.

As per the provisions of Regulation 17(1A) of the Securities and Exchange Board of India (Listing Obligations and Disclosure Requirements) Regulations, 2015, as amended, continuance of any Non-Executive Director who has attained the age of 75 years is to be approved by the shareholders by way of a Special Resolution. Though Dr. Bharali can hold office, if re-appointed, he has already crossed 75 years of age. Hence this special resolution is placed before the members for approval.

Dr. Pranabananda Bharali has vast technical and managerial experience being a B. Tech. from IIT, Kharagpur, M. Tech. IISc and PhD. from London University. An Engineer by profession, Dr. Bharali has experience of working for 27 years in Oil India Ltd. in various senior positions retiring in 1990 as Director (Operations) after working in that position for 6 years. Apart from his directorship in the Company, Dr. Bharali has been associated with several esteemed Institutions in the fields of Engineering and technology. With his wide experience, Dr. Bharali has been effectively performing his duties and providing valuable guidance to the Company.

The Board is of the opinion that Dr. Bharali's rich and diverse experience is a valuable asset to the Company which adds value and enriches the Board discussions and its decision making process. Dr. P. Bharali is a person of integrity and possesses requisite qualification, experience and expertise and his continuation as a Non-Executive director will be highly beneficial to the Company. Dr. Bharali is not related to any of the Directors and Key Managerial Personnel of the Company and does not hold any shares in the Company nor is he a director in any other Company. All the information and facts considered pertinent for the aforesaid item of business have been stated as above. Details regarding Dr. Pranabananda Bharali are given in Annexure 'A' attached to the Notice. In view of his experience and expertise, continuance of his appointment as a Non-executive Director is recommended.

None of the directors, key managerial personnel or their relatives, except Dr. Pranabananda Bharali is concerned or interested in the proposed resolution.

The Board recommends the resolution set forth in Item No. 5 for approval of the members.

# ANNEXURE 'A' TO NOTICE

Details of Directors seeking appointment/reappointment at the Annual General Meeting to be held on 28 <sup>th</sup> Sept.,2020:

Name of the Director	Dr. Pranabananda Bharali	Mr. Abhijit Barooah	
DIN	00627151	00287145	
Father's Name	Late Ramananda Bharali	Late Bipul Ch. Barooah	
Date of Birth / Age	01/09/1935 / 84 years	08/07/1962 / 58 years	
Nationality	Indian	Indian	
Date of first Appointment on the Board	06/10/1995	06/01/1994	
Relationship between Directors inter-se	None	Brother of Mrs. Anamika Chowdhary, Director	
Educational Qualification	B. Tech., IIT Kharagpur, M. Tech. IISc and PhD. London University	B.Tech. (Chem Engg.), IIT, Delhi and M.S. (Chem Engg.), Rochester University,USA	
Experience & expertise	Vast experience in the Oil & Gas industry with Technical and Managerial expertise.	Vast experience in the Oil & Gas and construction industry in the oil sector with Technical and Managerial expertise.	
Directorships held in other Companies as on 31 <sup>st</sup> July, 2020	None	Assam Air Products Pvt. Ltd. Superior Gas Products(P)Ltd. PCL Power Pvt. Ltd. Assam Industrial DevelopmentCorporationLtd. Derby Commodities Pvt. Ltd. Classic Technotrade Pvt. Ltd. Bamboo Technology ParkLtd	
Chairman/Member of the Board/ Committee of the Board as on 31 <sup>st</sup> July, 2020	Chairman of the Board of Directors.	Member of the Board of Directors and Stakeholders Relationship Committee and Corporate Social Responsibility Committee of the Board.	
Chairman/Member of Committee of other Companies as on 31 <sup>st</sup> July, 2020	None	None	
Number of Board Meetings attended during the years 2017-18, 2018-19 and 2019-20	2017-18 : 5 (five) 2018-19 : 4 (four) 2019-20 : 2 (two)	2017-18 : 5 (five) 2018-19 : 5 (five) 2019-20 : 4 (four)	
Sitting fees/ commission, etc.	Entitled to sitting fee and conveyance at a fixed rate within the limits approved by the members as applicable to Non- executive Directors.	Entitled to Remuneration fixed within the permissible limits prescribed under Schedule V to the Companies Act, 2013 and fixed under an agreement between the Company and Mr. Barooah.	
Shareholding in the Company	Nil	15,86,600 equity shares of Rs.10/- each	

### **BOARDS' REPORT**

#### DEAR MEMBERS,

We have the pleasure in presenting the Twenty-sixth Annual Report and the Audited Financial Statement of the Company for the year ended 31<sup>st</sup> March, 2020.

#### FINANCIAL HIGHLIGHTS

The financial results for 2019-2020 are summarized below:	For th	ndalone ne year ended arch 31 <u>2019</u>	For the Marc <u>2020</u>	solidated year ended th 31 <u>2019</u>
Total revenue	4661	( All figures in 4359	<b>4661</b>	4359
Profit before finance cost, depreciation & amortization	1280	1485	1279	1482
Finance cost	318	328	318	328
Depreciation & amortization	545	544	545	544
Profit before taxes	416	613	416	611
Tax expenses	131	150	131	150
Profit for the period	285	463	285	461

Note: The Company's subsidiary being not in active operation, there was no difference between the consolidated and standalone total revenue during the year.

#### **OPERATIONAL PERFORMANCE**

The year 2019-20 was a challenging one for the Company as for several weeks economic activities were much lower than previous year in view of CAA agitations and Covid-19 pandemic. Total production from Oxygen/Nitrogen plants at Saukuchi and Samaguri were 152.45 lakh Standard Cubic Metre (SCUM), which was about the same compared to previous year's production of 153.08 lakh SCUM. Sale of Nitrogen aggregating 65.77 lakh SCUM, mainly to the oil sector, was about the same compared to 65.28 lakh SCUM of previous year. Medical Oxygen gas sale of 22.10 lakh SCUM grew by 3% compared to the previous year due to better demand from the health care sector but Industrial Oxygen gas sale of 11.23 lakh SCUM dropped by 6% mainly because of lower industrial activities in the N.E. region. Sale of Liquid Qxygen during the year was 25.59 lakh SCUM which was higher by 15% compared to previous year. Dissolved Acetylene sale of 1.54 lakh SCUM dropped by 17% while Nitrous Oxide sale of 1.06 lakh SCUM fell by 2% over the previous year. Sale of Carbon Dioxide of 5.14 lakh kg dropped by 4% compared to 5.38 lakh kg of the previous year. The fall in production/sale was mainly due to decline in demand during the later part of the year. Besides its gas manufacturing activities, the Company also continued to carry out its construction business in the oil and gas sector which largely contributed towards the overall growth in the Company's operational performance.

#### FINANCIAL PERFORMANCE

During the year under review, the Company's revenue from operations was ₹4547 lakh which grew by about 11% compared to ₹4101 lakh of the previous year. The turnover improved mainly due to better price realization and growing demand for Nitrogen and Medical gas inspite of drop in sale of Industrial gases. Higher contribution from the construction business also improved the Company's revenue during the year. But profit before tax of ₹416 lakh dropped by 32% mainly due to drastic reduction in subsidies from Government compared to the previous year. The Company is hopeful that with growth in general economy and better industrial climate, it will be able to improve its financial performance in the coming years.

The Company has been maintaining an excellent track record with banks and FIs. The Company is availing term loan and working capital facilities from SBI. From the end of the financial year till the date of this report, the Company has been timely servicing the aforesaid term loan and working capital facilities, as before. During the year under review, the Company was rated 'BBB+" by the rating agency CARE for the Company's borrowings.

The financial statements for the year ended March 31, 2019 has been prepared in accordance with the Indian Accounting Standard (Ind AS) notified under Section 133 of the Companies Act, 2013 read with the Companies (Accounts) Rules, 2014. The estimates and judgments relating to the Financial Statements are made on a prudent basis, so as to reflect in a true and fair manner, the form and substance of transactions and reasonably present the Company's state of affairs, profits and cash flows for the year. The Notes to the financial statements adequately cover the standalone and consolidated Audited Statements which are made an integral part of this report.

There are no material changes and commitments affecting the financial position of the Company from the end of the financial year to the date of this report.

#### STATE OF AFFAIRS OF THE COMPANY

During the year under report, the Company was engaged in the business of manufacture, trading, services and construction of facilities of industrial gases, medical gases and natural gas. During the year, supplies were satisfactorily made to the clients, mostly from the core sector oil & gas, hospitals, food and beverage industries and in the infrastructure sector, among others mainly within the N E Region and nearby states. The primary products of the Company Oxygen and Nitrogen contributed about 37.33% and 25.07% respectively of the total turnover while contributions from Dissolved Acetylene was around 8.16% and from the other items like Nitrous Oxide and Carbon Dioxide in the aggregate were around 9.26%. Revenue from services was about 19.38% of the total turnover including contribution from Construction services of about 16.94%. There has been no change in the nature of business of the Company during the year.

#### **EMERGENCE OF COVID-19 AND ITS IMPACT**

Towards the end of the financial year 2019-20, the World Health Organization (WHO) declared the Novel Coronavirus disease (Covid-19) a global pandemic. Consequently, the Government of India on 24<sup>th</sup> March, 2020 notified the first nationwide lockdown to contain the outbreak of Covid-19. This has impacted the overall economy including the Company's normal business operations. The Company has taken necessary measures to assess and mitigate the impact of the challenges being faced by it. In this direction, having regard to the guidelines issued by the Government, the Company made special efforts to sustain operation of its manufacturing units with minimum manpower, social distancing and other precautionary measures with a view to catering to the demands from its customers from the oil & gas, health care and other core sector industries which were in operation during the ongoing Covid-19 pandemic and thereby minimizing disruption of service to its customers. The Company focused on the well-being of its employees, controlling its costs, maintaining liquidity and monitoring its supply chain to ensure that the effect on its overall operations are minimized. It had also participated in the health care including preventive health care activities under its corporate social responsibility (CSR) programmes.

From the end of the financial year till the date of this report, several extensions to the lockdown were announced by the Central and State Governments. The impact of the pandemic on the overall economic environment being uncertain, it is difficult to assess the future impact on the Company's business operations, which may affect the Company's current estimates and assumptions. As the situation is unprecedented, while the lockdown is gradually being lifted with relaxations, the Company is closely monitoring the evolving situation and carrying out its business operations with renewed measures and abundant care and caution in line with the guidelines issued by the Government from time to time. The Company is putting efforts in strengthening its value chain including its engineering capabilities, market leadership and financial strength to maintain its competitive advantage to tide over the present crisis and does not anticipate any challenges in its ability to continue as a going concern and meeting its financial commitments.

#### **FUTURE PLANS & PROSPECTS**

Looking at the present industrial scenario and gradual improvement in the overall economic environment subdued by the ongoing Covid-19 pandemic, the Company has taken affirmative steps towards its future scope for growth in the gas business. It is putting special efforts towards improving its scale of operations, capacity building and in identifying potential markets for gases across the N.E. Region and beyond. With revival of the industrial climate, it projects a good growth in demand for industrial, medical and other specialty gases in the future. Possible growth is anticipated in the activities of the core sector oil industries and resumption of projects in the infrastructure, railways, power and health care sectors in the N.E. region. To meet the future growth in demand, the company has already operationalised its new technology Oxygen/Nitrogen unit at Samaguri in the Nagaon district of Assam besides operating its existing manufacturing units at Guwahati, Assam. With its bigger manufacturing facilities, the Company had positioned itself and is ready to cater to the future growth in market demand. The Company also foresees growth in its Construction business in gas sector and has been successfully executing several pipeline and infrastructure projects of the oil & gas industries. With these relentless efforts, the Company is hopeful of increasing its scale of operations and improve its level of performance in the coming years. However, the impact of the pandemic on the overall economic environment being long and uncertain, the Company has kept itself open to reassess the future impact on the Company's business operations with the evolving situation, which may affect the Company's current estimates and assumptions. The Company is hopeful that with improvement in the general economy and increase in industrial activities, it will be able to increase its scale of operations and attain sustainable growth in the coming years.

#### DIVIDEND

The Board of Directors are pleased to recommend a dividend of 12% per share, ie.,  $\gtrless$  1.20 per share on the 49,23,900 fully paid up Equity Shares of  $\gtrless$  10 each for the financial year 2019-2020.

#### TRANSFER TO INVESTOR EDUCATION & PROTECTION FUND

During the year under report, the Company transferred the amount of dividend lying unpaid or unclaimed for a period of seven years to the Investor Education & Protection Fund (IEPF). Further, pursuant to the provisions of Section 124(6) of the Companies Act, 2013, all shares in respect of which unpaid or unclaimed dividend has been transferred as aforesaid has also been transferred by the Company in the name of IEPF Authority except the shares of those investors who have communicated with the company before such transfer.

#### TRANSFER TO RESERVES

The Company proposes to transfer  $\overline{100.00}$  lakh to the General Reserve out of amount available for appropriation and  $\overline{100.11}$  lakh is proposed to be retained in the Statement of Profit and Loss.

#### PARTICULARS OF LOANS, GUARANTEES AND INVESTMENTS

The Company has not given any loan, guarantee or provided any security in connection with a loan to any person or other body corporate (including its subsidiary company) during the year. Current investments of surplus funds were made in quoted Mutual Funds. Advances/security deposits given to suppliers, Govt. depts., etc. were in the ordinary course of business. Details of loans, guarantees and investments covered under the provisions of Section 186 of the Act are given in the notes to Financial Statements forming part of this Annual Report.

During the year, the Company is servicing its 3 term loans from SBI. The Company is also availing working capital (cash credit) facilities of a limit of ₹600 lakh and a Non-fund based (bank guarantee) limit of ₹250 lakh from SBI. From the end of the financial year to the date of this report, the Company has been timely servicing the aforesaid term loan and working capital facilities sanctioned by SBI.

#### **ISSUE OF SHARES**

During the year, the Company did not make any issue of shares. As on  $31^{\text{st}}$  March, 2020, the issued, subscribed and paid-up share capital of the Company was ₹492 lakh comprising 49,23,900 equity shares of ₹10/- each. The shares continued to be listed on the Calcutta Stock Exchange. Listing fees have been paid to the Stock Exchange for the year 2019-20. During the year, the Company complied with all the applicable regulatory requirements and had also resubmitted to the exchange some of the compliance documents which were not received by them earlier. The exchange had since revoked the earlier suspension on 30/09/2019. The Company has made arrangements with NSDL and CDSL to provide the facility to shareholders for dematerialization of their shares in the Company.

#### DEPOSITS

The Company has not accepted deposits in terms of Section 73 of the Companies Act, 2013 read with Companies (Acceptance of Deposits) Rules, 2014

#### HOLDING, SUBSIDIARY & ASSOCIATE COMPANIES

The Company does not have any holding, associate or joint venture company other than a subsidiary company, viz., PCL Power Pvt. Ltd. which is yet to commence its operational activities. The Company is not a material subsidiary as per the threshold laid down under the Listing Regulations. The Company has a policy for determining material subsidiary and the same is available in the Company's website: www.premiercryogenics.com.

#### PERFORMANCE OF SUBSIDIARY COMPANY

PCL Power Private Limited was incorporated as a subsidiary company primarily with the objective of venturing into the business of generating power by procuring Natural gas from the OIL sector companies and utilize the same for captive or group captive consumption. Surveys were carried out and the Company has been exploring the possibilities of procuring Natural gas to generate the requisite power. Bids were submitted to the Oil & Gas sector Companies but the Company could not succeed so far. Efforts are being continued to materialize the procurement and the Company is hopeful of being successful in its bids and commence operations.

There were no loans/advances/investments made in the subsidiary or outstanding during the year. In accordance with the provisions of the first proviso to Section 129(3) read with Rule 5 of the Companies (Accounts) Rules, 2014, a statement containing salient features of the financial statement of the Subsidiary Company in prescribed Form AOC-1 is given in Annexure – I to this report.

#### **RELATED PARTY TRANSACTIONS**

During the year, the Company continued with its contract dated 01/04/2017 with a related party for sale of industrial gases, which was valid upto 31/03/2020. To continue with the transactions from 01/04/2020, the Company entered into a renewed contract in accordance with the provisions of Section 188 of the Companies Act, 2013, Rules made thereunder and the SEBI (Listing Obligations and Disclosure Requirements) Regulations, 2015 and the said contract was entered by the Company after obtaining prior approval of the members in its Extraordinary General meeting held on 23/03/2020 preceded by approval of the Audit Committee and of the Board.

The Company had already adopted a policy on related party transactions pursuant to the provisions of the Companies Act, 2013 and the SEBI Listing Regulations and the same has been disclosed in the Corporate policies report under the Corporate Governance report section to this Annual report and also disclosed in the Company's website: www.premiercryogenics.com. Further, pursuant to Section 134(3)(h) of the Companies Act, 2013 and Rule 8(2) of the Companies (Accounts) Rules, 2014, particulars of the contract in prescribed Form AOC-2 is given in Annexure – II to this report.

#### SIGNIFICANT AND MATERIAL ORDERS PASSED BY THE REGULATORS

During the year under review, no significant and material orders were passed by the regulators or courts or tribunals impacting the going concern status and company's operations.

#### INTERNAL FINANCIAL CONTROLS

The internal financial controls of the Company with reference to the financial statements are adequate, commensurate with the size and nature of business of the Company.

#### **REPORTING OF FRAUDS**

During the year under review, there was no instance of fraud which required the Statutory Auditor to report to the Audit Committee and/or the Board under Section 143(12) of the Companies Act, 2013 and Rules made thereunder.

#### VIGIL MECHANISM/WHISTLE BLOWER POLICY

The Company has a Whistle Blower Policy to report genuine concerns or grievances and to provide adequate safeguards against victimization of persons using such mechanism. The salient features of the Whistle Blower policy are disclosed in the Corporate Policies & Report section under the Corporate Governance Report section of this Annual Report and the policy is available in the Company's website: www.premiercryogenics.com.

#### **RISK MANAGEMENT**

The Company has formulated a Risk Management Policy based on its assessment of business risks generally and those specific to the industry. The policy has been formulated keeping in view the size of the Company and nature of its business and in line with the requirements of the Companies Act, 2013 and the Listing Regulations. The policy takes into consideration potential risks including operational risks, price fluctuation risks, regulatory risks, strategic risks, financial risks, human resource risks, etc., and enables the Company to address the same through mitigating actions in a systematic manner and on a continual basis. The salient features of the policy are disclosed in the Corporate Policies & Report section under the Corporate Governance Report in this Annual Report and the policy is available in the Company's website: www.premiercryogenics.com.

#### DIRECTORS

The Board of Directors of the Company consists of nine directors including three independent directors, one executive director and a nominee director. The executive director and one of the non-executive directors are the promoters of the Company. The Composition of the Board is as per the provisions of the Companies Act, 2013 and the Listing Regulations and the same is disclosed in the Corporate Governance report section to this Annual report.

During the year under report, there was no change in the Board of Directors of the Company except that one Nonexecutive Director, Mr. Harendra Nath Das, (IAS Retd.) (DIN:03335231) tendered his resignation w.e.f. 12/08/2019 and Mr. George Chacko (DIN:08696541) was appointed in the casual vacancy w.e.f. 13/02/2020.

Dr. Pranabananda Bharali, Directors (DIN:00627151) will retire by rotation at the forthcoming Annual General Meeting (AGM) and is eligible for reappointment as per the provisions of the Act. Dr. Bharali has given his consent to act as Director if reappointed. The current tenure of Mr. Abhijit Barooah (DIN:00287145) as Managing Director of the Company is upto 06/10/2020 and is proposed to be reappointed in the ensuing AGM.

Details of the directors seeking appointment/ reappointment are set out in the notice convening the AGM pursuant to Regulations 26(4) and 36(3) of the SEBI (Listing Obligations and Disclosure Requirements) Regulations, 2015, as amended, and pursuant to the Secretarial Standards on General Meetings issued by the Institute of Company Secretaries of India and in respect of the Director(s) whose appointment is proposed to be continued pursuant to Regulation 17(1A) of the said Regulations.

The Independent directors of the Company have given their declaration that they meet the criteria of independence as per the provisions of Section 149 of the Companies Act, 2013 and that they have registered in the data base of Independent Directors maintained by the Indian Institute of Corporate Affairs, Government of India for a period of 5 (five) years as per Regulation 6(1) of the Companies (Appointment and Qualification of Directors) Rules, 2014. In the opinion of the Board, the Independent Directors fulfill the conditions specified in the said Act and the Listing Regulations and are independent of the management. Familiarization programmes imparted to the Independent Directors during the year are disclosed in the Corporate Governance Report section to this Annual Report and details of the same are also disclosed in the Company's website: www.premiercryogenics.com.

The Company has adopted a Nomination and Remuneration Policy pursuant to the provisions of Section 178 of the Companies Act, 2013. Disclosure about the same has been given in the Corporate policies report under the Corporate Governance report section to this Annual report and also disclosed in the Company's website: www.premiercryogenics.com.

#### **DETAILS OF BOARD & COMMITTEE MEETINGS**

During the year.	four Board of Directors	meeting were held.	details of which a	are given below:
During the year,	Total Dotald of Director	mooting wore nora	, actually of whiteh t	are grien berom.

Date of the meeting	No. of Directors attended the meeting
30/05/2019	7
13/08/2019	7
09/11/2019	7
13/02/2020	6

Details of Committee meetings held during the year are given below:

Audit Committee		Nomination &		Stakeholders Relationship		Corporate Social	
			muneration Committee Comm		nittee	Responsibili	ty Committee
Date of the meeting	No. of Directors* attended the meeting	Date of the meeting	No. of Directors* attended the meeting	Date of the meeting	No. of Directors attended the meeting	Date of the meeting	No. of Directors attended the meeting
30/05/2019	4	30/05/2019	4	20/06/2019	3	30/05/2019	3
13/08/2019	4	09/11/2019	4	30/09/2019	3	13/08/2019	2
09/11/2019	4	10/02/2020	4	10/01/2020	3	09/11/2019	2
13/02/2020	4	-	-	-	-	10/02/2020	2
-	-	-	-	-	-	28/03/2020	3

\* The Audit Committee meetings were also attended by one Director as an invitee and the Nomination and Remuneration Committee meetings were also attended by two Directors as invitee.

A detail note on the composition of the Board of Directors and its Committees is provided in the Corporate Governance report section of this Annual Report. Further, pursuant to Regulation 34(3) and Schedule V Para C clause (10)(i) of the SEBI (Listing Obligations and Disclosure Requirements) Regulations, 2015, a Certificate of Non-Disqualification of Directors from practicing Company Secretary is provided in the Corporate Governance Report section of this Annual Report.

#### **KEY MANAGERIAL PERSONNEL**

Pursuant to the provisions of Sec 203 of the Companies Act, 2013, the Company's Key Managerial Personnel are Mr. Abhijit Barooah, Managing Director, Mrs. Archana Baruah, Chief Financial Officer and Mr. Anjan Talukdar, Company Secretary.

#### ANNUAL EVALUATION OF BOARD, COMMITTEES & INDIVIDUAL DIRECTORS

During the year, annual evaluation of the performance of the Board, its Committees and individual directors has been made considering the various aspects of the functioning of the Board and its Committees and performance of the specific duties and obligations of the individual directors and the participation and contributions made by them having regard to their qualifications, experience and expertise in the respective fields. The performance evaluation of the Chairman and the Non-independent Directors was carried out by the Independent Directors and Nonexecutive Directors. The evaluation was found to be satisfactory and the Board of Directors expresses their satisfaction over the evaluation process.

#### DIRECTORS' RESPONSIBILITY STATEMENT

Pursuant to the provisions of Section 134 (3) (c) read with Sec.134 (5) of the Companies Act, 2013, we hereby confirm and state that -

- a) in the preparation of the annual accounts, the applicable accounting standards had been followed along with proper explanation relating to material departures;
- b) the directors had selected such accounting policies and applied them consistently and made judgments and estimates that are reasonable and prudent so as to give a true and fair view of the state of affairs of the company at the end of the financial year and of the profit and loss of the Company for that period;
- c) the directors had taken proper and sufficient care for the maintenance of adequate accounting records in accordance with the provisions of this Act for safeguarding the assets of the company and for preventing and detecting fraud and other irregularities;
- d) the directors had prepared the annual accounts on a going concern basis;
- e) the directors had laid down internal financial controls to be followed by the company and that such internal financial controls are adequate and were operating effectively; and
- f) the directors had devised proper systems to ensure compliance with the provisions of all applicable laws and that such systems were adequate and operating effectively.

#### CONSERVATION OF ENERGY, TECHNOLOGY ABSORPTION & FOREIGN EXCHANGE EARNINGS & OUTGO

(A)Conservation of energy -

(i)	the steps taken or impact on conservation of energy	NIL
(ii)	the steps taken by the company for utilizing alternate sources of energy	NIL
(iii)	the capital investment on energy conservation equipments	NIL

(B)Technology absorption -

(i)	the efforts made towards technology absorption	Operation and maintenance of new plant of imported technology is being carried out without any foreign assistance.
(ii)	the benefits derived like product improvement, cost reduction, product development or import substitution	NIL
(iii)	in case of imported technology (imported during the last three years reckoned from the beginning of the financial year) –	
	(a)the details of technology imported	Air separation using turbo machinery.
	(b)the year of import	2017
	(c)whether the technology been fully absorbed	Yes
	(d)if not fully absorbed, areas where absorption has not taken place, and the reasons thereof; and	NA
(iv)	the expenditure incurred on Research and Development.	NIL

(C) Foreign exchange earnings and Outgo –

The Foreign Exchange earned during the year was Nil (P.Y. Nil) and the Foreign Exchange outgo was ₹1,86,76,587/- (P.Y. ₹52,33,558/-) only mainly towards import of components and spare parts during the year.

#### STATUTORY AUDITORS, THEIR REPORTS AND NOTES TO FINANCIAL STATEMENTS

The Auditors of the Company M/s Singhi & Co., Chartered Accountants (Firm Regn. No. 302049E) were appointed for a period of 5 (five) consecutive years at the Annual General Meeting (AGM) held on 23/09/2019 and they will hold office till the conclusion of the sixth AGM to be held thereafter pursuant to the provisions of Section 139 of the Companies Act, 2013 and the Rules made thereunder.

The report of the Statutory Auditors on the standalone and consolidated financial statements for the year 2019-20 alongwith notes to financial statements are enclosed to this report. These financial statements have been prepared in accordance with the Indian Accounting Standards (Ind AS) as notified by the Ministry of Corporate Affairs pursuant to Section 133 of the Companies Act, 2013 read with Rule 3 of the Companies (Indian Accounting Standards) Rules, 2015 and Companies (Indian Accounting Standards) Amendment Rules, 2016. There was no difference between the consolidated and standalone total revenue during the year as the Company's subsidiary was not in operation. The figures related to previous year have been reclassified, wherever necessary. The observations made in the Auditors' Report are self explanatory and are without any qualifications, reservations or adverse remarks.

#### COST AUDIT

As per the provisions of Section 148 of the Companies Act, 2013 read with the Cost Audit Order, Cost Audit is not applicable to the Company.

#### SECRETARIAL AUDITOR AND SECRETARIAL AUDIT

The Company had appointed Mr. Chandan Kr. Dowerah, Company Secretary in Practice (CP No. 785) to undertake the Secretarial Audit of the Company. Pursuant to the provisions of Section 204 of the Companies Act, 2013 read with Regulation 24A of the SEBI (Listing Obligations and Disclosure Requirements) Regulations, 2015, as amended, the Secretarial Audit Report of the Company for the year 2019-20 is given as Annexure – III to this report. The observations made in the Report are self-explanatory and are without any qualifications, reservations or adverse remarks. Any suggestions made by the Secretarial Auditor are duly considered and acted upon by the Company. Further, pursuant to the SEBI Circular No. CIR.CFD/CMD1/27/2019 dated 08/02/2019, the Secretarial Compliance Report of the Company is given in Annexure – IV to this report.

#### SECRETARIAL STANDARDS

During the year under report, the Company had complied with the applicable Secretarial Standards issued by the Institute of Company Secretaries of India (ICSI).

#### EXTRACT OF ANNUAL RETURN

Pursuant to Section 92(3) of the Companies Act, 2013 and Rule 12(1) of the Companies (Management and Administration) Rules, 2014, extract of Annual Return in Form MGT-9 is given in Annexure – V to this report. The same is also available in the Company's website: www.premiercryogenics.com.

#### CORPORATE GOVERNANCE

Pursuant to the provisions relating to Corporate Governance as prescribed under the SEBI (Listing Obligations and Disclosure Requirements) Regulations, 2015, a Management Discussion & Analysis, Corporate Governance Report and Auditor's Certificate on the compliance of conditions of Corporate Governance are made a part of this Annual Report. Further, the Secretarial Audit Report and Report on Non-disqualification of Directors as prescribed under the Listing Regulations have been made a part of this report.

In accordance with the applicable provisions of the Listing Regulations and of the Companies Act, 2013 and rules thereunder, a report on Vigil mechanism/Whistle blower policy, Risk Management, Nomination & Remuneration policy, Policy on Related Party Transactions, Policy for Determining Material Subsidiaries, Documents Preservation & Archival policy and CSR policy established by the Company is made a part of the report. Further, pursuant to Clause 8 and 9 of the SEBI (Prohibition of Insider Trading) Regulations, 2015, a Code of fair disclosure and conduct is also made a part of this report. All the above mentioned policies and codes are disclosed in the corporate policies report section of this Annual report and also in the Company's website: www.premiercryogenics.com

#### CORPORATE SOCIAL RESPONSIBILITY

In terms of the provisions of Section 135 of the Companies Act, 2013 read with the Companies (Corporate Social Responsibility Policy) Rules, 2014, the Company has a Corporate Social Responsibility (CSR) Committee and also adopted a CSR policy.

During the year 2019-20, the Company undertook CSR activities in the areas of promoting education and improving the facility of drinking water, sanitation, etc. for children in the primary and secondary levels, Promoting Health care including preventive health care and in Disaster management including flood relief. A total amount of ₹35.94 lakh was earmarked for the activities which includes ₹16.10 lakh of 2019-20 and cumulative amount of ₹19.84 lakh of the earlier year. The Company carried out the activities primarily in the districts of Kamrup/Kamrup(Metro) and Nagaon in the State of Assam where it has its major business operations and an aggregate amount of ₹29.93 lakh was spent during the year. Out of the unspent amount of ₹6.01 lakh, an amount of ₹0.42 lakh is yet to be spent on a water supply arrangement of New Guwahati Adarsha Sishu Vidyalay, Guwahati in the district of Kamrup(Metro), Assam and the remaining amount of ₹5.59 lakh could not be spent due to lack of identified CSR projects during the year. The Company is exploring new activities and proposes to carry forward the unspent amount of ₹6.01 lakh as per the statutory provisions to be spent together with the budgeted amount of ₹11.70 lakh during the year 2020-21.

A report on the CSR policy is disclosed in the corporate policies report section of this Annual report and also disclosed in the Company's website: www.premiercryogenics.com. Further, pursuant to Section 135 of the Companies Act, 2013, Rule 9 of the Companies (Accounts) Rules, 2014 and Rule 8 of the Companies (CSR Policy) Rules, 2014, a report on the CSR activities during the year 2019-20 and those proposed to be undertaken during the year 2020-21 is given in Annexure–VI.

#### HUMAN RESOURCE

During the year under review, the Company continued its efforts towards building an effective human capital and in improving its human resource policies and practices. Efforts were continued towards overall manpower development in the technical, managerial and administrative fields keeping in line with the growing operational activities of the Company. Special initiatives were taken to identify and allocate suitable personnel at all the organizational levels. These include manpower planning; reallocation at the operational units and induction of new personnel in various functional and managerial departments. Steps were taken for recruitment and selection of skilled manpower giving special focus on their individual skills, talents and experiences aligned to the respective job descriptions. Amongst the regular HR activities, there were trainings and familiarization programmes, performance reviews and implementation of remunerative and incentives schemes including productivity linked bonus, rewards, felicitation of employees, etc. The Company's Nomination and Remuneration Committee oversees the HR practices according to the laid down policies. Relationships with employees were cordial throughout the year.

Pursuant to the provisions of Sec. 22 of the Sexual Harassment of Women at the Workplace (Prevention, Prohibition & Redressal) Act, 2013, the Company had constituted an Internal Complaints Committee. No sexual harassment complaint was reported to have been received by the Company earlier and during the year 2019-20.

#### PARTICULARS OF EMPLOYEES

During the year under review, there was no employee in the category specified under Section 197 of the Companies Act, 2013 read with Rule 5(2) of the Companies (Appointment and Remuneration of Managerial Personnel) Rules, 2014. The information as per Rule 5(1) of the said Rules are given in Annexure – VII of this report.

#### CAUTIONARY STATEMENT

Statements in this Directors' Report and the Management Discussion and Analysis Report describing the Company's objectives, projections, estimates, expectations or predictions may be "forward-looking statements" within the meaning of applicable laws and regulations. Actual results could differ materially from those expressed or implied. Important factors that could make a difference to the Company's operations include economic conditions affecting demand/supply and price conditions in the domestic markets in which the Company operates, changes in Government regulations, tax laws, other statutes and incidental factors.

#### ACKNOWLEDGEMENT

The Directors wish to place on record their deep appreciation of the dedicated services of all the employees of the Company. We also wish to place on record our appreciation for the co-operation, assistance and support received from the Central & State Governments, financial institutions, banks, customers and other associates.

We would also like to express thanks to our shareholders for their confidence and understanding.

For and on behalf of the Board

Date : 31-07-2020 Place : Guwahati Sd/-DR. PRANABANANDA BHARALI CHAIRMAN

# **ANNEXURE - I TO BOARDS' REPORT**

#### Form AOC-1

#### Statement containing salient features of the financial statement of subsidiaries or associate companies or joint ventures

(Pursuant to first proviso to sub-section (3) of section 129 read with rule 5 of Companies (Accounts) Rules, 2014)

Part "A": Subsidiaries

(Information in respect of each subsidiary to be presented with amounts in Rs.)

1.	Sl.No.	1
2.	Name of the subsidiary	PCL Power Private Limited
3.	The date since when subsidiary was acquired	04/04/2018
4.	Reporting period for the subsidiary concerned, if different from the holding company's reporting period.	-
5.	Reporting currency and Exchange rate as on the last date of the relevant Financial year in the case of foreign subsidiaries.	Indian Rupee
6.	Share capital	1,00,000.00
7.	Reserves and surplus	(2,65,080.00)
8.	Total assets	1,04,220.00
9.	Total Equity And Liabilities	1,04,220.00
10.	Investments	Nil
11.	Turnover	Nil
12.	Profit before taxation	(40,585.00)
13.	Provision for taxation	Nil
14.	Profit after taxation	(40,585.00)
15.	Proposed Dividend	Nil
16.	Extent of shareholding (in percentage)	99%

Notes: The following information shall be furnished at the end of the statement:

Names of subsidiaries which are yet to commence operations : PCL Power Private Limited 1. Nil 2.

Names of subsidiaries which have been liquidated or sold during the year. :

Sd/-ABHIJIT BAROOAH Managing Director

Sd/-ARCHANA BARUAH **Chief Financial Officer** 

Guwahati, 31<sup>st</sup> July, 2020

Sd/-ANAMIKA CHOWDHARY Director

Sd/-ANJAN TALUKDAR Company Secretary

#### **Part B Associates and Joint Ventures**

#### Statement pursuant to Section 129(3) of the Companies Act, 2013 related to Associate **Companies and Joint Ventures**

Name	of Associates or Joint Ventures	NIL
1.	Latest audited Balance Sheet Date	NA
2.	Date on which the Associate or Joint Venture was associated or acquired	NA
3.	Shares of Associate or Joint Ventures held by the company on the year end	NA
	No.	NA
	Amount of Investment in Associates or Joint Venture	NA
	Extent of Holding (in percentage)	NA
4.	Description of how there is significant influence	NA
5.	Reason why the associate/joint venture is not consolidated	NA
6.	Networth attributable to shareholding as per latest audited Balance Sheet	NA
7.	Profit or Loss for the year	NA
	i. Considered in Consolidation	NA
	ii. Not Considered in Consolidation	NA

Names of associates or joint ventures which are yet to commence operations. NIL 1.

2. Names of associates or joint ventures which have been liquidated or sold during the year. NA

Note: This Form is to be certified in the same manner in which the Balance Sheet is to be certified".

Sd/-ABHIJIT BAROOAH Managing Director

Chief Financial Officer

Guwahati, 31<sup>st</sup> July, 2020

Sd/-ANJAN TALUKDAR **Company Secretary** 

ANAMIKA CHOWDHARY Director

Sd/-

Sd/-

#### ANNEXURE - II TO BOARDS' REPORT

#### Form No. AOC-2

(Pursuant to clause (h) of sub-section (3) of section 134 of the Act and Rule 8(2) of the Companies (Accounts) Rules, 2014)

#### Form for disclosure of particulars of contracts/arrangements entered into by the company with related parties referred to in sub-section (1) of section 188 of the Companies Act, 2013 including certain arms length transactions under third proviso thereto

1. Details of contracts or arrangements or transactions not at arm's length basis

(a) Name(s) of related party & nature of relationship: Assam Air Products Pvt. Ltd., Common Directors

(b)Nature of contracts/arrangements/transactions : Contact for sale of goods.

(c)Duration of the contracts/arrangements/transactions : From 01/04/2020 to 31/03/2023

(d)Salient terms of the contracts or arrangements or transactions including the value, if any

Sale of industrial gases viz., Liquid Nitrogen, Oxygen, Dissolved Acetylene, Nitrous Oxide, Carbon Dioxide, etc., to M/s. Assam Air Products Pvt. Ltd. subject to maximum total amount as follows :

Period

Maximum total amount

01/04/2020 - 31/03/2021	₹ 23.00 Cr
01/04/2021 - 31/03/2022	₹ 26.00 Cr
01/04/2022 - 31/03/2023	₹ 30.00 Cr

(e) Justification for entering into such contracts or arrangements or transactions :

- i.PCL is the largest manufacturer of industrial gases in the N.E. Region and its new Oxygen/ Nitrogen plant has increased the total installed capacity of the Company to more than double of its existing production capacity. Thus, with its large production facilities, PCL can cater to the entire needs for industrial gases of the contractee company (AAP). Further, AAP has a large inventory of cylinders and cryogenic transport tankers for bulk lifting of products which are very much beneficial for PCL's plant capacity utilisation and saving additional investment in cylinders and cryogenic tankers.
- ii. The contractee company AAP is the largest dealer of industrial gases in the N.E. India and in addition to the market demand, it will also have its own continuous good growing demand for the requirement of industrial gases for its new Compressing units, which will help PCL's plant capacity utilization and sales volume to a great extent.
- iii. The contract is of necessity for marketing the products and utilizing the Company's installed production capacity and thereby to maintain the scale of operation and remain viable.
- (f) Date(s) of approval of the Board : Board approval dated 13/02/2020 preceded by approval of the Audit Committee of the Company pursuant to the Company's policy on related party transactions as per the provisions of the Companies Act, 2013, Rules made thereunder and the SEBI (Listing Obligations and Disclosure Requirements) Regulations, 2015.
- (g) Amount paid as advances, if any : Nil
- (h) Date on which the special resolution was passed in general meeting as required under first proviso to section 188 : The special resolution was passed by the shareholders at the Extraordinary General Meeting of the Company held on 23/03/2020.

Note: During the year 2017-18, the Company entered into the renewed contract dated 01/04/2017 for a period of three years in line with the earlier contract dated 01/04/2014 subject to the annual maximum total amount, and after obtaining the prior approvals mentioned above. The Contract was entered in accordance with the Company's policy on related party transactions as per the provisions of the Companies Act, 2013, Rules made thereunder and the SEBI Listing Regulations and the same has been disclosed in the Annual report and in the Company's website: www.premiercryogenics.com.

2. Details of material contracts or arrangements or transactions at arm's length basis

(a)Name(s) of the related party and nature of relationship : Nil

(b)Nature of contracts/arrangements/transactions : Nil

(c)Duration of the contracts/arrangements/transactions : Nil

(d)Salient terms of the contracts or arrangements or transactions including the value, if any : Nil

(e)Date(s) of approval of the Board : Nil

(f)Amount paid as advances, if any : Nil

# ANNEXURE - III TO BOARDS' REPORT

#### Form No. MR-3

#### SECRETARIAL AUDIT REPORT

FOR THE FINANCIAL YEAR ENDED 31<sup>st</sup> March, 2020 [Pursuant to section 204(1) of the Companies Act, 2013 and rule No.9 of the Companies (Appointment and Remuneration of Managerial Personnel) Rules, 2014]

To,

The Members, Premier Cryogenics Limited Maniram Dewan Road Chandmari, Guwahati-781003.

I/We have conducted the secretarial audit of the compliance of applicable statutory provisions and the adherence to good corporate practices by Premier Cryogenics Limited (name of the company) (hereinafter called "the company"). Secretarial Audit was conducted in a manner that provided me/us a reasonable basis for evaluating the corporate conducts/statutory compliances and expressing my opinion thereon.

Based on my/our verification of the Premier Cryogenics Limited (name of the company's) books, papers, minute books, forms and returns filed and other records maintained by the company and also the information provided by the Company, its officers, agents and authorized representatives during the conduct of secretarial audit, I/We hereby report that in my/our opinion, the company has, during the audit period covering the financial year ended on 31<sup>st</sup> March, 2020 complied with the statutory provisions listed hereunder and also that the Company has proper Board-processes and compliance-mechanism in place to the extent, in the manner and subject to the reporting made hereinafter:

I/we have examined the books, papers, minute books, forms and returns filed and other records maintained by Premier Cryogenics Limited ("the Company") for the financial year ended on 31<sup>st</sup> March, 2020 according to the provisions of:

- (i) The Companies Act, 2013 (the Act) and the rules made there under;
- (ii) The Securities Contracts (Regulation) Act, 1956 ('SCRA') and the rules made thereunder;
- (iii) The Depositories Act, 1996 and the Regulations and Bye-laws framed there under;
- (iv) Foreign Exchange Management Act, 1999 and the rules and regulations made there under to the extent of Foreign Direct Investment, Overseas Direct Investment and External Commercial Borrowings; [There were no Foreign Direct Investment, Overseas Direct Investment and External Commercial Borrowings.]
- (v) The following Regulations and Guidelines prescribed under the Securities and Exchange Board of India Act, 1992 ('SEBI Act'):-
  - (a) The Securities and Exchange Board of India (Substantial Acquisition of Shares and Takeovers) Regulations, 2011;
  - (b) The Securities and Exchange Board of India (Prohibition of Insider Trading) Regulations, 2015;
  - (c) The Securities and Exchange Board of India (Issue of Capital and Disclosure Requirements) Regulations, 2018;
  - (d) The Securities and Exchange Board of India (Share Based Employee Benefits) Regulations, 2014; [The company has not made any Employee Stock Option/purchase Scheme.]
  - (e) The Securities and Exchange Board of India (Issue and Listing of Debt Securities) Regulations, 2008; [The company has not issued any Debt Securities.]
  - (f) The Securities and Exchange Board of India (Registrars to an Issue and Share Transfer Agents) Regulations, 1993 regarding the Companies Act and dealing with client; [The company is not providing the services of Registrars and Share Transfer Agents.]

- (g) The Securities and Exchange Board of India (Delisting of Equity Shares) Regulations, 2009; [The company did not apply for delisting.] and
- (h) The Securities and Exchange Board of India (Buyback of Securities) Regulations, 2018; [The company did not arrange for buy back of securities.]
- (vi) Other laws specifically applicable to the company: Explosives Act, Factories Act, Pollution Control Acts, Assam State Electricity Act, Industries Development & Regulation Act, Standards of Weights & Measures Act and Standing Orders Act, (in respect of compliance by Department of Production and Projects); Factories Act, Shops & Establishments Act, Employees State Insurance Act, Gratuity and Payment of Bonus Acts, Provident Fund & Misc. Provisions Act, Minimum Wages and Payment of Wages Acts, Employment Exchange Compulsory Notification of Vacancies Act, Sexual Harassment of Women at Workplace Act and Motor Vehicles Act (in respect of compliance by Personnel & Administrative Deptt.); Accounting Rules & Standards, Income Tax Act, Goods & Services Tax Acts, Assam Professional Tax Act, Assam Value Added Tax Act, Foreign Exchange Management Act and Banking & Negotiable Instruments Acts (in respect of compliance by Accounts & Finance Deptt.); Companies Act, Securities Contract Regulation Act, Securities & Exchange Board of India Act, Industries Dev. & Regulation Act, Transfer of Property Act and Indian Contract Act (in respect of compliance by Secretarial & Corporate Affairs Deptt.)- as per compliance reports given by the concerned departments.

I/we have also examined compliance with the applicable clauses of the following:

- (i) Secretarial Standards issued by The Institute of Company Secretaries of India.
- (ii) The Listing Agreement entered into by the Company with Calcutta Stock Exchange and the SEBI (Listing Obligations and Disclosure Requirements) Regulations, 2015;

During the period under review the Company has complied with the provisions of the Act, Rules, Regulations, Guidelines, Standards, etc. mentioned above.

I/we further report that:

The Board of Directors of the Company is duly constituted with proper balance of Executive Directors, Non-Executive Directors and Independent Directors. Mr. Harendra Nath Das, IAS (retd.) resigned on 12<sup>th</sup> August, 2019 as he was physically unwell. Mr. George Chacko was appointed as Director on 13<sup>th</sup> February, 2020 to fill up the casual vacancy caused by the resignation of Mr. Harendra Nath Das.

Adequate notice is given to all directors to schedule the Board Meetings, agenda and detailed notes on agenda were sent at least seven days in advance, and a system exists for seeking and obtaining further information and clarifications on the agenda items before the meeting and for meaningful participation at the meeting.

Majority decision is carried through while the dissenting members' views are captured and recorded as part of the minutes.

I/we further report that there are adequate systems and processes in the company commensurate with the size and operations of the company to monitor and ensure compliance with applicable laws, rules, regulations and guidelines.

Place : Guwahati Date : 31-07-2020 UDIN: F001824B000542089 Sd/-(Chandan Kr Dowerah) Company Secretary in Practice ACS/FCS No.: FCS1824 C P No.:785

# ANNEXURE - IV TO BOARDS' REPORT

### Secretarial Compliance Report of PREMIER CRYOGENICS LTD. for the year ended 31<sup>st</sup> March, 2020

I/We, Chandan Kr Dowerah, Company Secretary in Practice, have examined:

- (a) all the documents and records made available to us and explanation provided by Premier Cryogenics Ltd. ("the listed entity"),
- (b) the filings/ submissions made by the listed entity to the stock exchanges,
- (c) website of the listed entity,
- (d) any other document/ filing, as may be relevant, which has been relied upon to make this certification, for the year ended 31<sup>st</sup> March, 2020 ("Review Period") in respect of compliance with the provisions of :
  - (a) the Securities and Exchange Board of India Act, 1992 ("SEBI Act") and the Regulations, circulars, guidelines issued thereunder; and
  - (b) the Securities Contracts (Regulation) Act, 1956 ("SCRA"), rules made thereunder and the Regulations, circulars, guidelines issued thereunder by the Securities and Exchange Board of India ("SEBI").

The specific Regulations, whose provisions and the circulars/guidelines issued thereunder, have been examined, include:-

- (a) Securities and Exchange Board of India (Listing Obligations and Disclosure Requirements) Regulations, 2015;
- (b) Securities and Exchange Board of India (Issue of Capital and Disclosure Requirements) Regulations, 2018;
- (c) Securities and Exchange Board of India (Substantial Acquisition of Shares and Takeovers) Regulations, 2011;
- (d) Securities and Exchange Board of India (Buyback of Securities) Regulations, 2018;
- (e) Securities and Exchange Board of India (Share Based Employee Benefits) Regulations, 2014;
- (f) Securities and Exchange Board of India (Issue and Listing of Debt Securities) Regulations, 2008;
- (g) Securities and Exchange Board of India (Issue and Listing of Non-Convertible and Redeemable Preference Shares) Regulations, 2013;
- (h) Securities and Exchange Board of India (Prohibition of Insider Trading) Regulations, 2015 and circulars/ guidelines issued thereunder; and based on the above eveningtion. L/We berghy monet that, during the Boyiew Period.

and based on the above examination, I/We hereby report that, during the Review Period:

(a) The listed entity has complied with the provisions of the above Regulations and circulars/ guidelines issued thereunder, except in respect of matters specified below:-

Sr. No.	Compliance Requirement (Regulations/ circulars /guidelines including specific clause)	Deviations	Observations/Remarks of the Practicing Company Secretary

- (b) The listed entity has maintained proper records under the provisions of the above Regulations and circulars/guidelines issued thereunder insofar as it appears from my/our examination of those records.
- (c) The following are the details of actions taken against the listed entity/ its promoters/ directors/ material subsidiaries either by SEBI or by Stock Exchanges (including under the Standard Operating Procedures issued by SEBI through various circulars) under the aforesaid Acts/ Regulations and circulars/ guidelines issued thereunder:

Sr. No.	Action taken by	Details of violation	Details of action taken e.g. fines, warning letter, debarment, etc.	Observations/ remarks of the Practicing Company Secretary, if any.
	None			

(d) The listed entity has taken the following actions to comply with the observations made in previous reports:

Sr. No.	Observations of the Practicing Company Secretary in the previous reports		Actions taken by the listed entity, if any	Comments of the Practicing Company Secretary on the actions taken by the listed entity
	NA	to be mentioned)		
	NA			

Signature:

Place: Guwahati Date : 31-07-2020 UDIN: F001824B000541858 ure: Sd/-(Chandan Kr Dowerah) Name of the Practicing Company Secretary ACS/ FCS No.: FCS 1824 CP No.:785

# ANNEXURE - V TO BOARDS' REPORT

# Form No. MGT-9

#### EXTRACT OF ANNUAL RETURN as on the financial year ended on 31<sup>st</sup> March, 2020

[Pursuant to Section 92(3) of the Companies Act, 2013 and rule 12(1) of the Companies (Management and Administration) Rules, 2014]

#### I. REGISTRATION AND OTHER DETAILS:

- i) CIN:- L24111AS1994PLC004051
- ii) Registration Date: 06/01/1994
- iii) Name of the Company: PREMIER CRYOGENICS LIMITED
- iv) Category / Sub-Category of the Company

Category: Public company Sub-Category: Limited by shares, Company having share capital

v) Address of the Registered office and contact details

Address of the Registered office: 136, Maniram Dewan Road Chandmari Guwahati, Assam Pin – 781 003 India

Contact details:Telephone : 0361 2660192 Fax Number: 0361 2661787 Email Address: info@premiercryogenics.com Website, if any: www.premiercryogenics.com

vi) Whether listed company Yes

vii) Name, Address and Contact details of Registrar and Transfer Agent, if any: Niche Technologies (P) Ltd. 3A, Auckland Place, 7<sup>th</sup> Floor Room No. 7A & 7B, Kolkata – 700 017

Contact details:Telephone : 033 22806616/17/18 Fax Number: 033 22806619 Email Address: nichetechpl@nichetechpl.com Website, if any: www.nichetechpl.com

### II. PRINCIPAL BUSINESS ACTIVITIES OF THE COMPANY

All the business activities contributing 10 % or more of the total turnover of the company shall be stated:-

SI. No.	Name and Description	NIC Code of the	% to total	
	of main products /	Product/ service	turnover	
	services		of the company	
1.	Oxygen	20111	37.33	
2.	Nitrogen	20111	25.07	
3.	Construction	4220	16.94	

### III. PARTICULARS OF HOLDING, SUBSIDIARY AND ASSOCIATE COMPANIES -

S. NO	NAME AND ADDRESS OF THE COMPANY	CIN/GLN	HOLDING/ SUBSIDIARY/ ASSOCIATE	% of shares held	Applicable Section
1.	PCL Power Pvt Ltd. 136, Maniram Dewan Road, Chandmari, Guwahati - 781003	U74999AS2018PTC018452	Subsidiary	99%	Section 2(87)
2.			NIL		

# IV. SHARE HOLDING PATTERN (Equity Share Capital Breakup as percentage of Total Equity) (*i*) Category-wise Share Holding

Category of Shareholders	N	lo. of Shares beginning c	s held at the of the year		No. of Shares held at the end of the year %				% Change during
	Demat	Physical	Total	% of Total Share	Demat	Physical	Total	% of Total Share	the year
A. Promoters (1) Indian (a)Individual/HUF (b) Central Govt	1992200	129600	2121800	43.092	2077700	44100	2121800	43.092	0.000
<ul> <li>(c) State Govt (s)</li> <li>(d) Bodies Corp.</li> <li>(e) Banks / FI</li> <li>(f) Any Other</li> </ul>	1528600	0	1528600	31.044	1528600	0	1528600	31.044	0.000
Sub-total (A) (1):-	3520800	129600	3650400	74.136	3606300	44100	3650400	74.136	0.000
<ul> <li>(2) Foreign</li> <li>(a) NRIs -</li> <li>Individuals</li> <li>(b) Other -</li> <li>Individuals</li> <li>(c) Bodies Corp.</li> </ul>	0	9900	9900	0.201	0	9900	9900	0.201	0.000
(d) Banks / Fl (e) Any Other Sub-total (A) (2):-	0	9900	9900	0.201	0	9900	9900	0.201	0.000
Total shareholding of Promoter (A) = (A)(1)+(A)(2)	3520800	139500	3660300	74.337	3660300	54000	3660300	74.337	0.000
B. Public Shareholding									
1. Institutions (a) Mutual Funds (b) Banks / Fl (c) Central Govt (d) State Govt(s) (e) Venture Capital Funds (f) Insurance Companies (g) Flls (h) Foreign Venture Capital Funds (i) Others (specify) Sub-total (B)(1):-	0	350000 350000	350000 350000	7.108	150000	200000 200000	350000 350000	7.108	0.000
2. <b>Non-Institutions</b> (a) Bodies Corp. (i) Indian (ii) Overseas	233884	16100	249984	5.077	235932	9000	244932	4.974	-0.103
(b) Individuals (i) Individual shareholders holding nominal share capital upto Rs. 1 lakh	56816	325800	382616	7.771	66468	318100	384568	7.810	0.039
(ii) Individual shareholders	224700	34400	259100	5.262	224700	34400	259100	5.262	0.000

holding nominal share capital in excess of Rs. 1 lakh (c) Others (specify) 1. NRI 2. Overseas Corporate Bodies 3. Foreign Nationals 4. Clearing Members 5. Trusts 6. Foreign Bodies–D.R 7. IEPF Authority <b>Sub-total (B)(2):-</b> Total Public Shareholding (B)=(B)(1)+(B)(2)	21900 537300 537300	0 376300 726300	21900 913600 1263600	0.445 18.554 25.663	25000 552100 702100	0 361500 561500	25000 913600 1263600	0.508 18.554 25.663	0.063 0.000 0.000
C. Shares held by Custodian for GDRs & ADRs									
Grand Total (A+B+C)	4058100	865800	4923900	100.000	4308400	615500	4923900	100.000	0.000

# (ii) Shareholding of Promoters

SI N	Shareholder's Name	Shareholding at the beginning of the year		Share I				
0.		No. of Shares	% of total Shares of the company	%of Shares Pledged / encumbered to total shares	No. of Shares	% of total Shares of the company	% of Shares Pledged / encumbered to total shares	% change In share holding during the year
1.	ABHIJIT BAROOAH	1586600	32.222	0.000	1586600	32.222	0.000	0.000
2.	AHALYA GOGOI	39000	0.792	0.000	39000	0.792	0.000	0.000
3.	ANAMIKA CHOWDHARY	285700	5.802	0.000	285700	5.802	0.000	0.000
4.	ARUNJYOTI BORA	1000	0.020	0.000	1000	0.020	0.000	0.000
5.	ASSAM AIR PRODUCTS PVT. LTD.	78600	1.596	0.000	78600	1.596	0.000	0.000
6.	DEEPANKAR MEDHI	3700	0.075	0.000	3700	0.075	0.000	0.000
7.	DERBY COMMODITIES PVT. LTD.	1450000	29.448	0.000	1450000	29.448	0.000	0.000
8.	GITA BHARALI	600	0.012	0.000	600	0.012	0.000	0.000
9.	KALPANA BAROOAH	202900	4.121	0.000	202900	4.121	0.000	0.000
10.	PRADIP CHANDRA DUTTA	500	0.010	0.000	500	0.010	0.000	0.000
11.	PRANAB BHUYAN	4000	0.081	0.000	4000	0.081	0.000	0.000
12.	PRITHWISH CH. MAZUMDAR	1500	0.030	0.000	1500	0.030	0.000	0.000
13.	SAMAR GOGOI	3100	0.063	0.000	3100	0.063	0.000	0.000
14.	SYEDA JEBEEN SABIRA SHAH	3100	0.063	0.000	3100	0.063	0.000	0.000
	TOTAL	3660300	74.337	0.000	3660300	74.337	0.000	0.000

# (iii) Change in Promoters' Shareholding (please specify, if there is no change)

SI.			t the beginning of year	Cumulative Shareholding during the year			
31. No.		No. of shares	% of total shares of the company	No. of shares	% of total shares of the company		
1	ABHIJIT BAROOAH						
	a) At the beginning of the year	1586600	32.222				
	b) Changes during the year		[NO CHANGE	E DURING THE YEAR]			
	c) At the end of the year			1586600	32.222		
2	AHALYA GOGOI						
	a) At the beginning of the year	39000	0.792				
	<ul> <li>b) Changes during the year</li> </ul>		[NO CHANGE	DURING THE YEA	.R]		
	c) At the end of the year			39000	0.792		
3	ANAMIKA CHOWDHARY						
	a) At the beginning of the year	285700	5.802				
	b) Changes during the year		[NO CHANGE	DURING THE YEA			
	c) At the end of the year			285700	5.802		

4	ARUNJYOTI BORA				
	a) At the beginning of the year	1000	0.020		
	b) Changes during the year		[NO CHANGE	DURING THE YEAR]	
	c) At the end of the year			1000	0.020
5	ASSAM AIR PRODUCTS PVT. LTD.				
	a) At the beginning of the year	78600	1.596		
	b) Changes during the year		[NO CHANGE	DURING THE YEAR]	
	c) At the end of the year			78600	1.596
0					
6	DEEPANKAR MEDHI a) At the beginning of the year	3700	0.075		
	b) Changes during the year	0100		DURING THE YEAR]	
	c) At the end of the year			3700	0.075
	c) At the end of the year			5700	0.075
7	DERBY COMMODITIES PVT. LTD.				
	a) At the beginning of the year	1450000	29.448		
	b) Changes during the year		[NO CHANGE	DURING THE YEAR]	
	c) At the end of the year			1450000	29.448
8	GITA BHARALI	000	0.010		
	a) At the beginning of the year	600	0.012		
	b) Changes during the year		INO CHANGE	DURING THE YEAR]	
	c) At the end of the year			600	0.012
9	KALPANA BAROOAH				
0	a) At the beginning of the year	202900	4.121		
	b) Changes during the year	202300		DURING THE YEAR]	
	c) At the end of the year			202900	4.121
10	PRADIP CHANDRA DUTTA				
	a) At the beginning of the year	500	0.010		
	b) Changes during the year		[NO CHANGE	DURING THE YEAR]	
	c) At the end of the year			500	0.010
11	PRANAB BHUYAN				
	a) At the beginning of the year	4000	0.081		
	b) Changes during the year		[NO CHANGE	DURING THE YEAR]	
	c) At the end of the year			4000	0.081
12	PRITHWISH CH. MAZUMDAR			+	
14	a) At the beginning of the year	1500	0.030		
	b) Changes during the year	1000		DURING THE YEAR]	
	c) At the end of the year			1500	0.030
	.,				
13	SAMAR GOGOI			1 1	
	a) At the beginning of the year	3100	0.063		
	b) Changes during the year		[NO CHANGE	DURING THE YEAR]	
	c) At the end of the year			3100	0.063
				<u> </u>	
14	SYEDA JEBEEN SABIRA SHAH	0100	0.000	┥───┤	
	a) At the beginning of the year	3100	0.063		
	b) Changes during the year		INO CHANGE	DURING THE YEAR]	0.000
	c) At the end of the year			3100	0.063
				+	
	TOTAL	3660300	74.337	3660300	74.337

# (iv)Shareholding Pattern of top ten Shareholders (other than Directors, Promoters and Holders of GDRs and ADRs):

SI. No.	For Each of the Top 10 Shareholders	Shareholding at the beginning of the year		Cumulative Shareholding during the year		
		No. of shares	% of total shares of the company	No. of shares	% of total shares of the company	
1	3A CAPITAL SERVICES LIMITED					
	a) At the beginning of the year	225000	4.570			
	b) Changes during the year					
	Date Reason					
	19/04/2019 Transfer	-3900	0.079	221100	4.490	
	c) At the end of the year			221100	4.490	

2	ADITYA CHOWDHARY				
	a) At the beginning of the year	34000	0.691		
	b) Changes during the year		[NO CHANGE	DURING THE YEA	AR]
	c) At the end of the year			34000	0.691
3	ANKIT CHOWDHARY				
3	a) At the beginning of the year	34400	0.699		
	b) Changes during the year	01100		DURING THE YEA	VB1
	c) At the end of the year	1		34400	0.699
	, , ,				
4	ASSAM INDUSTRIAL DEVELOPMENT CORP. LTD.	150000	0.040		
	a) At the beginning of the year	150000	3.046		
	b) Changes during the year		INO CHANGE	DURING THE YEA	
-	c) At the end of the year			150000	3.046
5	HIREN JAISUKHLAL VORA				
	a) At the beginning of the year	21000	0.426		
	b) Changes during the year		[NO CHANGE	DURING THE YEA	AR]
	c) At the end of the year			21000	0.426
	INVESTOR EDUCATION AND PROTECTION FUND				
6	AUTHORITY MINISTRY OF CORPORATE AFFAIRS				
	a) At the beginning of the year	21900	0.445		
	b) Changes during the year	21000	0.440		
	Date Reason	1			
	14/06/2019 Transfer	2600	0.053	24500	0.498
	c) At the end of the year			24500	0.498
7	JAHNABI BAROOAH				
-	a) At the beginning of the year	75500	1.533		
	b) Changes during the year			DURING THE YEA	AR1
	c) At the end of the year			75500	1.533
_					
8	NEIL BAROOAH	49200	0.000		
	a) At the beginning of the year	49200	0.999		
	b) Changes during the year c) At the end of the year		INO CHANGE	DURING THE YEA	0.999
	· · · · ·			49200	0.999
9	NORTH EASTERN DEVELOPMENT FIN CORP LTD.				
	a) At the beginning of the year	200000	4.062		
	b) Changes during the year		[NO CHANGE	DURING THE YEA	
	c) At the end of the year			200000	4.062
10	URVASHI BAROOAH	+			
-	a) At the beginning of the year	45000	0.914		
	b) Changes during the year			DURING THE YEA	AR]
	c) At the end of the year	I		45000	0.914
-					
	TOTAL	856000	17.385	854700	17.358
L	Terne	00000	17.000	004100	11.000

# (v) Shareholding of Directors and Key Managerial Personnel:

SI. No.	Name		t the beginning of year	Cumulative Shareholding during the year		
		No. of shares	% of total shares of the	No. of shares	% of total shares of the company	
			company			
1	ABHIJIT BAROOAH					
	a) At the beginning of the year	1586600	32.222			
	b) Changes during the year		[NO CHANGE	DURING THE YEA	R]	
	c) At the end of the year			1586600	32.222	
2	ANAMIKA CHOWDHARY					
	a) At the beginning of the year	285700	5.802			
	<ul> <li>b) Changes during the year</li> </ul>		[NO CHANGE	DURING THE YEA	.R]	
	c) At the end of the year			285700	5.802	
3	GEORGE CHACKO (W.e.f. 13-02-2020)					
	a) At the beginning of the year	500	0.010			
	<ul> <li>c) Changes during the year</li> </ul>		[NO CHANGE	DURING THE YEA	.R]	
	c) At the end of the year			500	0.010	
4	NITIN CHANDRA BARUAH					
	a) At the beginning of the year	1000	0.020			
	<ul> <li>b) Change during the year</li> </ul>		[NO CHANGE	DURING THE YEA	.R]	
	c) At the end of the year			1000	0.020	
	TOTAL	1873300	38.045	1873800	38.055	

#### V. INDEBTEDNESS

# Indebtedness of the Company including interest outstanding/ accrued but not due for payment

	Secured Loans excluding deposits	Unsecured Loans	Deposits	Total Indebtedness
Indebtedness at the beginning of the financial year				
i) Principal Amount	31,78,75,038	1,98,000	-	31,80,73,038
ii) Interest due but not paid	-	-	-	-
iii) Interest accrued but not due	22,26,184	-	-	22,26,184
Total (i+ii+iii)	32,01,01,222	1,98,000	-	32,02,99,222
Change in Indebtedness during the financial year				
Addition	1,24,85,90,177	-	-	1,24,85,90,177
Reduction	1,28,31,78,386	-	-	1,28,31,78,386
Net Change	(3,45,88,209)	-	-	(3,45,88,209)
Indebtedness at the end of the financial year				
i) Principal Amount	28,36,73,531	1,98,000	-	28,38,71,531
ii) Interest due but not paid		-	-	-
iii) Interest accrued but not due	18,39,482	-	-	18,39,482
Total (i+ii+iii)	28,55,13,013	1,98,000	-	28,57,11,013

#### VI. REMUNERATION OF DIRECTORS AND KEY MANAGERIAL PERSONNEL

A. Remuneration to Managing Director, Whole-time Directors and/or Manager:

SI. no.	Particulars of Remuneration	Name of	Name of MD/WTD/Manager					
1.	Gross salary (a) Salary as per provisions	Abhijit Barooah MD	-	-	Amount -			
	contained in section 17(1) of the Income-tax Act, 1961	21,51,600	-	-	21,51,600			
	(b) Value of perquisites u/s 17(2) Income-tax Act, 1961	3,60,000	-	-	3,60,000			
	(c) Profits in lieu of salary under section 17(3) Income tax Act, 1961	-	-	-	-			
2.	Stock Option	-	-	-	-			
3.	Sweat Equity	-	-	-	-			
4.	. Commission - as % of profit - others, specify	2,97,434	-	-	2,97,434			
5.	Others, please specify	-	-	-	-			
	Total (A)	28,09,034	-	-	28,09,034			
	Ceiling as per the Act	Managerial Remunerati specified under Sec 197						

#### B. Remuneration to other directors:

SI.	Particulars of Remuneration				Name of	Directors				Total
No.		Swapan	Rajkamal	Dr.	Dr.	Anamika	Harendra	Nitin Ch.	Dipak Kr	Amount
		Kr.	Bhuyan	Munindra	Pranabana	Chowdhary	Nath Das	Baruah	Deka	
		Handique		Kakati	nda Bharali				(Nominee)	
	1. Independent Directors									
	<ul> <li>Fee for attending board/</li> </ul>									
	committee meetings	42,500	20,000	15,000	-	-	-	-	-	77,500
	<ul> <li>Commission</li> </ul>	-	-	-	-	-	-	-	-	-
	<ul> <li>Others, please specify</li> </ul>	5,500	2,000	3,000	-	-	-	-	-	10,500
	(Conveyance)									
	Total (1)	48,000	22,000	18,000	-	-	-	-	-	88,000
	2. Other Non-Executive									
	Directors	-	-	-	7,500	17,500	2,500	20,000	5,000	52,500
	<ul> <li>Fee for attending board/</li> </ul>									
	committee meetings	-	-	-	-	-	-	-	-	-
	<ul> <li>Commission</li> </ul>									
	<ul> <li>Others, please specify</li> </ul>	-	-	-	1,500	3,500	500	2,000	1,000	8,500
	(Conveyance)									
	Total (2)	-	-	-	9,000	21,000	3,000	22,000	6,000	61,000
	Total (B)=(1+2)									1,49,000
	Total Managerial									29,58,034
	Remuneration									
	Overall Ceiling as per the Act	The Over	The Overall Managerial Remuneration of ₹29.58 Lakh is within the ceiling limit specified						cified	
		under Se	c 197 read	d with Sche	edule V to tl	he Companie	es Act, 20	13		

#### C. REMUNERATION TO KEY MANAGERIAL PERSONNEL OTHER THAN MD/MANAGER/WTD

SI. No.	Particulars of Remuneration	Key Managerial Personnel				
110.	Rendretation	CEO	Company Secretary	CFO	Total	
1	<ul> <li>Gross salary</li> <li>(a) Salary as per provisions contained in section 17(1) of the Income-tax Act, 1961</li> <li>(b) Value of perquisites u/s 17(2) Income-tax Act, 1961</li> <li>(c) Profits in lieu of salary under section 17(3) Incometax Act, 1961</li> </ul>	N.A.	8,21,481 - -	9,49,240 - -	17,70,721 - -	
2	Stock Option	l	-	-	-	
3	Sweat Equity	1 '	-	-	-	
4	Commission - as % of profit - others, specify		-	-		
5	Others, please specify	•	-	-	-	
	Total		8,21,481	9,49,240	17,70,721	

#### VII. PENALTIES / PUNISHMENT/ COMPOUNDING OF OFFENCES:

Туре	Section of the Companies Act	Brief Description	Details of Penalty/ Punishment/ Compounding fees imposed	Authority [RD/NCLT/ COURT]	Appeal made, if any (give Details)
A.COMPANY					
Penalty	}				
Punishment	}		Nil		
Compounding	}				
B. DIRECTORS					
Penalty	}				
Punishment	}		Nil		
Compounding	}				
C. OTHER OFFICE	ERS IN DEFAULT				
Penalty	}				
Punishment	}		Nil		
Compounding	}				

## ANNEXURE - VI TO BOARDS' REPORT

#### ANNUAL REPORT ON CSR ACTIVITIES

[pursuant to Section 135 of the Companies Act, 2013 read with Rule 8(1) of the Companies (Corporate Social Responsibility Policy) Rules, 2014]

1. Brief outline of the Company's CSR policy, including overview of projects or programs proposed to be undertaken and a reference to the web-link to the CSR policy and projects or programs.

The Company's CSR policy is a guide for conducting its business with social responsibility and accountability. It lays down a systematic and dedicated approach towards implementing CSR projects or programmes for improving the quality of life of the people and society primarily in the areas in which it operates. It describes the focus areas and the methodology for implementation, governance, funding, monitoring and reporting of the CSR activities. The Company's CSR policy is disclosed in its website: www.premiercryogenics.com

During the year 2019-20, the Company proposed to undertake projects or programmes in the area of promoting education for children in the primary and secondary levels and improving the facility of drinking water, sanitation, etc., Health care including preventive health care and in Disaster Management, Flood relief, etc. primarily in the districts of Nagaon, Assam where the Company has its new Oxygen/Nitrogen manufacturing unit and in the district of Kamrup/Kamrup(M), Assam where the Company has its existing manufacturing facilities and carries out its major operational functions.

2. The Composition of the CSR Committee.

The CSR Committee of the Company comprises of one Independent Director, Managing Director and one Non-executive non-independent Director. The members of the Committee are:

- Mr. S. K. Handique, Independent Director, Chairman
- Mr. Abhijit Barooah, Managing Director, Member
- Mr. George Chacko, Director, Member

3. Average net profit of the Company for last three financial years. :

4. Prescribed CSR Expenditure (two percent of the amount as in item 3 above). :	₹16.10 lakh (R/O)
5.Details of CSR spent for the financial year:	

(a)Total amount to be spent for the financial year;(b)Amount unspent, if any;(c)Manner in which the amount spent during the financial year is detailed below:

(1)	(2)	(3)	(4)	(5)	(6)	(7)	(8)
S. No.	CSR project or activity identified	Sector in which the project is covered	Projects or programs (1) Local area or other (2) Specify the State and district where projects or Programs was undertaken	Amount outlay (budget) project or programs wise	Amount spent on the projects or programs Sub-heads: (1) Direct expenditure on project or programs (2) Over-heads :	Cumulative expenditure upto the reporting period	Amount spent Direct or through implementin g agency*
1.	Construction/ renovation of collet and classroom of T.C. Govt Girls HS & MP School, Guwahati	Promoting education and improving facility of drinking water, sanitation, etc. for children in the primary and secondary levels	Kamrup(M) district, Assam	₹ 2.50 lakh	₹ 2.50 lakh (direct expenditure)	₹ 2.50 lakh	School Management & Development Committee
2.	Construction/ renovation of drinking water facility and classroom of New Guwahati Adarsha SishuVidyalay, Guwahati	- do -	Kamrup(M) district, Assam	₹ 3.53 lakh	₹ 3.11 lakh (direct expenditure)	₹ 3.11 lakh	Welfare Trust of Rotary Club of Gauhati South

₹801.49 lakh

₹35.94 lakh

₹6.10 lakh

-			•				
3.	Scholarships to Needy Students	-do-	Nagaon/Kamrup (M) District, Assam	₹ 0.20 lakh	₹ 0.20 lakh (direct expenditure)	₹ 0.20 lakh	Direct
4.	Medical Camp at 3 no. Aamtola village, Kukurmara	Promoting Healthcare including Preventive Healthcare	Kamrup (R) District, Assam	₹ 1.00 lakh	₹ 1.00 lakh (direct expenditure)	₹ 1.00 lakh	Seva Bharati, Purbanchal
5.	Construction of Healthcare Facilities	- do -	All Districts of Assam	₹ 20.00 lakh	₹ 20.00 lakh (direct expenditure)	₹ 20.00 lakh	Assam Arogya Nidhi
6.	Financial assistance to Casual Workers for preventive healthcare during COVID-19 Pandemic	- do -	Nagaon and Kamrup (M) Districts of Assam	₹ 1.12 lakh	₹ 1.12 lakh (direct expenditure)	₹ 1.12 lakh	Direct
7.	Flood relief	Disaster Management	Kamrup District, Assam	₹ 1.00 lakh	₹ 1.00 lakh (direct expenditure)	₹ 1.00 lakh	CII Foundation
8.	Flood relief	Disaster Management	Kamrup District, Assam	₹ 1.00 lakh	₹ 1.00 lakh (direct expenditure)	₹ 1.00 lakh	Federation of Industries & Commerce of Northeastern Region
	Total			₹ 30.35 lakh	₹ 29.93 lakh	₹ 29.93 lakh	

\*Give details of implementing agency:

Note: The unspent amount of ₹6.01 lakh of the year 2019-20 is proposed to be carried forward to the next year as per the statutory provisions and carry out the remaining CSR activities along with those proposed for the year 2020-21. The CSR activities will be in line with those proposed earlier and an amount of ₹11.70 lakh has been earmarked for the year 2020-21.

- 6. In case the company has failed to spend the two per cent of the average net profit of the last three financial years or any part thereof, the company shall provide the reasons for not spending the amount in its Board report. :
  - The reasons for not spending part of the amount have been provided in the Boards' report.
- 7. Responsibility statement: We hereby affirm and state that the implementation and monitoring of CSR Policy, is in compliance with CSR objectives and Policy of the company.

Date: 31/07/2020 Place: Guwahati Sd/-

Abhijit Barooah Managing Director Sd/-

Swapan Kr. Handique Chairman, CSR Committee

## ANNEXURE - VII TO BOARDS' REPORT

# Information pursuant to Section 197(12) of the Companies Act, 2013 read with Rule 5(1) of the Companies (Appointment and Remuneration of Managerial Personnel) Rules, 2014

(a)The ratio of the remuneration of each director to the median remuneration of the employees of the company for the financial year 2019-20 and (b) the percentage increase in remuneration of each director, Chief Financial Officer, Chief Executive Officer, Company Secretary or Manager, if any, in the financial year 2019-20 are as below:

Sl. No	Name	Designation	Ratio of remuneration of each Director to median remuneration of employees	Percentage increase in Remuneration
1	Dr. Pranabananda Bharali	Chairman, Non-Executive	##	##
2	Abhijit Barooah	Managing Director	12.25	-0.26%
3	Anamika Chowdhary	Non-Executive Director	##	##
4	Harendra Nath Das	Non-Executive Director	##	##
5	Nitin Ch. Baruah	Non-Executive Director	##	##
6	George Chacko	Non-Executive Director		
7	Dr. Munindra Kakati	Non-Executive Director	##	##
8	Swapan Kr. Handique	Non-Executive Director	##	##
9	Rajkamal Bhuyan	Non-Executive Director	##	##
10	Dipak Kr. Deka	Non-Executive Director (FI Nominee)	##	##
11	Archana Baruah	Chief Financial Officer (w.e.f. 01/03/2019)	Not Applicable	Not Applicable
12	Anjan Talukdar	Company Secretary	Not Applicable	-3.20%

- ## The Non-Executive Directors of the Company are entitled to sitting fee and conveyance at a fixed rate and are within the limits approved by members as per the statutory provisions. The ratio and the percentage increase in remuneration of the Non-Executive Directors are, therefore, not considered for the above purpose. The details of their remuneration are given in the Corporate Governance Report section of the Annual Report.
- (c) The percentage increase in the median remuneration of employees in the financial year 2019-20 was 4.42%
- (d) There were 80 permanent employees on the rolls of company as on 31<sup>st</sup> March, 2020
- (e) Average percentile increase made in the salaries of employees other than the managerial personnel in the last financial year 2019-20 was -6.10% whereas increase in managerial remuneration for the said year was -0.26%.
- (f) It is hereby affirmed that the remuneration paid is as per the remuneration policy of the Company.

## MANAGEMENT DISCUSSION & ANALYSIS

## OVERVIEW:

The year 2019-20 was a challenging one for the Company as for several weeks economic activities were much lower than previous year in view of CAA agitations and Covid-19 pandemic. Depending on the situations, it continued to carry out operations in the business of manufacture, trading, services and construction of facilities of industrial, medical and natural gases. Total production from the Oxygen/Nitrogen plants at Saukuchi and Samaguri were 152.45 lakh SCUM which was about the same compared to the previous year. Demand for Nitrogen with aggregate sale of 65.77 lakh SCUM mainly to the oil sector was about the same compared to 65.28 lakh SCUM of previous year while Medical Oxygen gas sale of 22.10 lakh SCUM grew by 3% mainly due to better demand from the health care sector. But sale of Industrial Oxygen gas of 11.23 lakh SCUM dropped by 6% compared to the previous year. Sale of Liquid Oxygen of 25.59 lakh SCUM grew by 16% compared to previous year mainly due to demand from the gas compressing units across the region. Dissolved Acetylene sale of 1.54 lakh SCUM dropped by 4% while sale of Nitrous Oxide and Carbon Dioxide of 1.06 lakh SCUM and 5.14 lakh kg fell by 2% and 4% each respectively compared to the previous year. The decline in demand was mainly due to slowdown of industrial activities during the later part of the year. The Company also continued to carry out its construction business in the oil and gas sector and satisfactorily execute the ongoing pipeline and infrastructure projects in the oil sector industries. With these performances, the Company achieved a turnover of ₹4547 lakh which grew by about 11% compared to ₹4101 lakh of the previous year. But profitability of ₹416 lakh dropped by 32% mainly due to drastic reduction in subsidies from Government compared to the previous year. The Company is hopeful that with improvement in the economic conditions and increase in industrial activities, it will be able to achieve much higher growth and profitability in the coming years.

### **INDUSTRY STRUCTURE & DEVELOPMENTS:**

The Company has been operating in the industrial gases industry for over two decades. During this period, the industrial gas market had witnessed steady growth across various sectors and potential markets have emerged within the NE Region and beyond. Over the years, the Company has gained rich experience in the industry with proven technical expertise in the field of gas production, distribution, bottling and in several industrial and medical gas applications and has been able to tap the growing market and operate successfully. With the addition of new manufacturing facilities, the Company could cater to the market demand and meet the needs of a variety of industrial gas consumers mainly from the core sector oil industries, State Vety. deptts, research laboratories, Railways, Food processing, Infrastructure and Health care sectors. By operating a bigger and better Nitrogen/Oxygen unit at Samaguri in Assam besides running its existing manufacturing facilities at Guwahati, Assam, the Company had positioned itself to meet the future demand of the gas industry and maintain its leading position mainly in the N.E. region. The Company is presently catering to about 70% of the market demand of the region which are mainly from the aforesaid consuming industries. Besides its primary business of manufacture and trading of industrial, medical and other gases, the Company also carries out projects relating to construction of facilities in the gas sector and could successfully execute several pipeline and infrastructure projects in the oil & gas industries. With gradual improvement in the general economic conditions post Covid-19 pandemic, increase in industrial activities and resumption of projects in the infrastructure, power and other core sectors, the Company expects a surge in demand in the industrial gas market in the coming years.

## **OPPORTUNITIES, THREATS, RISKS & CONCERNS:**

Being in a specialized industry, the Company has a variety of opportunities. Its main products, Oxygen & Nitrogen are produced by atmospheric air separation having no raw-material cost. Sale of Dissolved Acetylene has the potential of increasing Oxygen sale due to their joint applications. The Company's existing facilities being located at Guwahati, the hub centre of the region, and the new unit at nearby area of Samaguri in middle Assam; it enjoys comparatively lower freight cost and stable power supply. The new unit being a latest technology energy efficient plant, the Company enjoys comparatively lower power cost reducing the unit cost of production and giving competitive advantage. The promoters being highly experienced technocrats, potential for growth and development is higher. The gas products being critical inputs for the oil sector and other industrial and medical gas users have a good growing demand.

Inspite of the opportunities, the Company considers certain potential risks and threats specific to the industry. Manufacture of O2/N2 is critically dependent on power. Any disruption in its supply will adversely affect production. Further, any hike in tariff will inflate the unit cost of products. Calcium Carbide, a major input for DA, is sourced from distant States having the risk of erratic supply and price escalation. The Company supplies mainly through open tenders which are subject to market competition. The Company enjoys benefits relating to tax refunds and other incentives as per the Government Industrial policies. Any change in policy or non-receipt of incentives will affect performance. The Company's business activities are critically dependent on the economic activities of several core sector industries. Any adversities in their performance either due to industry specific causes or due to general economic slowdown because of any social or other causes including the impact of Covid-19 pandemic will adversely affect its performance. The Company is hopeful that with improvement in the general economy supported by proactive policies of the Government, it will be able to overcoming the potential risks and threats as anticipated and improve its level of performance.

## SEGMENT WISE OR PRODUCT WISE PERFORMANCE:

The Company operates in a single business or geographical segment engaged in the business of manufacture and trading of industrial, medical and other gases and in construction of gas processing facilities. The Company's products include Oxygen, Nitrogen; Dissolved Acetylene and Nitrous Oxide. During the year, sale of Medical Oxygen gas of 22.10 lakh SCUM increased by 3% and Liquid Oxygen of 25.59 lakh SCUM by 16% compared to the previous year. Nitrogen sale of 65.77 lakh SCUM which was sold to major customers from the Oil sector and State Vetty. Depts. was about the same compared to 65.28 lakh SCUM of the previous year. But Industrial Oxygen gas sale of 11.23 lakh SCUM dropped by 6% mainly due to lower demand from the local industries, Railways, and construction sector compared to the previous year mainly due to lower industrial activity in the region. Sale of DA of 1.54 lakh SCUM dropped by 17% compared to the previous year while Nitrous Oxide sale of 1.06 lakh SCUM and Carbon Dioxide sale of 5.14 lakh kg fell by 2% and 4% each respectively compared to the previous year. The Company is hopeful that with better industrial climate and improvement in market conditions, it will be able to achieve better performance in the coming years.

## **INTERNAL CONTROL SYSTEMS:**

The Company has adequate internal control systems commensurate with the nature and size of its business. The control systems are reviewed periodically and are improved upon as per requirement of the activities, particularly relating to sale of goods, purchase of stores, raw materials and other assets in line with the Company's policy on risk management. The Company has installed computer based systems with requisite software for specific job execution processes and on-line facilities were used in all the functional units. These measures have resulted in better internal checks and controls and facilitate real-time reporting and recording of transactions. The internal control system is supplemented by regular internal audits. Review of actions taken on the audit observations are done periodically.

The internal audit report and financial statements are reviewed by the Audit Committee of the Company on a quarterly basis. The observations of the Committee are acted upon by the Management. This has improved the Company's internal reporting process and its review and monitoring systems.

## **FINANCIAL PERFORMANCE:**

During the year, the Company's financial performance was satisfactory. It could maintain financial stability and liquidity in its operations, carry out its fiscal plans and policies and meet the financial commitments on time. Adequate systems were put in place for regular monitoring and analysis of the fund flows including supply credits, recoveries, debts and repayments. The Company's annual revenue of ₹4661 lakh grew by about 7% over the previous year mainly due to demand for Nitrogen, Medical gas and construction business. But profit before finance cost, depreciation and amortization of ₹1280 lakh and net profit before tax of ₹416 lakh dropped by 13% and 32% respectively mainly due to drastic reduction of subsidies from Government compared to previous year. Major expenses like Power cost could be reduced comparatively by operating the new technology Oxygen/Nitrogen unit. Lower finance cost could be maintained with proper financial planning and timely repayments. Other operating expenses could be comparatively reduced mainly due to stability in operation of the new manufacturing unit. The Company has been maintaining its profitability and paying dividend continuously for last several years. The key indicators of the Company's performance in comparison to earlier years are annexed to this report. With improvement in the general economic conditions and overall industrial climate, the Company expects better financial performance in the years to come.

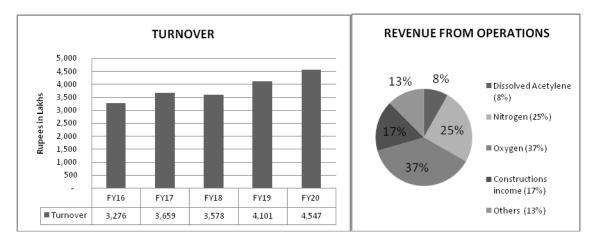
The Company has been servicing its term loans from SBI. Working capital is being availed from SBI with cash credit facility of ₹600 lakh. The Company has also been able to maintain a credit rating of BBB+' and maintain excellent track record with banks and FIs.

## INDUSTRIAL RELATIONS & HUMAN RESOURCE MANAGEMENT:

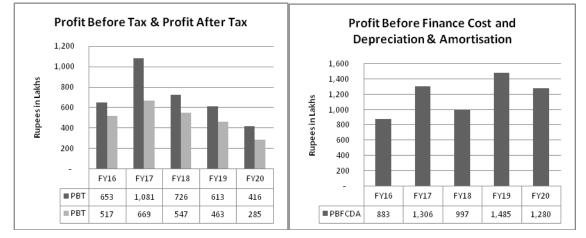
During the year under review, the Company continued its efforts to improve its human resources policies and practices. Emphasis was given on manpower planning, policy initiatives and deployment of skilled and experienced personnel in the operational units. Recruitment and selection of effective manpower were made for various organizational levels keeping in view the job requirements and scale of operations of the Company. Efforts were made in training and familiarization programs, quality performances, employee welfare, remuneration including incentives, bonus and rewards and labour relations. A congenial work environment was maintained. Performance appraisal was carried out for salary increments and promotions keeping in line with the Nomination & Remuneration policy of the Company. Relations between management and workers were cordial. The Directors acknowledge the efforts put in by the employees to improve the Company's level of performance during the year.

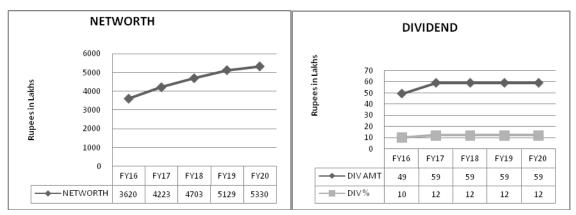
## **CAUTIONARY STATEMENT:**

Statements in the Management Discussion and Analysis Report describing the Company's objectives, projections, estimates, expectations or predictions may be "forward-looking statements" within the meaning of applicable laws and regulations. Actual results could differ materially from those expressed or implied. Important factors that could make a difference to the Company's operations include economic conditions affecting demand/supply and price conditions in the domestic markets in which the Company operates, changes in Government regulations, tax laws, other statutes and incidental factors.



## **Key Performance Indicators**





41

## **CORPORATE GOVERNANCE REPORT**

## 1. COMPANY'S PHILOSOPHY ON CORPORATE GOVERNANCE

The Company envisages attainment of the highest level of transparency, accountability and equity in its operations and in the interactions with its stakeholders including shareholders, employees, customers, suppliers, the Government and lenders. The Company has consistently endeavoured to uphold good corporate governance and direct its practices towards ensuring transparency, full disclosure, independent monitoring and being fair to all. The Company firmly believes that such practices will strengthen the stakeholders trust and enable the company to attract financial and human capital, perform efficiently and attain the underlying goal of maximizing long-term value for shareholders by achieving higher growth and profits.

The Company remains committed to laying strong emphasis on Corporate Governance and will continue its efforts towards raising the standards in corporate governance and will also review its systems and procedures constantly in order to keep pace with the changing economic environment.

### 2. BOARD OF DIRECTORS

The Board of Directors of the Company consists of nine directors with a composition of Executive and Non-executive Directors including Independent Directors, Women Director and a Nominee Director. The executive director and one of the non-executive directors are promoters of the Company. The Board composition is in accordance with the provisions of the Companies Act, 2013 and as per the SEBI (Listing Obligations and Disclosure Requirements) Regulations, 2015. The Chairman of the Board is non-executive and the total numbers of Non-executive directors are more than 50% of the total number of directors. The total numbers of Independent directors are one-third of the total number of directors on the Board of the Company. The positions of the Chairman and the Managing Director are held by separate individuals. None of the Directors on the Board is a member on more than 10 Committees and Chairman of more than 5 Committees across all the Companies in which he is a Director.

The names and categories of the Directors on the Board, their attendance at Board meetings during the year and at the last Annual General Meeting, the number of Directorships and Committee memberships held by them in other companies and the names of the listed entities where the person is a director and the category of directorship are given below:

Name	Category	B Me atte di 20	o. of oard eetings ended uring 19-20	Whether attended AGM held on 23 <sup>rd</sup> Sept., 2019	Directo in c comp	. of orships other oanies	No. of Committ position h in othe companie	ee ield r es	Names of listed companies where Director 3	No. of shares held as on 1 <sup>st</sup> March 2020
		Held	Attended		Chairman	/Member	Chairman/Me	ember		
Dr.Pranabananda Bharali Chairman	Non-executive	4	2	No	-	-	-	-	-	-
Mr.Abhijit Barooah Managing Director	Promoter Executive	4	4	Yes	1	6	-	-	-	1586600
Mrs.Anamika Chowdhary	Promoter Non-executive	4	4	Yes	1	3	-	-	-	285700
Mr.HarendraNathDas,IAS(Rtd) (Upto 11/08/2019)	Non-executive*	1	-	No	-	-	-	-	-	-
Mr. Nitin Ch. Baruah	Non-executive	4	4	Yes	-	-	-	-	-	1000
Mr. George Chacko (W.e.f. 13/02/2020)	Non-executive*	-	-	No	-	1	-	-	-	500
Dr. Munindra Kakati	Non-executive Independent	4	3	No	-	-	-	-	-	-
Mr. Swapan Kr. Handique	Non-executive Independent	4	4	Yes	-	1	-	-	-	-
CA Rajkamal Bhuyan	Non-executive Independent	4	4	Yes	-	6	-	1	B&A Ltd	l
Mr. Dipak Kr. Deka	Non-executive FI Nominee	4	2	No	-	4	-	-	-	-

\* During the year 2019-20, there was no change in the Board of Directors except that Mr. George Chacko was appointed w.e.f. 13/02/2020 as Director in casual vacancy caused by the resignation of Mr. Harendra Nath Das,(IAS Retd.) w.e.f. 12/08/2019.

Four Board Meetings were held during 2019-20 on: 30<sup>th</sup> May, 2019; 13<sup>th</sup> Aug., 2019; 9<sup>th</sup> Nov., 2019; and 13<sup>th</sup> Feb.,2020. Separate meeting of the Independent Directors and familiarization programmes were held. The details regarding the independent directors including their terms of appointment and details of familiarization programmes imparted are disclosed in the Company's website: www.premiercryogenics.com

Mrs. Anamika Chowdhary, Director is the sister of Mr. Abhijit Barooah, Managing Director. None of the other directors of the Company are related to any other director on the Board.

The Board of Directors have identified the following skills/expertise/competence as required in the context of its business and sector for it to function effectively, which are also available with the Board :

i) Technical/Engineering skills and expertise in the oil & gas, power, and construction sector;

ii) Management and administrative skills and expertise in medium and large organizations;

iii) Marketing skills, expertise and competence in the oil & gas business

iv) Finance, Banking and Capital Market

v) Regulatory expertise and competence

Each of the Directors of the Company has wide experience and expertise in the respective fields with adequate professional and academic qualifications and thus the skills, expertise and competence identified are actually available with the Board.

The Independent Directors have given declaration that they meet the criteria of independence and that they have registered in the data base of Independent Directors maintained by the Indian Institute of Corporate Affairs, Government of India for a period of 5 (five) years as per the statutory provisions. In the opinion of the Board, the Independent Directors fulfill the conditions specified in the Companies Act, 2013 and the SEBI (Listing Obligations and Disclosure Requirement) Regulations, 2015 and are independent of the management. None of the Independent Directors of the Company have resigned before the expiry of their tenure.

#### **3. AUDIT COMMITTEE**

The Company has an Audit Committee comprising:

Names of Members	Category	No. of Meetings attended during the year 2019-20 Held / Attended			
CA Rajkamal Bhuyan, Chairman	Independent	4 4			
Mr. Swapan Kr. Handique, Member	Independent	4 4			
Mr. Nitin Ch. Baruah, Member	Non-executive	4 4			

The powers and role of the Committee include the areas prescribed under Regulation 18 of the SEBI (Listing Obligations and Disclosure Requirements) Regulations, 2015. The broad terms of reference of the Audit Committee are as under:

i) To oversee the company's financial reporting process and the disclosure of its financial information to ensure that the financial statement is correct, sufficient and credible.

ii) To recommend for appointment, remuneration and the terms of appointment of auditor of the company and approval of payment to statutory auditors for any other services rendered by the statutory auditors.

iii) To review with the management, the annual financial statements and auditor's report and the quarterly financial statements before submission to the Board for approval.

iv) To review with the management, the statement of uses / application of funds raised through issue and making appropriate recommendation to the Board;

v) To review the performance and effectiveness of audit process, adequacy of internal control systems internal audit functions, evaluation of internal financial controls, risk management systems, etc.

The Chairman of the Committee, CA Rajkamal Bhuyan was present at the AGM held on 23rd September, 2019.

The Committee meetings are attended interalia by the Managing Director, Internal Auditor and Chief Financial Officer. The Company Secretary acts as Secretary of the Committee. Four Audit Committee Meetings were held during 2019-20 on: 30<sup>th</sup> May, 2019; 13<sup>th</sup> Aug., 2019; 9<sup>th</sup> Nov., 2019; and 13<sup>th</sup> Feb., 2020.

## 4. NOMINATION AND REMUNERATION COMMITTEE

The Company has a Nomination and Remuneration Committee comprising:

Names of Members	Category	No. of Meetings attended during the year 2019-20
Mr. Swapan Kr. Handique , Chairman	Independent	Held / Attended 3 3
Dr. Munnindra Kakati, Member	Independent	3 3
Mr.Harendra Nath Das, IAS(Rtd.), Member(Upto 11/8/20	019) Non-Executive	1 -
Mr. George Chacko, Member (W.e.f. 13/02/2020)	Non-Executive	

The broad terms of reference of the Committee include formulation of criteria for appointment and recommendation for remuneration of directors, KMPs and other employees; evaluation of performance of the independent directors and of the Board; devising policy on Board diversity, etc. Meetings of this Committee are held as and when necessary. During the year 2019-20, three meetings of the Committee were held on: 30<sup>th</sup> May,2019, 9<sup>th</sup> Nov.,2019 and 10<sup>th</sup> Feb.,2020. The Committee is guided by the Nomination and remuneration policy of the Company which is disclosed in the Company's website: www.premiercryogenics.com.

The Company has well established performance evaluation criteria for Independent Directors as laid down by the Board, taking into consideration the provisions of the Companies Act, 2013 and the SEBI (Listing Obligations and Disclosure Requirements) Regulations, 2015 and the policy guidelines. The Evaluation of the performance of the Independent Directors are made considering the performance of the specific duties and obligations of the individual directors, their participation and contributions in the Board and Committee meetings, familiarization programmes attended, adherence to Company's codes and policies, and their relevant inputs in the overall decision making process having regard to their qualifications, experience and expertise in the respective fields.

## 5. REMUNERATION OF DIRECTORS

The Company does not pay any remuneration other than sitting fees and conveyance to its Independent and other Non-executive directors for attending meetings of the Board and Committees. Remuneration of Managing Director was fixed within the permissible limits prescribed under Schedule V to the Companies Act, 2013 and fixed under an agreement between the company and such director. The period of contract with the Managing Director is for 5 years w.e.f. 6.10.2015 to 5.10 2020 and notice period of six months have been specified. Details of remuneration to the Directors during 2019-20 are as under: (in  $\overline{\mathbf{x}}$ )

Name of Directors	Whether Executive or Non- executive	Salary	Benefits	Commission	Sitting Fees	Conveyance
Dr. Pranabananda Bharali	Non- executive	-	-	-	7,000.00	1,500.00
Mr. Abhijit Barooah Managing Director	Executive	21,51,600	3,60,000	2,97,434	-	-
Mrs. Anamika Chowdhary	Non- executive	-	-	-	17,500.00	3,500.00
Mr. Harendra Nath Das (Upto 11/08/2019)	Non- executive	-	-	-	2,500.00	500.00
Mr. Nitin Ch. Baruah	Non- executive	-	-	-	20,000.00	2,000.00
Mr. George Chacko (W.e.f. 13/02/2020)	Non-executive	-	-	-	-	-
Dr. Munindra Kakati	Non- executive	-	-	-	15,000.00	3,000.00
Mr. Swapan Kr. Handique	Non- executive	-	-	-	42,500.00	5,500.00
CA Rajkamal Bhuyan	Non- executive	-	-	-	20,000.00	2,000.00
Mr. Dipak Kr. Deka AIDC Nominee	Non- executive	-	-	-	5,000.00	1,000.00

Note: Sitting fees paid to Nominee Director is to their financial institution.

#### 6. STAKEHOLDERS RELATIONSHIP COMMITTEE

The Company has a 'Stakeholders Relationship Committee' comprising:

Names of Members	Category	No. of Meetings attended during the year 2019-20 Held / Attended
Dr. Pranabananda Bharali, Chairman (Upto 12/08/2019)	Non-executive	1 1
Mr. Swapan Kr. Handique, Chairman (W.e.f. 13/08/2019)	Non-executive Independent	2 2
Mr. Abhijit Barooah, Member	Executive	3 3
Mrs. Anamika Chowdhary, Member	Non-executive	3 3

Three meetings of the Committee were held on 20<sup>th</sup> June,2019, 30<sup>th</sup> Sept.,2019 and 10<sup>th</sup> Jan.,2020. The Committee specifically looks into the mechanism of redressal of grievances of shareholders and considers and resolves the grievances of the security holders including complaints related to transfer of shares, non-receipt of annual report and non-receipt of declared dividends. It also oversees the performance of the Registrar & Transfer Agent (RTA), and recommend measures to improve the level of investor services.

The Company has designated Mr. Anjan Talukdar, Company Secretary as the 'Compliance Officer' of the Company in compliance with the Listing Regulations.

Number of Shareholders complains received during the year	:	Nil
Number not solved to the satisfaction of the Shareholders	:	Nil
Number of pending share transfers	:	Nil

### 7. GENERAL BODY MEETINGS

Location and time for last 3 AGMs and EGMs held in last 3 years were:

Year AGM/EGM		Location	Date	Time	
2016-17 EGM		Regd. Office: 136, Maniram Dewan Road, Chandmari, Guwahati – 781 003	30.03.2017	10:30 A.M.	
2016-17	AGM	-do-	28.08.2017	10:30 A.M.	
2017-18	AGM	-do-	28.09.2018	10:30 A.M.	
2018-19	AGM	-do-	23.09.2019	10:30 A.M.	

Special resolutions were passed in the EGM held on 30.03.2017 and AGM held on 23.09.2019 mentioned above. No such resolutions were required to be passed through postal ballot. Special resolution is proposed at the forthcoming AGM but no such resolution is proposed or required to be conducted through postal ballot.

## 8. MEANS OF COMMUNICATION

Half yearly report sent to each household of Shareholders	:	No
Quarterly results	:	The quarterly results as approved and taken on record by the Board of Directors of the Company within the statutory period after close of relevant quarter are sent forthwith to Stock Exchanges and published in the prescribed proforma.
Which Newspaper normally published in	:	Financial Express (English) North East Times (English) Dainandin Barta (Assamese)
Any website where displayed	:	www.premiercryogenics.com
Whether it also displays official news releases	:	No
Whether presentation made to institutional investors or to analyst	:	Yes, if any request is received
Whether Management Discussion and Analysis Report is a part of Annual Report or not	:	Yes

In view of the Covid-19 pandemic and pursuant to the circulars issued by the Ministry of Corporate Affairs, Govt. of India and the earlier announcements relating to green initiatives, all documents like Notice of general meetings, audited financial statements, Directors' and Auditors' report, etc. will be sent to the members in electronic form by e-mail. Members are requested to register/update their e-mail addresses with the Company or with the Registrar and Transfer Agent (RTA) of the Company. Members holding shares in dematerialized form are requested to register/update their e-mail addresses with their concerned Depository Participant.

#### 9. GENERAL SHAREHOLDER INFORMATION

i) Annual General Meeting	
- Date and time	: 28 <sup>th</sup> September, 2020 at 3:30 P.M.(IST)
- Venue	: Through Video Conferencing (VC)/ Other Audio.
	Visual Means (OAVM)
ii) Financial Calendar: (tentative)	
- Annual General Meeting	: 28 <sup>th</sup> September, 2020
- Results for quarter ending	
June 30 <sup>th</sup> 2020	: 2 <sup>nd</sup> week of September, 2020
Sept., 30 <sup>th</sup> 2020	: 2 <sup>nd</sup> week of November, 2020
Dec. 31 <sup>st,</sup> 2020	: 2 <sup>nd</sup> week of February, 2021
- Results for year ending	
March 31 <sup>st</sup> 2021	: 4 <sup>th</sup> week of May, 2021
iii) Date of book closure	: 22 <sup>nd</sup> September, 2020 to 28 <sup>th</sup> September, 2020
iv) Dividend payment date	: on or after 28 <sup>th</sup> September, 2020
v) Listing on Stock Exchanges	: The Calcutta Stock Exchange Ltd.
	7, Lyons Range, Kolkata – 700 001
Note: Annual Listing fees for the year 2019-20 has been	en paid to the aforesaid Stock Exchange.
vi) Stock Code: Calcutta Stock Exchange Ltd.	: (physical form): 26194
	(demat form): 10026194

vii) Stock market data:

Month	High	Low
April, 2019 - March, 2020	Nil	Nil
Note: No shares of the company were reported to be trade	ed in any Stock Ex	schange during the year.
viii) Share Price Performance in comparison to broad based indices-BSE Sensex, CRISIL Index, etc.	: Nil	
ix) Reason for securities suspended from trading, if any		spension of securities and its revocation ar are explained in the Directors report.
x) Registrar and Share Transfer Agent for both physical and electronic shares	3A, Auckland	ologies (P) Ltd. 1 Place, 7 <sup>th</sup> Floor, A & 7B, Kolkata – 700 001

xii) Distribution of Shareholding

#### xi) Share transfer system

## : Share transfers can be done only through the Demat route and no physical transfers are carried out w.e.f. 1<sup>st</sup> April, 2019.

Note: Transfer of Shares Compulsorily in Demat Mode: As per amended Regulation 40(1) of the SEBI (Listing Obligations and Disclosure Requirements) Regulations, 2015 amended vide SEBI Notification No. SEBI/LAD- NRO/GN/2018/24 dated June 8, 2018, please note that effective from December 5, 2018 (extended to April 1, 2019); securities of the listed companies can be transferred (except in case of transmission or transposition) only in the dematerialized form.

: 31<sup>st</sup> March, 2020

#### No. of Category % of No. of % of Shareholders Shareholders Shares Shares Individual 460 97.046 27,65,468 56.164 FI(s) Corporate 11 2.321 21.48.532 43.635 FIIs NRI/OCB 3 0.633 9,900 0.201 Mutual Fund GDR's ----Total 474 100.000 49,23,900 100.000 No. of Equity No. of % of No. of % of Shareholders Shares held Shareholders Shares Shares 500 252 53.1646 1,07,768 2.1887 1 134 501 1,000 28 2700 1.21.700 2 4716 \_ 1,001 5,000 63 13.2911 1,49,700 3.0403 0.9592 5,001 10,000 6 1.2658 47,232 10,001 50,000 7 1.4768 2,47,100 5.0184 \_ 2 50,001 -1,00,000 0.4219 1.54.100 3.1296 1,00,001 - & above 10 2.1097 40,96,300 83.1922 474 100.0000 49.23,900 100.0000 Total

Note: The authorized and paid-up share capital of the Company is ₹ 6 crore and ₹4.92 crore respectively.

xiii) Investor's services: Complains received during the year

Nature of complains	2019-20		2018-19	
	Received	Cleared	Received	Cleared
Relating to transfer, transmission,		2.711		
Non-receipt of dividend, demat queries etc.	Nil	Nil	Nil	Nil

Note: No complains were received. The Company voluntarily resolved about 20 cases relating to non-receipt of dividend.

The Company is availing NECS facility to distribute dividend to those shareholders who have opted for it and to those shareholders who have dematerialized their shares as per details furnished by the depositories.

xiv) Dematerialisation of Shareholding and Liquidity
The Company has made arrangements with National Securities Depository Ltd. (NSDL) as well as Central Depository Services Ltd. (CDSL)for demat facility as per notification issued by SEBI. As on 31.03 2020 there are 43,08,400 equity shares of the Company dematerialized which is 87.50% of the Company's share capital. Code No. allotted by NSDL/CDSL :- (ISIN) INE101F01017
Xil

- xvi) Commodity price risk or foreign exchange risk and hedging activities
- : The Company's products are sold in the domestic market at contract price. None of the products are sold through the commodity exchange. All the inputs are also indigenously available. Due to the above no foreign exchange risk is anticipated. As the Company does not have any material exposure of any commodity no hedging activity was considered necessary.

xvii) Plant Location	:		Lokhra Road, Saukuchi, Guwahati – 781034, Assam and Gandhalibebejia, Samaguri, Nagaon–782140 Assam
xviii) Address for Correspon	ndence	:	Premier Cryogenics Ltd. 136, Maniram Dewan Road, Chandmari, Guwahati – 781 003 Ph. No. 0361-266 0192-93
xix) Shareholders quarries:	Premier Cryogenics Ltd. 136, Maniram Dewan Road Chandmari, Guwahati – 781 003 Ph. No. 0361-266 0192/93 Fax No. 0361-266 1787 Email: a.talukdar@premiercryogen	ics	Quarries may also be made to: Senior Manager (Systems) Niche Technologies (P) Ltd. 3A, Auckland Place,7 <sup>th</sup> Fl. Room No.7A&7B Kolkata – 700 017 Ph. No. 033-2280 6616/17/18 s.com Fax No. 033-2280-6619 Email: nichetechpl@nichetechpl.com

## 10. OTHER DISCLOSURES

Disclosure on materially significant related party transactions, i.e., transactions of the Company of material nature with its Promoters, Directors or the management, their subsidiaries or relatives, etc. that may have potential conflict with the interest of the Company at large.

Details of non-compliance by the Company, penalties, stricture imposed on the Company by Stock Exchange or SEBI or by any Statutory Authority or any matter related to Capital Market during last 3 years.

Details of establishment of vigil mechanism, whistle blower policy, and affirmation that no personnel has been denied access to the audit committee.

Details of compliance with mandatory requirements and adoption of the non-mandatory requirements.

Web link where policy for determining "material" subsidiaries and policy for dealing with related party transactions are disclosed.

Disclosure of commodity price risks and commodity hedging activities.

Disclosure in relation to the Sexual Harassment of Women at Workplace (Prevention, Prohibition and Redressal) Act, 2013

Non-compliance of any requirement of corporate governance report of sub-paras (2) to (10) above

- : No such transaction was reported during the year. Related party transactions are disclosed in the notes on accounts to the audited annual accounts and also in prescribed Form AOC-2 annexed to the Board's report.
- : During the year, the Company complied with all the applicable statutory requirements and had also resubmitted to the Exchange some of the compliance documents which were not received by them earlier. The Exchange on 30/09/2019 revoked the earlier suspension w.e.f. 01/10/2019
- : The details of establishment of vigil mechanism and whistle blower policy has been given in the Corporate policies and reports section of this report. It is hereby affirmed that no personnel has been denied access to the audit committee.
- The details of compliances are given below in this Corporate Governance report.
- : The policy for determining "material" subsidiary and policy for dealing with related party transactions are disclosed in the Company's website: www.premiercryogenics.com
- : Disclosed under Item No.9 (xvi) above.
- : The Company had constituted an Internal Complaints Committee as per the provisions of the Act. No sexual harassment complaint was reported to have been received by the Company earlier and during the year 2018-19. The same has also been disclosed in the Boards' report.
- : The Company had complied with all the requirement of corporate governance report of sub-paras (2) to (10) above which were applicable during the year.

Disclosure of the extent to which the discretionary requirements as specified in Part E of Schedule II have been adopted:

- The Company's Chairperson is Non-executive and is not maintaining Chairperson's office at the Company's expenses.

The Company reimburses expenses incurred in performance of his duties.

- The Company discloses the quarterly and half yearly financial results as per the Listing regulations and no separate half yearly declaration of financial performance is sent to each household of shareholder.

-There is no modified opinion in audit report.

-The Internal Auditor reports directly to the Audit Committee.

The Disclosures of the compliance with Corporate Governance requirements specified in Regulation 17 to 27 and Regulation 46(2) clauses (b) to (i)

Sl. No.	Particulars	Regulations	Brief Description of the Regulations	Compliance Status (Yes/No/N.A.)
1.	Board of Directors	17(1)	Composition of Board	Yes
		17(2)	Meeting of Board of Directors	Yes
		17(3)	Review of Compliance Reports	Yes
		17(4)	Plans for orderly succession of appointments	Yes, as and when
				applicable
		17(5)	Code of Conduct	Yes
		17(6)	Fees/Compensation	Yes
		17(7)	Minimum information to be placed before the Board	Yes
		17(8)	Compliance Certificate	Yes
		17(9)	Risk Assessment & Management	Yes
		17(10)	Performance Evaluation	Yes
2.	Audit Committee	18(1)	Composition of the Audit Committee & Presence of the Chairman at the Annual General Meeting	Yes
		18(2)	Meeting of Audit Committee	Yes
		18(3)	Role of the Committee and Review of Information by the Committee	Yes
3.	Nomination and Remuneration Committee	ation and Remuneration 19(1)&(2) Composition of Nomination and		Yes
		19(3)	Presence of the Chairman of the Committee at the Annual General Meeting	Yes
		19(4)	Role of the Committee	Yes
4.	Stakeholders Relationship Committee	20(1),(2)&(3)	Composition of Stakeholders Relationship Committee	Yes
		20(4)	Role of the Committee	Yes
5.	Risk Management Committee	21(1),(2)&(3)	Composition of Risk Management Committee	N.A.
		21(4)	Role of the Committee	N.A.
6.	Vigil Mechanism	22	Formulation of Vigil Mechanism for Directors and Employees	Yes
7.	Related Party Transaction	23(1),(5),(6),(7)&(8)	Policy for Related Party Transaction	Yes
		23(2)&(3)	Approval including omnibus approval of Audit Committee for all Related Party Transactions and review of transaction by the Committee	Yes
		23(4)	Approval for Material Related Party Transactions	N.A.
8.	Subsidiaries of the Company	24(1)	Composition of Board of Directors of Unlisted Material Subsidiary* *(There is no material subsidiary as per the threshold laid down under the Listing Regulations)	Yes
		24(2),(3),(4),(5)&(6)	Other Corporate Governance requirements with respect to Subsidiary including Material Subsidiary of listed entity	Yes
9.	Obligations with respect to	25(1)&(2)	Maximum Directorship and tenure	Yes
	Independent Directors	25(3)	Meeting of Independent Directors	Yes
		25(4)	Review of Performance by the Independent Directors	Yes

		25(7)	Familiarisation of Independent Directors	Yes
10.	Obligations with respect to Directors and Senior	26(1)&(2)	Memberships & Chairmanship in Committees	Yes
	Management	26(3)	Affirmation with compliance to code of conduct from members of Board of Directors and Senior Management Personnel	Yes
		26(4)	Disclosure of shareholding by Non- Executive Directors	Yes
		26(5)	Disclosure by Senior Management about potential conflicts of Interest	Yes
11.	Other Corporate Governance Requirements	27(1)	Compliance of Discretionary Requirements	Yes, to the extent mentioned above
		27(2)	Filing of Quarterly Compliance Report on Corporate Governance	Yes
12.	Disclosure on Website of the Comopany	46(2)(b)	Terms and conditions of appointment of Independent Directors	Yes
		46(2)(c)	Composition of various committees of Board of Directors	Yes
	-	46(2)(d)	Code of Conduct of Board of Directors and Senior Management Personnel	Yes
	-	46(2)(e)	Details of establishment of Vigil Mechanism / Whistle Blower policy	Yes
		46(2)(f)	Criteria of making payment to Non- Executive Directors	Yes
		46(2)(g)	Policy on dealing with Related Party Transactions	Yes
		46(2)(h)	Policy for determining Material Subsidiaries	Yes
		46(2)(i)	Details of familiarization programmes imparted to Independent Directors	Yes

Disclosures with respect to demat suspense account/ unclaimed suspense account:

In terms of Regulation 34(3) read with Schedule V of the Listing Regulations, there were no shares in the demat suspense account/ unclaimed suspense account.

Transfer of Unclaimed Dividend/ Shares:

Pursuant to the provisions of Section 124(5) of the Companies Act, 2013, the dividend which remains unpaid/ unclaimed for a period of seven years has been transferred to the Investor Education and Protection Fund (IEPF).

In terms of Section 124(6) of the Companies Act, 2013 read with Rule 6 of the Investor Education and Protection Fund Authority (Accounting, Audit, Transfer and Refund) Rules, 2016 (IEPF Rules) shares on which dividend has not been paid or claimed by a shareholder for a period of seven consecutive years or more has been credited to the Demat Account of the IEPF Authority unless communication has been received from such shareholder before the said transfer.

In view of the aforesaid provisions relating to transfer of unclaimed dividend/ shares to the IEPF Authority, shareholders, in their own interest are requested to regularly claim the dividends declared by the Company. Details of the unclaimed dividend are available in the Company's website: www.premiercryogenics.com.

## **CORPORATE POLICIES AND REPORTS**

In accordance with the provisions of the Companies Act, 2013, the Stock Exchange Listing Agreement and the SEBI (Listing Obligations and Disclosure Requirements) Regulations, 2015, the Company adopted a Whistle Blower policy as a part of vigil mechanism, policy for managing risks, policy for Nomination and Remuneration, code for dealing in share and fair conduct; dealing with related party transactions, policy for determining material subsidiary, Corporate Social Responsibility policy, Documents preservation policy and a Code of conduct for the Company. Disclosure about the Company's policies and reports are given below:

## Whistle Blower Policy

The Company has adopted a Whistle Blower Policy as a part of vigil mechanism to provide the Directors and employees in senior management of the Company with a mechanism to bring to the attention of the management any issue which is perceived to be in violation of or in conflict with the fundamental business principles and code of conduct of the Company. The policy provides for reporting such concerns through written communications to the Company and also makes provision for giving access to the Chairperson of the Audit Committee in appropriate and exceptional cases. Any case registered by the Company under the policy shall be subject to the review of the Audit Committee.

#### **Policy on Risk Management**

The Company has a Risk Management procedure based on its assessment of business risks generally and those specific to the industry. The policy on risk management has been formulated keeping in view the size of the Company and nature of its business and in line with the requirements of the Companies Act, 2013 and the Listing Regulations. It enables the Company to assess the risks identified through the business processes and functions, and address the same through mitigating actions in a systematic manner and on a continual basis. Some of the identified risks relate to competitive intensity and cost volatility. It takes into consideration a variety of risk factors such as market conditions, distribution and supply systems, geographical and social factors, financial, technical, legal and other compliance related factors. During the year, the Company faced the challenges of an economic slowdown due to the CAA agitation and Covid-19 pandemic. The Company took necessary measures to assess and mitigate the impact. It made special efforts to sustain operations with minimum manpower, social distancing and other precautionary measures with a view to cater to the demands and thereby

minimizing disruption of operation. The Company's Nitrogen/ Oxygen plants at Samaguri and Saukuchi in Assam were operational during the year. This ensured an increased production capacity to meet the market demand. The new technology plant at Samaguri had comparatively reduced power cost thereby reducing the unit cost of production. Having two operational plants also safeguards against the potential risk of a plant breakdown and continue with uninterrupted production as a risk management policy. The Company also carried out in-house plant maintenance and development of certain equipment parts as a measure for import substitution and hedging costs. These measures have enabled the Company to build a competitive advantage, thereby reducing the risk of sustainability in an otherwise volatile market condition. Efforts were also made for improvement in the control systems. The Company's internal control systems are commensurate with the size and nature of its business. These systems are reviewed periodically and recommendations by Audit Committee and Audit observations are taken into consideration for strengthening the risk management practices.

#### Nomination and Remuneration Policy

The Company has adopted a Nomination and Remuneration Policy pursuant to the provisions of the Companies Act, 2013 and the Listing Regulations. This policy has been formulated as a guide relating to appointment, remuneration, retirement and removal of Director(s), Key Managerial Personnel and Senior Management personnel. It interalia focuses on identifying and ascertaining the integrity, qualification, expertise and experience of the person for appointment. It also lays down the policy on Board diversity, criteria for selection, appointment, remuneration, retirement and removal of Directors and KMPs, the terms and tenure for the Managing Director/Whole-time director and the independent directors. The policy also serves as a guide for the review and evaluation of performance of the Board and of the individual directors. It also covers the senior management personnel and other employees of the Company.

#### Policy for dealing with related party transactions

As per requirements of the Companies Act, 2013 and Listing Regulations, the Company formulated a policy on Related party transactions to ensure that proper reporting, approval and disclosure processes are in place for the transactions between the Company and related parties. The policy deals with the review and approval of material related party transactions keeping in view the conflict of interest that may arise because of entering into these transactions. It guides in ascertaining the materiality of contracts or arrangements entered into by the Company with related parties in relation to the nature and size of the transactions and also those which are carried out in the ordinary course of business or relating to arm's length transactions, if any. The Related party transactions are placed before the Audit Committee for review and approval of the Board and Shareholders and disclosed as per provisions of the Companies Act, 2013, the rules thereunder and the Listing regulations.

#### Policy for determining material subsidiaries

As per Regulation 16(1)(c) of the SEBI (Listing Disclosure Obligations and Requirements) Regulations, 2015, the Company had formulated a policy for determining material subsidiaries, as may be required from time to time. The policy has been adopted to determine the material subsidiary(ies) of the Company upon identifying the same and to provide the governance framework for such subsidiary company(ies). It interalia defines the materiality of a subsidiary, representation on its board, role of the Company's Audit Committee relating to its subsidiary, role of the management, and disposal of the material subsidiary.

#### Code of fair disclosure and conduct

Pursuant to the SEBI Regulations on prohibition of insider trading, the Company has adopted the Code for fair disclosure and conduct to establish a mechanism to restrict insider trading in shares of the Company. The Code prohibits the Directors of the Company and other specified employees dealing in the securities of the Company on the basis of any unpublished price sensitive information, available to them by virtue of their position in the Company. The Code prevents misuse of any unpublished price sensitive information and prohibits any insider trading activity, in order to protect the interest of the shareholders of the Company.

#### **CSR** Policy

In accordance with the provisions of Section 135 of the Companies Act, 2013 read with Rule 3 of the Companies (Corporate Social Responsibility Policy) Rules, 2014 and Rule 9 of the Companies (Accounts) Rules, 2014, the Company constituted a CSR Committee and also adopted a policy on CSR. The Company's CSR policy is a guide for conducting its business with social responsibility and accountability. It lays down a systematic and dedicated approach towards implementing CSR projects or programmes for improving the quality of life of the people and society primarily in the areas in which it operates. It describes the focus areas and the methodology for implementation, governance, funding, monitoring and reporting the activities.

During the year 2019-20, the Company proposed to undertake CSR activities primarily in the areas of education for children in the primary and secondary levels and improving the facility of drinking water, sanitation, etc., Health care including preventive health care and in Disaster management including flood relief, etc. primarily in the districts of Kamrup/Kamrup(M) and Nagaon, Assam. Accordingly, during the year, the Company carried out the CSR activities and also proposes to continue CSR activities during the year 2020-21. As per the aforesaid provisions, a report on the CSR activities carried out during 2019-20 and those proposed for the year 2020-21 is annexed to the Board's report.

### **Document Preservation and Archival Policy**

In accordance with Regulation 9 of the SEBI Listing Regulations, the Company has framed a Policy for Preservation and Archival of Documents. The objective of the policy is to classify the documents of the Company, for determining their preservation period, into two categories: (a) documents whose preservation shall be permanent in nature; and (b) documents with preservation period of not less than eight years. The policy also acts as a guide for determining the period for retention and retrieval of commercial and legal records in accordance with the needs of the company, statutory and other legal requirements including various aspects of disposal/ destruction of the documents.

#### **Code of Conduct**

The Company had adopted a Code with the objective of conducting its business with responsibility, integrity and transparency. It is aimed for achieving excellence in all its dealings including standards of business conduct and is committed to attain the highest standards of Corporate Governance. In this direction, the Company strives to adhere to the highest ethical standards as well as in certain "core values" viz. transparency, fairness in dealings, honesty of purpose, quality all consciousness and customer satisfaction. The purpose of the Code is to ensure adherence to the core values and ethical standards in all its dealings both internal and external. The Code of Conduct is a tool in carrying out the Company's corporate responsibilities in a more effective manner. This code sets out broad policy for conduct of transactions both internal and external by the Company and by the Company's fellow Directors and Employees.

(The aforementioned policies and codes are available in the Company's website www.premiercryogenics.com.)

The Board of Directors Premier Cryogenics Ltd. M. D. Road, Chandmari, Guwahati – 3

## DECLARATION

Pursuant to the provisions of the Securities & Exchange Board of India (Listing Obligations and Disclosure Requirements) Regulations, 2015 relating to Corporate Governance, it is hereby declared that the members of the Board of Directors and senior management personnel of Premier Cryogenics Ltd. have affirmed compliance with the Code of Conduct of Board of Directors and senior management during the year ended 31<sup>st</sup> March, 2020.

Place: Guwahati Date: 31<sup>st</sup> July, 2020 Abhijit Barooah Managing Director

## **CERTIFICATE OF NON-DISQUALIFICATION OF DIRECTORS**

[Pursuant to Regulation 34(3) and Schedule V Para C clause (10)(i) of the SEBI (Listing Obligations and Disclosure Requirements) Regulations, 2015]

To,

The Members of PREMIER CRYOGENICS LTD. Maniram Dewan Road, Chandmari Guwahati-781003.

I/We have examined the relevant registers, records, forms, returns and disclosures received from the Directors of Premier Cryogenics Limited having CIN L24111AS1994PLC004051 and having registered office at Maniram Dewan Road, Chandmari, Guwahati-781003 (hereinafter referred to as 'the Company'), produced before me/us by the Company for the purpose of issuing this Certificate, in accordance with Regulation 34(3) read with Schedule V Para-C clause 10(i) of the Securities & Exchange Board of India (Listing Obligations and Disclosure Requirements) Regulations, 2015.

In my/our opinion and to the best of my/our information and according to the verifications (including Directors Identification Number (DIN) status at the portal www.mca.gov.in) as considered necessary and explanations furnished to me/us by the Company & its officers, I/We hereby certify that none of the Directors on the Board of the Company as stated below for the Financial Year ending on 31<sup>st</sup> March, 2020 have been debarred or disqualified from being appointed or continuing as Directors of companies by the Securities and Exchange Board of India, Ministry of Corporate Affairs, or any such other Statutory Authority except Mr.\_---(DIN\_----) who has been debarred/ disqualified by ----.

Sr. No.	Name of Director	DIN	Date of appointment in Company
1	Dr. Pranabananda Bharali, Director	00627151	06/10/1995
2	Mr. Abhijit Barooah, Managing Director	00287145	06/01/1994
3	Mrs. Anamika Chowdhary, Director	00287195	06/01/1994
4	Mr. HarendraNathDas,Director[upto12/08/2019]	03335231	17/12/2010
5	Mr. Nitin Ch. Baruah, Director	00220932	30/01/2009
6	Dr. Munindra Kakati, Director	01906144	29/10/2007
7	Mr.Swapan Kr Handique, Director	02537910	30/07/2014
8	CA Rajkamal Bhuyan, Director	00946477	30/07/2014
9	Mr. Dipak Kumar Deka, Nominee Director	01884905	15/05/2018
10	Mr. George Chacko (W.e.f. 13/2/2020)	08696541	13/02/2020

Ensuring the eligibility for the appointment/continuity of every Director on the Board is the responsibility of the management of the Company. Our responsibility is to express an opinion on these based on our verification. This certificate is neither an assurance as to the future viability of the Company nor of the efficiency or effectiveness with which the management has conducted the affairs of the Company.

Place: Guwahati Date : 31-07-2020 UDIN:F001824B000541814 Signature: Sd/-Name: Chandan Kr Dowerah Membership No.: FCS 1824 CP No.:785 Independent Auditor's Certificate on Compliance with the Conditions of Corporate Governance as per Provisions of Chapter IV of the Securities Exchange Board of India (Listing Obligations and Disclosure Requirements) Regulations, 2015 (As Amended)

## To the Members of

**Premier Cryogenics Limited** 

The Corporate Governance Report, prepared by Premier Cryogenics Limited ("the Company"), contains details as stipulated in Regulation 17 to 27 and clause (b) to (i) of regulation 46(2) and para C and D of Schedule V of Securities and Exchange Board of India (Listing Obligations and Disclosure Requirements) Regulations 2015, as amended ("the Listing Regulations") ('Applicable Criteria') with respect to Corporate Governance for the year ended 31<sup>st</sup> March 2020. This report is required by the Company for annual submission to Stock Exchange and to be sent to the shareholders of the Company.

#### Management's Responsibility

The preparation of the Corporate Governance Report is the responsibility of the Management of the Company including the preparation and maintenance of all relevant supporting records and documents. This responsibility also includes the design, implementation and maintenance of internal controls relevant to the preparation and presentation of the Corporate Governance Report.

The Management along with the Board of Directors are also responsible for ensuring that the Company complies with the conditions of Corporate Governance as stipulated in the Listing Regulations, issued by the Securities and Exchange Board of India.

#### Auditor's Responsibility

Our responsibility is to provide a reasonable assurance in the form of an opinion whether the Company has complied with the condition of Corporate Governance, as stipulated in the Listing Regulation.

We conducted our examination of the Corporate Governance Report in accordance with the Guidance Note on Reports or Certificates for Special Purposes and the Guidance Note on Certification of Corporate Governance, both issued by the Institute of Chartered Accountants of India ("ICAI"). The Guidance Note on Reports or Certificates for Special Purposes requires that we comply with the ethical requirements of the Code of Ethics issued by ICAI.

We have complied with the relevant applicable requirements of the Standard on Quality Control (SQC) 1, Quality Control for Firms that Perform Audits and Reviews of Historical Financial Information, and Other Assurance and Related Service Engagements.

The procedures selected depend on the auditor's judgement, including the assessment of the risks associated in compliance of the Corporate Governance Report with the applicable criteria. The procedures includes but not limited to verification of secretarial records and financial information of the Company and obtained necessary representations and declarations from directors including independent directors of the Company.

The procedures also include examining evidence supporting the particulars in the Corporate Governance Report on a test basis. Further, our scope of work under this report did not involve us performing audit tests for the purposes of expressing an opinion on the fairness or accuracy of any of the financial information or the financial statements of the Company taken as a whole.

#### Opinion

Based on the procedures performed by us as referred in paragraph 7 and 8 above and according to the information and explanations given to us, we are of the opinion that the Company has complied with the conditions of Corporate Governance as stipulated in the Listing Regulations, as applicable for the year ended 31<sup>st</sup> March 2020.

We state that such compliance is neither an assurance as to the future viability of the Company nor the efficiency or effectiveness with which the Management has conducted the affairs of the Company.

For Singhi & Co. Chartered Accountants

FRN: 302049E

Sd/-**CA Sandeep Khaitan** Partner Membership No. 058080

UDIN: 20058080AAAAAT9636

Place: Guwahati Date: 31.07.2020

## CERTIFICATE

Pursuant to the provisions of Regulation 17(8) of the SEBI (Listing Obligations and Disclosure Requirements) Regulations, 2015, read with Part B of Schedule II relating to Corporate Governance, we hereby certify that:

- (a) We have reviewed the financial statements and the cash flow statement for the year ended 31<sup>st</sup> March, 2019 and that to the best of our knowledge and belief:
  - (1) these statements do not contain any materially untrue statement or omit any material fact or contain statements that might be misleading;
  - (2) these statements together presents a true and fair view of the company's affairs and are in compliance with existing accounting standards, applicable laws and regulations.
- (b) There are, to the best of our knowledge and belief, no transactions entered into by the company during the year which are fraudulent, illegal or violative of the company's code of conduct.
- (c) We accept responsibility for establishing and maintaining internal controls for financial reporting and that we have evaluated the effectiveness of the internal control systems of the company pertaining to financial reporting and we have disclosed to the auditors and the Audit Committee, deficiencies in the design or operation of internal controls, if any, of which we are aware and the steps we have taken or propose to take to rectify these deficiencies.
- (d) We have indicated to the auditors and the Audit Committee-
  - (1) significant changes in internal control over financial reporting during the year;
  - (2) significant changes in accounting policies during the year and that the same have been disclosed in the notes to the financial statements; and
  - (3) instances of significant fraud of which we have become aware and the involvement therein, if any, of the management or an employee having a significant role in the company's internal control system over financial reporting.

Sd/-Sd/-Date : 31/07/2020Archana BaruahAbhijit BarooahPlace: GuwahatiChief Financial OfficerManaging Director

#### INDEPENDENT AUDITORS' REPORT

To,

#### The Members of Premier Cryogenics Limited

#### Report on the audit of the standalone financial statements

#### Opinion

We have audited the accompanying standalone financial statements of **Premier Cryogenics Limited** ("the Company"), which comprise the Balance Sheet as at**31<sup>st</sup> March 2020**, the Statement of Profit and Loss, the Statement of Other Comprehensive Income, the statement of cash flows and the Statement of Changes in Equity for the year then ended, and notes to the standalone Financial Statements, including a summary of significant accounting policies and other explanatory information.

In our opinion and to the best of our information and according to the explanations given to us, the aforesaid standalone Financial Statements give the information required by the Companies Act, 2013 ("the Act") in the manner so required and give a true and fair view in conformity with the accounting principles generally accepted in India, of the state of affairs of the Company as at March 31, 2020, its profits including other comprehensive income, its cash flows and the changes in equity for the year ended on that date.

#### **Basis for Opinion**

We conducted our audit of the Standalone Financial Statements in accordance with the Standards on Auditing (SAs) as specified under section 143 (10) of the Act, 2013. Our responsibilities under those Standards are further described in the Auditor's Responsibilities for the Audit of the Standalone Financial Statements section of our report. We are independent of the Company in accordance with the 'Code of Ethics' issued by the Institute of Chartered Accountants of India together with the ethical requirements that are relevant to our audit of the Standalone Financial Statements under the provisions of the Act and the rules thereunder, and we have fulfilled our other ethical responsibilities in accordance with these requirements and the code of ethics.

We believe that the audit evidence we have obtained is sufficient and appropriate to provide a basis for our opinion.

#### Key audit matters

Key audit matters are those matters that, in our professional judgement, were of most significance in our audit of the financial statements for the Financial Year ended 31<sup>st</sup> March 2020. These matters were addressed in the context of our audit of the financial statements as a whole, and in forming our opinion thereon, and we do not provide a separate opinion on these matters.

#### Information other than the Standalone Financial Statements and Auditors' Report thereon

The Company's Board of Directors is responsible for the preparation of the other information. The other information comprises the information included in the Board's Report including Annexures to Board's Report, Business Responsibility Report but does not include the Standalone Financial Statements and our Auditor's Report thereon.

Our opinion on the standalone financial statements does not cover the other information and we do not express any form of assurance conclusion thereon.

In connection with our audit of the standalone financial statements, our responsibility is to read the other information and, in doing so, consider whether the other information is materially inconsistent with the standalone financial statements or our knowledge obtained during the course of our audit or otherwise appears to be materially misstated. If, based on the work we have performed, we conclude that there is a material misstatement of this other information, we are required to report that fact. We have nothing to report in this regard.

## Management's responsibility for the standalone financial statements

The Company's Board of Directors are responsible for the matters stated in section 134(5) of the Act with respect to the preparation of these Standalone Financial Statements that give a true and fair view of the financial position, financial performance including other comprehensive income, cash flows and changes in equity of the Company in accordance with the accounting principles generally accepted in India, including the Indian Accounting Standards (Ind AS) specified under section 133 of the Act read with the Companies (Indian Accounting Standards) Rules, 2015, as amended. This responsibility also includes maintenance of adequate accounting records in accordance with the provisions of the Act for safeguarding of the assets of the Company and for preventing and detecting frauds and other irregularities; selection and application of appropriate accounting policies; making judgments and estimates that are reasonable and prudent; and design, implementation and maintenance of adequate internal financial controls, that were operating effectively for ensuring the accuracy and completeness of the accounting records, relevant to the preparation and presentation of the Standalone Financial Statements that give a true and fair view and are free from material misstatement, whether due to fraud or error.

In preparing the Standalone Financial Statements, management is responsible for assessing the Company's ability to continue as a going concern, disclosing, as applicable, matters related to going concern and using the going concern basis of accounting unless management either intends to liquidate the Company or to cease operations, or has no realistic alternative but to do so.

The Board of Directors are also responsible for overseeing the Company's financial reporting process.

#### Auditor's responsibilities for the audit of the standalone financial statements

Our objectives are to obtain reasonable assurance about whether the standalone financial statements as a whole are free from material misstatement, whether due to fraud or error, and to issue an auditor's report that includes our opinion. Reasonable assurance is a high level of assurance, but is not a guarantee that an audit conducted in accordance with SAs will always detect a material misstatement when it exists. Misstatements can arise from fraud or error and are considered material if, individually or in the aggregate, they could reasonably be expected to influence the economic decisions of users taken on the basis of these standalone financial statements.

As part of an audit in accordance with SAs, we exercise professional judgment and maintain professional skepticism throughout the audit. We also:

- Identify and assess the risks of material misstatement of the standalone financial statements, whether due to fraud or error, design and perform audit procedures responsive to those risks, and obtain audit evidence that is sufficient and appropriate to provide a basis for our opinion. The risk of not detecting a material misstatement resulting from fraud is higher than for one resulting from error, as fraud may involve collusion, forgery, intentional omissions, misrepresentations, or the override of internal control.
- Obtain an understanding of internal control relevant to the audit in order to design audit procedures that are appropriate in the circumstances. Under section 143(3)(i) of the Companies Act, 2013, we are also responsible for expressing our opinion on whether the company has adequate internal financial controls system in place and the operating effectiveness of such controls
- Evaluate the appropriateness of accounting policies used and the reasonableness of accounting estimates and related disclosures made by management.
- Conclude on the appropriateness of management's use of the going concern basis of accounting and, based on the audit evidence obtained, whether a material uncertainty exists related to events or conditions that may cast significant doubt on the Company's ability to continue as a going concern. If we conclude that a material uncertainty exists, we are required to draw attention in our auditor's report to the related disclosures in the standalone financial statements or, if such disclosures are inadequate, to modify our opinion. Our conclusions are based on the audit evidence obtained up to the date of our auditor's report. However, future events or conditions may cause the Company to cease to continue as a going concern.
- Evaluate the overall presentation, structure and content of the standalone financial statements, including the disclosures, and whether the standalone financial statements represent the underlying transactions and events in a manner that achieves fair presentation.

We communicate with those charged with governance regarding, among other matters, the planned scope and timing of the audit and significant audit findings, including any significant deficiencies in internal control that we identify during our audit.

We also provide those charged with governance with a statement that we have complied with relevant ethical requirements regarding independence, and to communicate with them all relationships and other matters that may reasonably be thought to bear on our independence, and where applicable, related safeguards. From the matters communicated with those charged with governance, we determine those matters that were of most significance in the audit of the standalone financial statements of the current period and are therefore the key audit matters. We describe these matters in our auditor's report unless law or regulation precludes public disclosure about the matter or when, in extremely rare circumstances, we determine that a matter should not be communicated in our report because the adverse consequences of doing so would reasonably be expected to outweigh the public interest benefits of such communication.

#### Report on other legal and regulatory requirements

As required by the Companies (Auditor's Report) Order, 2016 ("the Order"), issued by the Central Government of India in terms of sub-section (11) of section 143 of the Companies Act, 2013, we give in the Annexure "A", a statement on the matters specified in paragraphs 3 and 4 of the Order, to the extent applicable.

As required by Section 143(3) of the Act, we report that:

- a) We have sought and obtained all the information and explanations which to the best of our knowledge and belief were necessary for the purposes of our audit;
- b) In our opinion, proper books of account as required by law have been kept by the Company so far as it appears from our examination of those books;
- c) The balance sheet, the statement of profit and loss including Other Comprehensive Income, the Cash Flow Statement and the Statement of Changes in Equity dealt with by this report are in agreement with the books of account;
- d) In our opinion, the aforesaid standalone financial statements comply with the accounting standards specified under section 133 of the Act, read with Companies (Indian Accounting Standards) Rules, 2015, as amended;
- e) On the basis of the written representations received from the directors as on March 31, 2020 taken on record by the Board of Directors, none of the directors is disqualified as on March 31, 2020 from being appointed as a director in terms of Section 164 (2) of the Act;
- f) With respect to the adequacy of the internal financial controls over financial reporting of the Company with reference to these Standalone Financial Statements and operating effectiveness of such controls, refer to our separate report in Annexure "B" to this report;
- g) In our opinion, the managerial remuneration for the year ended 31<sup>st</sup> March, 2020 has been paid / provided by the Company to its directors in accordance with the provisions of Section 197 read with Schedule V to the Act; and

- With respect to the other matters to be included in the Auditor's Report in accordance with Rule 11 of the Companies (Audit and Auditors) Rules, 2014 as amended, in our opinion and to the best of our information and according to the explanations given to us;
  - a. The Company has disclosed the impact of pending litigation on its Financial position in its Standalone Ind AS Financial Statements, as referred to Note No. 37 (b) and 37 (c).
  - b. The Company has made provision, as required under the applicable law or accounting standards, for material foreseeable losses, if any, on long term contracts including derivative contracts; and
  - c. There has been no delay in transferring amounts, required to be transferred, to the Investor Education and Protection Fund by the Company.

For Singhi & Co.

Chartered Accountants FRN: 302049E

Sd/-CA Sandeep Khaitan Partner

M. No.: 058080

UDIN: 20058080AAAAAR4320

Place: Guwahati Date: 31.07.2020

#### <u>Annexure-A</u>

To the Independent Auditors' Report on the Standalone financial statements of Premier Cryogenics Limited

(Referred to paragraph 1, under 'Report on other legal and regulatory requirements' section of our Report of even date)(i) In respect of its fixed assets:

- a. The Company has maintained proper records showing full particulars, including quantitative details and situation of fixed assets.
- b. The Company has a regular programme of physical verification of its fixed assets by which fixed assets are verified in a phased manner. In accordance with this programme, fixed assets were verified during the year and no material discrepancies were observed on such verification. In our opinion, this periodicity of physical verification is reasonable having regard to the size of the company and nature of its assets.
- c. We have inspected the original title deeds of immovable properties of the company held as fixed assets which are in the custody of the Company. We have obtained third party confirmations in respect of immovable properties of the company held as fixed assets which are in the custody of third parties such as mortgages. Based on our audit procedures and the information and explanation received by us, we report that all title deeds of immovable properties of the company held as fixed assets are in the name of the Company. However, we express no opinion on the validity of the title of the Company to these properties.
- (ii) The Management has conducted physical verification in respect of finished goods, stores, spare parts and raw materials at reasonable intervals. No material discrepancies have been noticed on physical verification of stocks as compared to book records.
- (iii) According to the information and explanations given to us, the Company has not granted any loans, secured or unsecured to companies, firms, Limited Liability Partnerships or other parties covered in the register as maintained under Section 189 of the Act. Accordingly, the provisions of Clause 3(iii) (a), (b) and (c) of the Order are not applicable to the Company and hence not commented upon.
- (iv) In our opinion and according to the information and explanations given to us, provisions of section 185 and 186 of the Companies Act 2013 in respect of loans and investments made have been complied with by the Company.
- (v) According to the information and explanations given to us, the company has not accepted any deposits from the public. Therefore, the provisions of clause (v) of paragraph 3 of the order are not applicable to the company.
- (vi) We have broadly reviewed the books of account relating to materials, labour and other items of cost maintained by the Company pursuant to the Rules made by the Central Government for the maintenance of cost records under section 148 (1) of the Companies Act, 2013 and we are of the opinion that prima facie the prescribed accounts and records have been made and maintained.
- (vii) (a) According to the information and explanations given to us and on the basis of our examination of the records of the company, amounts deducted / accrued in the books of accounts in respect of undisputed statutory dues including Provident Fund, employees state insurance (ESI), Investor Education and Protection Fund, Income-tax, Tax deducted at sources, Tax collected at source, Professional Tax, Sales Tax, value added tax (VAT), Wealth Tax, Service Tax, Custom Duty, Excise Duty, Cess and other material statutory dues have been regularly deposited by the company with the appropriate authorities.

According to the information and explanations given to us, no undisputed amounts payable in respect of provident fund, Excise duty, income tax, sales tax, wealth tax, service tax, duty of customs, value added tax, cess and other material statutory dues were in arrears as at 31 March 2020 for a period of more than six months from the date they become payable.

b)Details of dues of Income Tax, Sales Tax, Service Tax, Value Added Tax, GST and cess which have not been deposited as at 31<sup>st</sup> March 2020 on account of dispute are given below:

Name o	of the Statute		Amount (Rs)	Forum where dispute is pending	
				Hon. Gauhati High Court	
Centra	Central Excise ActApr'10 to Apr'1122,93,920.00Hon. Gauhati High Court				
viii) Based on our audit procedures and on the information and explanations given by the Management, we are of the opinion that the Company has not defaulted in repayment of dues to a financial institution, Government, bank or debenture holders.					
ix)	According to the records of the Company, the company has not raised any monies by way of initial public offer or further public offer. The term loan availed by the Company were, prima facie, applied by the Company during the year for the purposes for which the loans were raised.				
x)	financial state report that no	ements and according to the information	tion and explar	eporting the true and fair view of the nations given by the management, we by the officer's and the employees' of	
xi)				nagement, the managerial remuneration on 197 read with Schedule V to the Act.	
xii)				benefit fund / society. Therefore, the pany and hence not commented upon.	
xiii)	In our opinion and according to the information and explanations given by the management, the company's transactions with the related parties are in compliance with section 177 and 188 of the Companies act 2013, wherever applicable and the details have been disclosed in the notes to the financial statements, as required by the applicable accounting standards.				
xiv)	According to the information and explanations given by the management and on an overall examination of the Balance sheet, the Company has not made preferential allotment during the year. Hence reporting under the clause (xiv) of paragraph 3 of the order is not applicable to the company.				
xv)	Based upon the audit procedures performed for the purpose of reporting the true and fair view of the financial statements and according to the information and explanations given by the management, the Company has not entered into any non-cash transactions with the directors or persons connected with them as referred to in section 192 of the Companies act 2013. Hence reporting under the clause (xv) of paragraph 3 of the order is not applicable to the company.				
xvi)					
For Singhi & Co. Chartered Accountants FRN: 302049E					
Sd/- CA Sandeep Khaitan Partner M. No. 058080					
UDIN: 20058080AAAAAR4320					
Place: Guwahati					

Place: Guwahati Date: 31.07.2020

Annexure-B to the Independent Auditor's Report of even date on the Standalone Financial Statement of Premier Cryogenics Limited

## Report on the Internal Financial Controls under Clause (i) of Sub Section 3 of Section 143 of the Companies Act, 2013 ("the Act")

We have audited the internal financial Controls over financial Reporting of **Premier Cryogenics Limited ("The Company")**, as of 31<sup>st</sup> March, 2020 in conjunction with our audit of the Standalone Financial Statements of the company for the year ended on that date.

#### Management's Responsibility for Internal Financial Controls:

The Company's Management is responsible for establishing and maintaining internal financial control; based on the internal control over financial reporting criteria established by the company considering the essential components of internal control stated in the Guidance Note on Audit of Internal Financial Controls over Financial Reporting (the "Guidance Note") issued by the Institute of Chartered Accountants of India. These responsibilities include the design, implementation and maintenance of adequate Internal Financial Controls that were operating effectively for ensuring the orderly and efficient conduct of its business, including adherence to the company's policies, the safeguarding of its assets, the prevention and detection of frauds and errors, the accuracy and completeness of the accounting records, and the timely preparation of reliable financial information , as required under the Companies Act, 2013.

#### Auditor's Responsibility

Our responsibility is to express an opinion on the Company's Internal Financial Controls over financial reporting with reference to these Standalone Financial Statements based on our audit. We conducted our audit in accordance with the Guidance Note and the Standards on Auditing as specified under section 143(10) of the Companies Act 2013, to the extent applicable to an audit of Internal Financial Controls and both issued by the Institute of Chartered Accountants of India. Those Standards and the Guidance Note requires that we comply with ethical requirements and plan and perform the audit to obtain reasonable assurance about whether adequate Internal Financial Controls over financial reporting with reference to these Standalone Financial Statements was established and maintained and if such controls operated effectively in all material respects.

Our audit involves performing procedures to obtain audit evidence about the adequacy of the Internal Financial Controls system over financial reporting with reference to these Standalone Financial Statements and their operating effectiveness. Our audit of Internal Financial Controls over Financial Reporting with reference to these Standalone Financial Statements included obtaining an understanding of Internal Financial Controls over financial reporting with reference to these Standalone Financial Statements included obtaining an understanding of Internal Financial Controls over financial reporting with reference to these Standalone Financial Statements, assessing the risk that a material weakness exists, and testing and evaluating the design and operating effectiveness of internal control based on the assessed risk. The procedures selected depend on the Auditors judgement, including the assessment of the risk of material misstatement of the financial statements, whether due to fraud or error.

We believe that the audit evidence we have obtained is sufficient and appropriate to provide a basis for our audit opinion on the Internal Financial Controls system over financial reporting with reference to these Standalone Financial Statements.

#### Meaning of Internal Financial Control over Financial Reporting

A Company's Internal Financial Controls system over financial reporting with reference to these Standalone Financial Statements is a process designed to provide reasonable assurance regarding the reliability of financial reporting and the preparation of financial statements for external purposes in accordance with generally accepted accounting principles. A company's Internal Financial Controls system over financial reporting with reference to these Standalone Financial Statements includes those policies and procedures that (1) pertain to the maintenance of records that, in reasonable detail, accurately and fairly reflect the transactions and dispositions of the assets of the company; (2) provide reasonable assurance that transactions are recorded as necessary to permit preparation of financial statements in accordance with generally accepted accounting principles, and that receipts and expenditures of the company are being made only in accordance with authorisations of management and directors of the company; and (3) provide reasonable assurance regarding prevention or timely detection of unauthorised acquisition, use, or disposition of the Company's assets that could have a material effect on the financial statements.

#### Inherent Limitations of Internal Financial Control over financial reporting

Because of the inherent limitations ofInternal Financial Controls over financial reporting with reference to these Standalone Financial Statements, including the possibility of collusion or improper management overrides of controls, material misstatement due to error or fraud may occur and not be detected. Also, projections of any evaluation of the Internal Financial Controls over financial reporting with reference to these Standalone Financial Statements to future periods are subjected to the risk that the Internal Financial Controls over financial reporting with reference to these Standalone Financial Statements may become inadequate because of changes in conditions, or that the degree of compliance with the policies or procedures may deteriorate.

#### Opinion

In our opinion, the Company has, in all material respects, an adequate Internal Financial Controls system over financial reporting with reference to these Standalone Financial Statements and such Internal Financial Controls over financial reporting with reference to these Standalone Financial Statements were operating effectively as at 31<sup>st</sup> March, 2020, based on the Internal Control over financial reporting criteria established by the Company considering the essential components of internal control stated in the Guidance Note on Audit of Internal Financial Controls over Financial Reporting issued by the Institute of Chartered Accountants of India.

#### For Singhi & Co.

Chartered Accountants FRN: 302049E

Sd/-**CA Sandeep Khaitan** Partner M. No. 058080

UDIN: 20058080AAAAAR4320

Place: Guwahati Date: 31.07.2020

## BALANCE SHEET AS AT 31<sup>ST</sup> MARCH, 2020

Particulars	Note No.	AS AT 31 <sup>ST</sup> MARCH, 2020 (Rupees)	AS AT 31 <sup>ST</sup> MARCH, 2019 (Rupees)
ASSETS	Note ING.	(Kupees)	(Rupees)
ASSE 15 1. Non-current assets			
a) Property, plant and equipment	3	42,10,53,714.00	45,48,55,287.00
b) Capital work-in-progress	3	-	14,20,013.00
c) Intangible assets	3	-	-
d) Investment in subsidiary	4	99,000.00	99,000.00
e) Financial Assets			
i) Investment	4	1,09,20,000.00	1,09,20,000.00
ii) Other financial assets	5	15,40,97,645.00	14,05,67,581.00
d) Other non-current assets	6	15,67,989.00	31,19,581.00
2. Current assets			
a) Inventories	7	3,02,74,016.00	5,58,66,064.00
b) Financial assets			
i) Investments	8	9,60,06,849.00	4,25,57,498.00
ii) Trade receivables	9	10,24,90,605.00	9,45,19,404.00
iii) Cash & cash equivalents	10	2,73,63,549.00	2,00,794.00
iv) Bank balance other than iii) abo		2,34,85,576.00	5,93,50,420.00
c) Other current assets	12	1,49,47,411.00	<u>4,03,86,397.00</u>
TOTAL ASSETS		88,23,06,354.00	90,39,62,039.00
EQUITY AND LIABILITIES			
Equity			
a) Equity share capital	13	5,00,66,640.00	5,00,66,640.00
b) Other equity	14	48,28,87,807.00	46,28,77,128.00
LIABILITIES			
1. Non-current liabilities			
a) Financial liabilities			
Borrowings	15	18,76,82,811.00	23,03,85,419.00
b) Provisions	16	27,89,437.00	34,44,059.00
c) Deferred tax liabilities (Net)	17	1,98,78,205.00	1,86,85,932.00
d) Other non-current liabilities	18	94,28,541.00	82,97,237.00
<b>2. Current liabilities</b> a) Financial liabilities			
i) Borrowings	19	5,33,66,720.00	4,94,45,181.00
ii) Trade payables	20	50,87,469.00	1,84,39,762.00
iii) Other current financial liabilities	21	4,58,17,388.00	4,11,77,842.00
b) Other current liabilities	22	1,88,04,577.00	1,71,94,324.00
c) Provisions	23	39,24,012.00	39,48,515.00
d) Current tax liabilities (Net)	24	25,72,748.00	
TOTAL EQUITY AND LIABILITIE	ES	88,23,06,354.00	<u>90,39,62,039.00</u>
See accompanying notes to the financial stat	ements		

See accompanying notes to the financial statements

Signed in terms of our report of even date **For Singhi & Co.** 

Chartered Accountants Firm Registration No. 302049E Sd/-CA Sandeep Khaitan Partner Membership No. 058080 Place: Guwahati Date: 31<sup>st</sup> July,2020 Chief Financial Officer

Sd/-ANJAN TALUKDAR Company Secretary For and on behalf of the Board

Sd/-ABHIJIT BAROOAH Managing Director

> Sd/-ANAMIKA CHOWDHARY Director

## STATEMENT OF PROFIT AND LOSS FOR THE YEAR ENDED 31<sup>ST</sup> MARCH, 2020

	Note No.	YEAR ENDED 31 <sup>ST</sup> MARCH'20 (Rupees)	YEAR ENDED 31 <sup>ST</sup> MARCH'19 (Rupees)
REVENUE			
Revenue from operations Other income <b>Total revenue</b>	25 26	45,46,97,239.00 <u>1,14,24,687.00</u> <u>46,61,21,926.00</u>	41,00,87,073.00 2,58,35,530.00 43,59,22,603.00
EXPENSES:			
Cost of materials consumed Purchases of stock-in-trade Changes in inventories of finished goods	27 28	3,83,41,871.00 1,60,37,161.00	4,25,04,400.00 43,31,133.00
work-in-progress and stock-in-trade	29	2,34,76,079.00	(2,55,16,239.00)
Employees benefits expenses	30	3,90,98,944.00	4,05,35,681.00
Finance cost	31	3,18,20,734.00	3,27,86,735.00
Depreciation and amortisation expenses	1&3	5,45,28,290.00	5,44,36,708.00
Other expenses Total expenses	32	$\frac{22,11,82,514.00}{42,44,85,593.00}$	<u>22,55,54,927.00</u> 37,46,33,345.00
Profit/(Loss) before exceptional items	and taxes	4,16,36,333.00	6,12,89,258.00
Exceptional items		-	•
Profit/(Loss) before tax		4,16,36,333.00	6,12,89,258.00
Tax expenses: (a)Current tax (b)Deferred tax		1,19,50,032.00 <u>11,92,273.00</u>	<b>1,25,67,132</b> .00 24,44,962.00
Total tax expenses		<u>1,31,42,305.00</u>	1,50,12,094.00
Profit/(Loss) for the period from continu Profit/(Loss) from discontinued operation	ns	ns <b>2,84,94,028.00</b>	4,62,77,164.00
Tax expenses of discontinued operations		_	-
Profit/(Loss) from discontinuing operation	ons (after tax		-
<b>Profit</b> /( <b>Loss</b> ) for the period after tax Other comprehensive income		2,84,94,028.00	4,62,77,164.00
<ul><li>(a) i) Items that will not be reclassified to</li><li>ii) Income tax relating to items that will</li></ul>			-
to profit or loss		-	-
(b) i) Items that will be reclassified to pr		-	-
<li>ii) Income tax relating to items that w to profit or loss</li>	The reclass	-	_
TOTAL COMPREHENSIVE INCOM	IE FOR TH	E YEAR 2,84,94,028.00	4,62,77,164.00
	-	)- , ,	, , , , , ,
Earnings per equity share		5 70	0.40
Basic and diluted earnings per share:		5.79	9.40
See accompanying notes to the financial state	ements		
Signed in terms of our report of even date		For a	nd on behalf of the Board
For Singhi & Co. Chartered Accountants Firm Registration No. 302049E Sd/- CA Sandeep Khaitan Partner			Sd/- BAROOAH Managing Director
Membership No. 058080Sd/-Place: GuwahatiARCHANA BADate: 31st July,2020Chief Financial			Sd/- JAMIKA CHOWDHARY Director

## CASH FLOW STATEMENT FOR THE YEAR ENDED ON 31<sup>ST</sup> MARCH' 2020

	Particulars	As at 31 <sup>st</sup> March, 2020	As at 31 <sup>st</sup> March, 2019
A.	CASH FLOW FROM OPERATING ACTIVITIES Net profit before tax as per Profit & Loss Account	4,16,36,333.00	6,12,89,258.00
	Add/(Less): Adjustments: Depreciation & Amortization Expenses	5,45,28,290.00	5,44,36,708.00
	Profit on Sale of Property	45,272.00	(2,209.00)
	Interest Income	(1,02,83,377.00)	(1,39,94,603.00)
	Other Non Operating Income	(3,48,532.00)	(1,07,69,928.00)
	Gain on Sale of Investments	(5,92,656.00)	(10,68,790.00)
	<b>Operating Profit before working capital changes</b> Adjustment for change in:	8,49,85,330.00	8,98,90,436.00
	(Increase)/Decrease in Trade Receivables	(79,71,201.00)	(1,39,26,207.00)
	(Increase)/Decrease in Other Current Assets & short term loans and advances.	5,10,31,034.00	(1,90,01,139.00)
	Increase/(Decrease) in Trade Payable & Current Liabilities	(77,81,619.00)	87,51,313.00
	Cash generated from Operations	12,02,63,544.00	6,57,14,403.00
	Direct Taxes Paid	<u>(1,07,37,411.00)</u>	(1,62,02,624.00)
	Net Cash Flow from operating activities	<u>10,95,26,133.00</u>	4,95,11,779.00
B.	CASH FLOW FROM INVESTING ACTIVITIES		
	Acquisition of Fixed Assets	(1,91,20,397.00)	(1,47,97,896.00)
	Investment in Capital Work-in-Progress	14,20,013.00	(49,702.00)
	(Increase)/Decrease in Non Current Assets	(1,35,30,064.00)	(1,28,29,323.00)
	(Increase)/Decrease in Investments	(5,34,49,351.00)	(1,95,86,177.00)
	Interest Income	1,02,83,377.00	1,39,94,603.00
	Gain on Sale of Investments	5,92,656.00	10,68,790.00
	Other Operating Revenue	3,48,532.00	1,07,69,928.00
		(7,34,55,234.00)	(2,14,29,777.00)
C.	CASH FLOW FROM FINANCING ACTIVITIES		
	Issue of Share Capital Share Premium Received	-	-
	Increase in Borrowing	(3,87,81,069.00)	(1,79,99,621.00)
	Dividend & Dividend Tax paid	(71,23,223.00)	(1,79,99,021.00) (71,11,545.00)
	Increase / Decrease in Other Non Current Liabilities	11,31,304.00	10,11,802.00
	increase / Decrease in Guiler 1 (on Current Enternices	(4,47,72,988.00)	(2,40,99,364.00)
	NET INCREASE / (DECREASE) IN CASH AND CASH		
	EQUIVALENTS (A+B+C)	(87,02,089.00)	39,82,638.00
	Cash and Cash Equivalents at the beginning of the year	5,95,51,214.00	5,55,68,576.00
	Cash and Cash Equivalents at the Closing of the year	5,08,49,125.00	<u>5,95,51,214.00</u>
		87,02,089.00	39,82,638.00

Notes referred to above form an integral part of Financial Statements

As per our Report of even date attached.

For Singhi & Co. Chartered Accountants Firm Registration No. 302049E Sd/-CA Sandeep Khaitan

Partner Membership No. 058080 Place: Guwahati Date: 31<sup>st</sup> July,2020

Sd/-ARCHANA BARUAH Chief Financial Officer Sd/-ANJAN TALUKDAR Company Secretary For and on behalf of the Board

Sd/-ABHIJIT BAROOAH Managing Director

> Sd/-ANAMIKA CHOWDHARY Director

## Notes to the Standalone Financial Statements for the year ended 31<sup>st</sup> March 2020

## I – Reconciliation

## Reconciliation of equity as at 31<sup>st</sup> March 2019

Particulars	Amount
Total equity (shareholder's fund) as per previous GAAP	<u>50,58,20,545</u>
Adjustments:	
Opening adjustment 01.04.2017	71,11,545
Dividend paid of FY 2017-18	(59,08,680)
Dividend Distribution Tax of FY 2017-18	(12,02,865)
Proposed Dividend Reversed	59,08,680
Dividend Distribution Tax Reversed	12,14,543
	71,23,223
Total Equity (Shareholder's Fund) as per previous GAAP	51,29,43,768

## **Reconciliation of equity as at 1 April 2018**

Particulars	Amount
Total equity (shareholder's fund) as per previous GAAP	47,03,02,096
Adjustments:	
Government Grant (Capital Reserve)	(2,58,29,743)
Amortisation of Govt Grant (Retained Earnings)	2,58,29,743
Proposed Dividend reversed	59,08,680
Dividend Distribution Tax reversed	12,02,865
	71,11,545
Total Equity (Shareholder's Fund) as per previous GAAP	47,74,13,641

## Notes to the financial statements for the year ended March 31, 2020

#### **1.Company Information**

Premier Cryogenics Limited (the 'Company') is a public limited company domiciled in India with its registered office at 136, Maniram Dewan Road, Chandmari, Guwahati 781 003. The Company is listed on the Calcutta Stock Exchange (CSE). The Company is a market leader in the Industrial/Medical Gases business comprising primarily of Oxygen, Nitrogen, Medical oxygen, Nitrous oxide, Dissolved Acetylene in the North East India. The Company has manufacturing facilities at Guwahati and Samaguri in Assam and sells primarily in Eastern India through independent distributors and direct sales.

#### 2. Basis of Preparation, Measurement and Significant Accounting Policies

#### 2.1 Basis of Preparation

These financial statements have been prepared in accordance with the Indian Accounting Standards (hereinafter referred to as the 'Ind AS') as notified by Ministry of Corporate Affairs pursuant to Section 133 of the Companies Act, 2013 read with Rule 3 of the Companies (Indian Accounting Standards) Rules, 2015 and Companies (Indian Accounting Standards) Amendment Rules, 2016.

The financial statements have been prepared on accrual and going concern basis. The accounting policies are applied consistently to all the periods presented in the financial statements. All assets and liabilities have been classified as current or non-current as per the Company's normal operating cycle and other criteria as set out in the Division II of Schedule III to the Companies Act, 2013. Based on the nature of products and the time between acquisition of assets for processing and their realisation in cash and cash equivalents, the Company has ascertained its operating cycle as 12 months for the purpose of current or non-current classification of assets and liabilities.

The financial statements are presented in INR, the functional currency of the Company. Items included in the financial statements of the Company are recorded using the currency of the primary economic environment in which the Company operates (the 'functional currency').

### 2.2 Basis of measurement

These financial statements are prepared under the historical cost convention unless otherwise indicated.

## 2.3 SIGNIFICANT ACCOUNTING POLICIES

### a) Property, plant and equipment

Property, Plant and Equipment are stated at cost, net of accumulated depreciation and accumulated impairment losses, if any. Such cost includes the cost of replacing part of the Plant and Equipment and borrowing costs for long-term construction projects if the recognition criteria are met. When significant parts of plant and equipment are required to be replaced at intervals, the Company depreciates them separately based on their specific useful lives. All repair and maintenance costs are recognised in profit or loss as incurred.

Property, plant and equipment which are not ready for intended use as on the date of Balance Sheet are disclosed as "Capital work-in-progress".

An item of Property, Plant and Equipment and any significant part initially recognised is derecognised upon disposal or when no future economic benefits are expected from its use or disposal. Any gain or loss arising on de-recognition of the asset (calculated as the difference between the net disposal proceeds and the carrying amount of the asset) is included in the income statement when the asset is derecognised.

Depreciation on Property, Plant and Equipment is provided based on useful life of the assets prescribed in Schedule II to the Companies Act, 2013. Depreciation methods, useful lives and residual values are reviewed periodically, including at each financial year end and adjusted prospectively, if appropriate.

#### b) Intangible assets

Intangible Assets are stated at cost of acquisition net of recoverable taxes less accumulated amortisation/depletion and impairment loss, if any. The cost comprises purchase price, borrowing costs, and any cost directly attributable to bringing the asset to its working condition for the intended use and net charges on foreign exchange contracts and adjustments arising from exchange rate variations attributable to the intangible assets.

Gains or losses arising from derecognition of an intangible asset are measured as the difference between the net disposal proceeds and the carrying amount of the asset and are recognised in the Statement of Profit or Loss when the asset is derecognised.

Intangible assets comprising of Software are amortised over the period of 5 years.

### c) Current versus non-current classification

- The Company presents assets and liabilities in the balance sheet bases on current/non-current classification.
- . Expected to be realised or intended to be sold or consumed in the normal operating cycle;
- . Held primarily for the purpose of trading;
- . Expected to be realised within twelve months after the reporting period ; or

. Cash or cash equivalent unless restricted from being exchanged or used to settle a liability for at least twelve months after the reporting period.

All other assets are classified as non-current.

A liability is current when :

- . It is expected to be settled in the nornal operating cycle ;
- . It is held primarily for the purpose of trading ;
- . It is due to be settled within twelve months after the reporting period ; or
- . There is no unconditional right to defer the settlement of the liability for at least twelve months
- after the reporting period.

All other liabilities are classified as non-current.

#### d) Inventories

Inventories are valued at lower of cost or net realisable value. Cost is determined on weighted average basis. Cost of inventories comprises all costs of purchase, duties and taxes (other than those subsequently recoverable from tax authorities) and all other costs incurred in bringing the inventory to their present location and condition. Cost of finished goods and work-in-progress includes the cost of materials, conversion costs, an appropriate share of fixed and variable production overheads and other costs incurred in bringing the inventories to their present location and condition. Net realisable value represents the estimated selling price in the ordinary course of business less all estimated costs of completion and costs necessary to make the sale.

Expenses incurred relating to project, net of income earned during the project development stage prior to its intended use, are disclosed under Work-in-Progress.

#### e) Impairment of Non- Financial Assets

The Company assesses at each reporting date as to whether there is any indication that any property, plant and equipment and intangible assets or group of assets, called cash generating units (CGU) may be impaired. If any such indication exists the recoverable amount of an asset or CGU is estimated to determine the extent of impairment, if any. When it is not possible to estimate the recoverable amount of an individual assets, the Company estimates the recoverable amount of the (CGU) to which the asset belongs. An impairment loss is recognised in the Statement of Profit and Loss to the extent, asset's carrying amount exceeds its recoverable amount. The recoverable amount is higher of an asset's fair value less cost of disposal and value in use. Value in use is based on the estimated future cash flows, discounted to their present value using pre-tax discount rate that reflects current market assessments of the time value of money and risk specific to the assets. The impairment loss recognised in prior accounting period is reversed if there has been a change in the estimate of recoverable amount.

#### f) Provisions and Contingent Liabilities

Provisions are recognised when the Company has a present obligation (legal or constructive) as a result of a past event, it is probable that an outflow of resources embodying economic benefits will be required to settle the obligation and a reliable estimate can be made of the amount of the obligation. If the effect of the time value of money is material, provisions are discounted using a current pre-tax rate that reflects, when appropriate, the risks specific to the liability.

Contingent liabilities are disclosed when there is a possible obligation arising from past events, the existence of which will be confirmed only by the occurrence or non-occurrence of one or more uncertain future events not wholly within the control of the Company or a present obligation that arises from past events where it is either not probable that an outflow of resources will be required to settle the obligation or a reliable estimate of the amount cannot be made.

#### g) Employee Benefits

#### **Defined Contribution Plans**

Provident Fund and ESIC contributions are made to the respective regulatory authorities. The Company makes specified monthly contributions towards Provident Fund and Employees State Insurance Corporation. The Company's contribution is recognised as an expense in the Statement of Profit and Loss during the period in which the employee renders the related service.

#### **Defined Benefit Plans**

The Company pays gratuity to the employees whoever has completed five years of service with the company at the time of resignation/superannuation. The gratuity is paid @15 days salary for every completed year of service as per the Payment of Gratuity Act 1972.

The gratuity liability amount is contributed to Life Insurance Corporation of India under Group Gratuity Scheme for employees. The gratuity fund has been approved by respective IT authorities. The liability in respect of gratuity and other post-employment benefits is calculated using the Projected Unit Credit Method and spread over the period during which the benefit is expected to be derived from employees' services.

#### h) Tax Expenses

The tax expense for the period comprises current and deferred tax. Tax is recognised in the Statement of Profit and Loss, except to the extent that it relates to items recognised in the comprehensive income or in equity. In which case, the tax is also recognised in other comprehensive income or equity.

#### **Current Tax**

Current tax assets and liabilities are measured at the amount expected to be recovered from or paid to the taxation authorities, based on tax rates and laws that are enacted or substantively enacted at the Balance sheet date.

#### **Deferred** tax

Deferred tax is recognized on temporary differences between the carrying amounts of assets and liabilities in the financial statements and the corresponding tax bases used in the computation of taxable profit. Deferred tax liabilities and assets are measured at the tax rates that are expected to apply in the period in which the liability is settled or the asset realized, based on tax rates (and tax laws) that have been enacted or substantively enacted by the end of the reporting period. The carrying amount of Deferred tax liabilities and assets are reviewed at the end of each reporting period.

#### i) Foreign currencies transactions and translation

Transactions in foreign currencies are recorded at the exchange rate prevailing on the date of transaction. Monetary assets and liabilities denominated in foreign currencies are translated at the functional currency closing rates of exchange at the reporting date. Exchange differences arising on settlement or translation of monetary items are recognised in Statement of Profit and Loss.

#### j) Revenue recognition

Revenue from sale of goods is recognised when all the significant risks and rewards of ownership in the goods are transferred to the buyer as per the terms of the contract, there is no continuing managerial involvement with the goods and the amount of revenue can be measured reliably. The Company retains no effective control of the goods transferred to a degree usually associated with ownership and no significant uncertainty exists regarding the amount of the consideration that will be derived from the sale of goods. Revenue is measured at fair value of the consideration receivable, after deduction of any trade discounts and any taxes or duties collected on behalf of the government which are levied on sales such as sales tax, value added tax, goods and services tax, etc.

Income from services rendered is recognised based on agreements/ arrangements with the customers as the service is performed in proportion to the stage of completion of the transaction at the reporting date and the amount of revenue can be measured reliably.

Revenue from EPC is recognised on the basis of stage of completion by reference to surveys of work performed.

Interest income from a financial asset is recognised on time basis, by reference to the principal outstanding at the effective interest rate applicable, which is the rate which exactly discounts estimated future cash receipts through the expected life of the financial asset to that asset's net carrying amount on initial recognition. Insurance claims are recognised to the extent there is a reasonable certainty of the realizability of the claim amount.

Dividend income is recognised when the Company's right to receive the payment has been established.

#### k) Government Grants

Government grants are recognised when there is reasonable assurance that they will be received and the Company will comply with the conditions associated with the grants. Grants that compensate the company for expenses incurred are recognised in profit or loss, either as other income or deducted in reporting the related expense, as appropriate, on a systematic basis over the periods in which the Company recognises as expenses the related costs for which the grants are intended to compensate. Government grants that are receivable as compensation for expenses or losses already incurred or for the purpose of giving immediate financial support to the Company with no future related costs are recognised in profit or loss in the period in which they are received. As per Ind AS 20, government grants related to assets, shall be presented in the Balance Sheet by setting up the grant as deferred income. In subsequent year this deferred government grant will be amortised over the useful life of the assets.

#### I) Financial instruments

### **Financial Assets**

#### A. Initial recognition and measurement:

All financial assets and liabilities are initially recognized at fair value. Transaction costs that are directly attributable to the acquisition or issue of financial assets and financial liabilities, which are not at fair value through profit or loss, are adjusted to the fair value on initial recognition. Purchase and sale of financial assets are recognised using trade date accounting.

#### **B.** Subsequent measurement

#### i) Financial assets carried at amortised cost (AC)

A financial asset is measured at amortised cost if it is held within a business model whose objective is to hold the asset in order to collect contractual cash flows and the contractual terms of the financial asset give rise on specified dates to cash flows that are solely payments of principal and interest on the principal amount outstanding.

#### ii) Financial assets at fair value through other comprehensive income (FVTOCI)

A financial asset is measured at fair value through other comprehensive income if it is held within a business model whose objective is achieved by both collecting contractual cash flows and selling financial assets and the contractual terms of the financial asset give rise on specified dates to cash flows that are solely payments of principal and interest on the principal amount outstanding.

#### iii) Financial assets at fair value through profit or loss (FVTPL)

A financial asset which is not classified in any of the above categories are measured at fair value through profit or loss.

#### m) Equity Investments

All equity investments are measured at fair value, with value changes recognised in statement of profit and loss, except for those equity investments for which the company has elected to present the value changes in 'Other Comprehensive Income'.

#### n) Impairment of Financial Assets.

In accordance with Ind AS 109, the Company uses 'Expected Credit Loss' (ECL) model, for evaluating impairment of financial assets other than those measured at fair value through profit and loss (FVTPL). Expected credit losses are measured through a loss allowance at an amount equal to :

i.The 12-months expected credit losses (expected credit losses that result from those default events on the financial instrument that are possible within 12 months after the reporting date); or

ii.Full lifetime expected credit losses (expected credit losses that result from all possible default events over the life of the financial instrument)

For trade receivables company applies 'simplified approach' which requires expected lifetime losses to be recognised from initial recognition of the receivables. Further the company uses historical default rates to determine impairment loss on the portfolio of trade receivables. At every reporting date these historical default rates are reviewed and changes in the forward looking estimates are analysed. For other assets, the company uses 12 month ECL to provide for impairment loss where there is no significant increase in credit risk. If there is significant increase in credit risk full lifetime ECL is used.

#### o) Financial liabilities

#### Initial recognition and measurement:

All financial liabilities are recognized initially at fair value and in case of loans net of directly attributable cost. Fees of recurring nature are directly recognised in the Statement of Profit and Loss as finance cost.

#### Subsequent measurement:

Financial liabilities are carried at amortized cost using the effective interest method. For trade and other payables maturing within one year from the balance sheet date, the carrying amounts approximate fair value due to the short maturity of these instruments.

#### De-recognition of financial instruments

The Company derecognizes a financial asset when the contractual rights to the cash flows from the financial asset expire or it transfers the financial asset and the transfer qualifies for derecognition under Ind AS 109. A financial liability (or a part of a financial liability) is derecognized from the company's balance sheet when the obligation specified in the contract is discharged or cancelled or expires.

#### p) Expenditures

Expenses are accounted on accrual basis.

### q) Earnings Per Share

Basic earnings per share is computed by dividing the net profit for the period attributable to the equity shareholders of the Company by the weighted average number of equity shares outstanding during the period. The weighted average number of equity shares outstanding during the period and for all periods presented is adjusted for events, such as bonus shares, other than the conversion of potential equity shares that have changed the number of equity shares outstanding, without a corresponding change in resources.

For the purpose of calculating diluted earnings per share, the net profit for the period attributable to equity shareholders and the weighted average number of shares outstanding during the period is adjusted for the effects of all dilutive potential equity shares.

## Notes on Financial Statements for the year ended 31<sup>st</sup> March, 2020

3.

		GROSS	BLOCK			DEPREC	IATION		NET BI	LOCK
A	As on	Addition	Disposed	As on	Opening	During	Deduction	Total	As on	As on
Assets	01.04.19	during	off	31.03.20	balance	the	during	up to	31.03.20	31.03.1
		the year			01.04.19	Year	the year	31.03.20		
A) Tangible assets	5									
Land	3,03,89,447	-	-	3,03,89,447	-	-	-	-	3,03,89,447	3,03,89,
Buildings Plant & equipment	9,16,72,310 36,50,84,492	21,29,425 69,29,855	-	9,38,01,735 37,20,14,347	2,00,29,835 11,57,93,007	38,50,732 3,55,89,829	-	2,38,80,567 15,13,82,836	6,99,21,168 22,06,31,511	7,16,42, 24,92,91,
Furniture & fixture	65,40,013	1,42,223	-	66,82,236	45,83,313	6,25,353	-	52,08,666	14,73,570	19,56
Vehicle	4,08,13,314	-	22,74,936	3,85,38,378	2,38,00,230	35,84,518	21,61,189	2,52,23,559	1,33,14,819	1,70,13
Computer	31,95,808	29,746	-	32,25,554	22,62,933	5,81,116	-	28,44,049	3,81,505	9,32,
Misc. fixed assets Elec. installation	1,33,05,505 4,29,33,541	3,51,323 13,18,667	-	1,36,56,828 4,42,52,208	94,62,349 1,46,05,240	9,17,059 30,86,158	-	1,03,79,408 1,76,91,398	32,77,420 2,65,60,810	38,43 2,83,28
Water system	85,82,185	7,52,800	-	93,34,985	35,02,694	9,06,484	-	44,09,178	49,25,807	50,79
Cryogenic tank	5,73,19,480	75,34,833	-	6,48,54,313	2,10,12,492	22,43,848	-	2,32,56,340	4,15,97,973	3,63,06
Gas cylinder	6,75,04,889 72,73,40,984	1,91,88,872	22,74,936	6,75,04,889 74,42,54,920	5,74,33,605 27,24,85,698	14,91,601 5,28,76,698	21,61,189	5,89,25,206 32,32,01,207	85,79,683 42,10,53,714	1,00,71 45,48,55
B) Intangible ass		-,, -,,		,,,,	,,,	-,,,	,,,-	,,,	,_,,,,,,,	,,
Software	75,540	-	-	75,540	75,540	-	-	75,540	-	-
Total	72,74,16,524	1,91,88,872	22,74,936	74,43,30,460	27,25,61,238	5,28,76,698	21,61,189	32,32,76,747	42,10,53,714	45,48,55
Previous year	71,51,65,582	1,70,28,139	47,77,196	72,74,16,525	22,23,25,283	5,27,85,118	25,49,162	27,25,61,239	45,48,55,286	49,28,40
C)Capital work-i	n-progress								-	14,20
						AS AT 3	1 <sup>ST</sup>	1	AS AT 31 <sup>st</sup>	
					Μ	ARCH, 20	)20	MA	RCH, 2019	1
						(Rupe	ees)		(Rupees	)
NON CURRENT	<b>INVEST</b>	MENT				_			-	
Investment measu	red at Cost									
a) Investment in e										
Quoted	quity more	amento				_			_	
Unquoted						-			-	
	1 1.									
Investment in s										<u> </u>
PCL Power Pri		_				99,000	.00		99,000.0	0
9,900 (p.y. nil) eq		₹10.00 each	ı fully paid							
Other investme	nt									
Bamboo Techn		Ltd.								
	ology Park		10.00 each f	ully paid	1	,09,20,000	.00	1,0	9,20,000.0	0
Bamboo Techn	ology Park ,92,000) equit	ty shares of ₹	510.00 each f	ully paid	1	,09,20,000	.00	1,0	9,20,000.0	0
Bamboo Techn 10,92,000 (p.y.10,	ology Park ,92,000) equit	ty shares of ₹	10.00 each f	ully paid	_	,09,20,000 			09,20,000.0 	_
Bamboo Techn 10,92,000 (p.y.10, b) Investment in o Total	ology Park 92,000) equitother instru	ty shares of ₹ ments	•10.00 each f	ully paid	_	-			-	_
Bamboo Techn 10,92,000 (p.y.10) b) Investment in o Total OTHER FINAN	ology Park 92,000) equit other instru CIAL ASS	ty shares of ₹ ments	₹10.00 each f	ully paid	_	-			-	_
Bamboo Techn 10,92,000 (p.y.10, b) Investment in o Total OTHER FINAN Unsecured con	ology Park 92,000) equitother instruction CIAL ASS sidered good	ty shares of ₹ ments	₹10.00 each f	ully paid	<u>1</u>	<u>,10,19,000</u>	<u>.00</u>	<u>1,1</u>	0,19,000.0	<u>D</u>
Bamboo Techn 10,92,000 (p.y.10, b) Investment in o Total OTHER FINAN Unsecured con i) Capital adva	ology Park 92,000) equito ther instruct CIAL ASS sidered goo nces	ty shares of ₹ ments SETS od		ully paid	<u>1</u>	-	<u>.00</u>	<u>1,1</u>	-	<u>D</u>
Bamboo Techn 10,92,000 (p.y.10, b) Investment in o Total OTHER FINAN Unsecured con i) Capital advar ii) Advances of	ology Park (92,000) equito other instruction CIAL ASS sidered good nces ther than ca	ty shares of ₹ ments SETS od		ully paid	<u>1</u>	<u>,10,19,000</u> 38,35,073.	<u>.00</u> 00	<u>1.1</u> 1,0	<u>0,19,000.0</u> 08,49,247.0	<u>0</u> 0
Bamboo Techn 10,92,000 (p.y.10, b) Investment in o Total OTHER FINAN Unsecured con i) Capital advar ii) Advances of a) Security d	cology Park (92,000) equito other instruction CIAL ASS sidered good nees ther than ca leposits	ty shares of ₹ ments EETS od pital advat		ully paid	<u>1</u>	<u>,10,19,000</u>	<u>.00</u> 00	<u>1.1</u> 1,0	0,19,000.0	<u>0</u> 0
Bamboo Techn 10,92,000 (p.y.10, b) Investment in o Total OTHER FINAN Unsecured con i) Capital advar ii) Advances of	cology Park (92,000) equito other instruction CIAL ASS sidered good nees ther than ca leposits	ty shares of ₹ ments EETS od pital advat		ully paid	<u>1</u>	<u>,10,19,000</u> 38,35,073.	<u>.00</u> 00	<u>1.1</u> 1,0	<u>0,19,000.0</u> 08,49,247.0	<u>0</u> 0
Bamboo Techn 10,92,000 (p.y.10, b) Investment in o Total OTHER FINAN Unsecured con i) Capital advar ii) Advances of a) Security d	cology Park 92,000) equitor other instru- <b>CIAL ASS</b> sidered goo nces ther than ca leposits to related p	ty shares of ₹ ments EETS od pital advat		ully paid	<u>1</u>	<u>,10,19,000</u> 38,35,073.	<u>.00</u> 00	<u>1.1</u> 1,0	<u>0,19,000.0</u> 08,49,247.0	<u>0</u> 0
Bamboo Techn 10,92,000 (p.y.10, b) Investment in o Total OTHER FINAN Unsecured con i) Capital advar ii) Advances of a) Security d b) Advance	cology Park 92,000) equitor other instruction CIAL ASS sidered good nees ther than cat leposits to related p ances	ry shares of ₹ ments ETS od pital advas arties	nces		<u>1</u> 2.	<u>,10,19,000</u> 38,35,073.	<u>.00</u> 00 00	<u>1,1</u> 1,0 1,6	<u>0,19,000.0</u> 08,49,247.0	<u>0</u> 0 0
Bamboo Techn 10,92,000 (p.y.10, b) Investment in o Total OTHER FINAN Unsecured con i) Capital adva ii) Advances of a) Security d b) Advance c) Other adv	cology Park 92,000) equitor other instruction CIAL ASS sidered good nees ther than cat leposits to related p ances	ry shares of ₹ ments ETS od pital advas arties	nces	aturity*	<u>1</u> 2.	<u>,10,19,000</u> 38,35,073. 22,36,580. - - - - - - -	<u>.00</u> 00 00 <u>.00</u>	<u>1,1</u> 1,0 1,6	0,19,000.0 )8,49,247.0 57,52,275.0 - 29,66,059.0	<u>0</u> 0 0
Bamboo Techn 10,92,000 (p.y.10, b) Investment in o Total OTHER FINAN Unsecured con i) Capital adva ii) Advances of a) Security d b) Advance c) Other adv	cology Park (92,000) equitor other instruc- <b>CIAL ASS</b> sidered good nees ther than cat leposits to related p ances its with models	ty shares of ments ETS od pital advar arties ore than 12	nces months ma	aturity*	<u>1</u> 2, 5,40,97,645	<u>,10,19,000</u> 38,35,073. 22,36,580. - - <u>-</u> 2,80,25,992 00	.00 00 00 .00	<u>1.1</u> 1,0 1,6 <u>11.2</u> 5,67,581.0	0,19,000.0 )8,49,247.0 57,52,275.0 - 29,66,059.0	<u>0</u> 0 0
Bamboo Techn 10,92,000 (p.y.10, b) Investment in o Total OTHER FINAN Unsecured con i) Capital advar ii) Advances of a) Security d b) Advance c) Other adv iii) Bank deposits of	cology Park (92,000) equit other instru <b>CIAL ASS</b> sidered goo nces ther than ca leposits to related p ances sits with mc	ty shares of ₹ ments SETS od pital advar arties ore than 12 6.00 (P.Y. ₹	nces months ma	aturity*	<u>1</u> 2, 5,40,97,645	<u>,10,19,000</u> 38,35,073. 22,36,580. - - <u>-</u> 2,80,25,992 00	.00 00 00 .00	<u>1.1</u> 1,0 1,6 <u>11.2</u> 5,67,581.0	0,19,000.0 )8,49,247.0 57,52,275.0 - 29,66,059.0	<u>0</u> 0 0
Bamboo Techn 10,92,000 (p.y.10, b) Investment in o Total OTHER FINAN Unsecured con i) Capital advar ii) Advances of a) Security d b) Advance c) Other adv iii) Bank deposits of OTHER NON C	CIAL ASS sidered goc nces ther than ca leposits to related p ances sits with mc ₹ 4,03,99,49 URRENT	ty shares of ₹ ments SETS od pital advar arties ore than 12 6.00 (P.Y. ₹	nces months ma	aturity*	<u>1</u> 2, 5,40,97,645	- ,10,19,000 38,35,073. 22,36,580. - - 2,80,25,992 - - - - - - - - - - - - - - - - - -	00 00 00 <u>.00</u> <u>.14,0</u> intee and LC i	<u>1.1</u> 1,0 1,0 <u>11,2</u> 5,67,581.0 issued.	0,19,000.0 08,49,247.0 57,52,275.0 - 29,66,059.0 0	<u>0</u> 0 0
Bamboo Techn 10,92,000 (p.y.10, b) Investment in o Total OTHER FINAN Unsecured con i) Capital advar ii) Advances of a) Security d b) Advance of c) Other adv iii) Bank deposits of OTHER NON C i)Preoperative Ex	cology Park (92,000) equit other instru <b>CIAL ASS</b> sidered goo nces ther than ca leposits to related p ances sits with mc ₹4,03,99,49 <b>URRENT</b> penses	ty shares of ₹ ments SETS od pital advar arties ore than 12 6.00 (P.Y. ₹	nces months ma	aturity*	<u>1</u> 2, 5,40,97,645	<u>,10,19,000</u> 38,35,073. 22,36,580. - - <u>-</u> 2,80,25,992 00	00 00 00 <u>.00</u> <u>.14,0</u> intee and LC i	<u>1.1</u> 1,0 1,0 <u>11,2</u> 5,67,581.0 issued.	0,19,000.0 )8,49,247.0 57,52,275.0 - 29,66,059.0	<u>0</u> 0 0
Bamboo Techn 10,92,000 (p.y.10, b) Investment in o Total OTHER FINAN Unsecured con i) Capital advar ii) Advances of a) Security d b) Advance of c) Other adv iii) Bank deposits of OTHER NON C i)Preoperative Ex Add: During th	ology Park 92,000) equit other instru CIAL ASS sidered goo nces ther than ca leposits to related p ances sits with mc ₹4,03,99,49 URRENT penses te year	y shares of ₹ ments SETS ad apital advat arties ore than 12 6.00 (P.Y. ₹ ASSETS	nces months ma	aturity*	<u>1</u> 2, 5,40,97,645	- .10,19,000 38,35,073. 22,36,580. - - 2,80,25,992 - - - - - - - - - - - - - - - - - -	<u>.00</u> 00 00 .00 .14,0 .ntee and LC i	<u>1.1</u> 1,( 1,c <u>11,2</u> <u>15,67,581.0</u> issued.	0,19,000.0 08,49,247.0 57,52,275.0 - 29,66,059.0 0 55,22,761.0 -	<u>0</u> 0 0 0
Bamboo Techn 10,92,000 (p.y.10, b) Investment in o Total OTHER FINAN Unsecured con i) Capital advar ii) Advances of a) Security d b) Advance c) Other adv iii) Bank deposits of OTHER NON C i)Preoperative Ex Add: During th Less: Amortise	CIAL ASS sidered goo nces ther than ca leposits to related p ances sits with mc ₹ 4,03,99,49 URRENT penses te year d during th	y shares of ₹ ments SETS ad apital advat arties ore than 12 6.00 (P.Y. ₹ ASSETS	nces months ma	aturity*	<u>1</u> 2, 5,40,97,645	- ,10,19,000 38,35,073. 22,36,580. - - 2,80,25,992 - - - - - - - - - - - - - - - - - -	<u>.00</u> 00 <u>.00</u> <u>.14,0</u> .ntee and LC i 1.00 .2.00	<u>1.1</u> 1,( 1,c <u>11,2</u> <u>15,67,581.0</u> ( <u>1</u>	0,19,000.0 08,49,247.0 57,52,275.0 - 29,66,059.0 0 55,22,761.0 6,51,590.0	<u>0</u> 0 0 0 0
Bamboo Techn 10,92,000 (p.y.10, b) Investment in o Total OTHER FINAN Unsecured con i) Capital advar ii) Advances of a) Security d b) Advances c) Other adv iii) Bank deposits of OTHER NON C i)Preoperative Ex Add: During th Less: Amortise Less: Current A	cology Park 92,000) equitor other instru CIAL ASS sidered good nces ther than ca leposits to related p ances sits with mod ₹4,03,99,49 URRENT penses te year d during th Asset	y shares of ₹ ments SETS ad apital advat arties ore than 12 6.00 (P.Y. ₹ ASSETS	nces months ma	aturity*	<u>1</u> 2, 5,40,97,645	- .10,19,000 38,35,073. 22,36,580. - .2,80,25,992 .00 t Bank Guara 48,71,171  16,51,592 16,51,592	<u>.00</u> 00 00 <u>.00</u> <u>.14,0</u> 	<u>1.1</u> 1,( 1,c <u>11,2</u> <u>15,67,581.0</u> <u>15,67,581.0</u> ( <u>1</u> <u>1</u>	0,19,000.0 08,49,247.0 57,52,275.0 - 29,66,059.0 0 55,22,761.0 6,51,590.0 6,51,590.0	<u>0</u> 0 0 0 0 0
Bamboo Techn 10,92,000 (p.y.10, b) Investment in of Total OTHER FINAN Unsecured con i) Capital advar ii) Advances of a) Security d b) Advances of c) Other adv iii) Bank deposits of OTHER NON C i)Preoperative Ex Add: During th Less: Amortise Less: Current A Balance at year	CIAL ASS context of the structure context of	y shares of ₹ ments ETS od apital advar arties ore than 12 6.00 (P.Y. ₹ ASSETS e year	nces months ma 5,31,62,648.	aturity* <u>15</u> 00) pledged to	<u>1</u> 2. 5 <b>.40.97.645</b> 5 bank agains	- .10,19,000 38,35,073. 22,36,580. - - 2,80,25,992 - - - - - - - - - - - - - - - - - -	<u>.00</u> 00 <u>.00</u> <u>.14,0</u> .ntee and LC i 1.00 .2.00 <u>0.00</u> 9.00	<u>1.1</u> 1,0 1,0 5,67,581.0 ssued.	0,19,000.0 08,49,247.0 57,52,275.0 - 29,66,059.0 0 55,22,761.0 - 6,51,590.0 6,51,590.0 2,19,581.0	<u>0</u> 0 0 0 0 0 0 0 0 0
Bamboo Techn 10,92,000 (p.y.10, b) Investment in o Total OTHER FINAN Unsecured con i) Capital advar ii) Advances of a) Security d b) Advances c) Other adv iii) Bank deposits of OTHER NON C i)Preoperative Ex Add: During th Less: Amortise Less: Current A Balance at year Miscellaneous expen	ology Park 92,000) equitor other instru CIAL ASS sidered good nces ther than ca leposits to related p ances sits with model ₹ 4,03,99,49 URRENT penses te year d during th Asset end ses (establish	y shares of ₹ ments ETS od apital advar arties ore than 12 6.00 (P.Y. ₹ ASSETS e year	nces months ma 5,31,62,648.	aturity* <u>15</u> 00) pledged to	<u>1</u> 2. 5 <b>.40.97.645</b> 5 bank agains	- .10,19,000 38,35,073. 22,36,580. - - 2,80,25,992 - - - - - - - - - - - - - - - - - -	<u>.00</u> 00 <u>.00</u> <u>.14,0</u> .ntee and LC i 1.00 .2.00 <u>0.00</u> 9.00	<u>1.1</u> 1,0 1,0 5,67,581.0 ssued.	0,19,000.0 08,49,247.0 57,52,275.0 - 29,66,059.0 0 55,22,761.0 - 6,51,590.0 6,51,590.0 2,19,581.0	<u>0</u> 0 0 0 0 0 0 0 0 0
Bamboo Techn 10,92,000 (p.y.10, b) Investment in o Total OTHER FINAN Unsecured con i) Capital advar ii) Advances of a) Security d b) Advances of c) Other adv iii) Bank deposits of OTHER NON C i)Preoperative Ex Add: During th Less: Amortise Less: Current A Balance at year Miscellaneous expen	ology Park 92,000) equitor other instru CIAL ASS sidered good nces ther than ca leposits to related p ances sits with model ₹ 4,03,99,49 URRENT penses te year d during th Asset end ses (establish	y shares of ₹ ments ETS od apital advar arties ore than 12 6.00 (P.Y. ₹ ASSETS e year	nces months ma 5,31,62,648.	aturity* <u>15</u> 00) pledged to	<u>1</u> 2. 5 <b>.40.97.645</b> 5 bank agains	- .10,19,000 38,35,073. 22,36,580. - .2,80,25,992 00 t Bank Guara 48,71,17 16,51,592 16,51,592 16,51,592 15,67,98 ₹79,93,952.0	<u>.00</u> 00 <u>.00</u> <u>.14,0</u> ntee and LC i <b>1.00</b> 00 9.00 00, which is b	<u>1.1</u> 1,( 1,c <u>11.2</u> <u>15,67,581.0</u> <u>15,67,581.0</u> ( <u>11.2</u> <u>2</u> <u>2</u> <u>2</u> <u>2</u> <u>2</u> <u>2</u> <u>3</u> <u>2</u> <u>2</u> <u>2</u> <u>2</u> <u>3</u> <u>2</u> <u>2</u> <u>3</u> <u>2</u> <u>3</u> <u>2</u> <u>3</u> <u>2</u> <u>2</u> <u>3</u> <u>3</u> <u>3</u> <u>3</u> <u>3</u> <u>4</u> <u>11.2</u> <u>5,67,581.0</u> <u>5</u> <u>5,67,581.0</u> <u>5</u> <u>5,67,581.0</u> <u>5</u> <u>5,67,581.0</u> <u>5</u> <u>5,67,581.0</u> <u>5</u> <u>5,67,581.0</u> <u>5</u> <u>5,67,581.0</u> <u>5</u> <u>5,67,581.0</u> <u>5</u> <u>5,67,581.0</u> <u>5</u> <u>5,67,581.0</u> <u>5</u> <u>5,67,581.0</u> <u>5</u> <u>5,67,581.0</u> <u>5</u> <u>5,67,581.0</u> <u>5</u> <u>5,67,581.0</u> <u>5</u> <u>5,67,581.0</u> <u>5</u> <u>5,67,581.0</u> <u>5</u> <u>5,67,581.0</u> <u>5</u> <u>5,67,581.0 <u>5</u> <u>5,67,581.0</u> <u>5</u> <u>5,67,581.0 <u>5</u> <u>5,67,581.0</u> <u>5</u> <u>5,67,581.0 <u>5</u> <u>5,67,581.0</u> <u>5</u> <u>5,67,581.0</u> <u>5</u> <u>5,67,581.0</u> <u>5</u> <u>5,67,581.0</u> <u>5</u> <u>5,67,581.0</u> <u>5</u> <u>5,67,581.0</u> <u>5</u> <u>5,67,581.0</u> <u>5</u> <u>5,67,581.0</u> <u>5</u> <u>5,67,581.0</u> <u>5</u> <u>5,67,581.0</u> <u>5</u> <u>5,67,581.0</u> <u>5,67,581.0</u> <u>5,587,581.0</u> <u>5,597,581.0</u> <u>5,597,581.0</u> <u>5,597,581.0</u> <u>5,597,581.0</u> <u>5,597,581.0</u> <u>5,597,581.0</u> <u>5,597,581.0</u> <u>5,597,581.0</u> <u>5,597,581.0</u> <u>5,597,581.0</u> <u>5,597,581.0</u> <u>5,597,581.0</u> <u>5,597,581.0</u> <u>5,597,581.0</u> <u>5,597,581.000000000000000000000000000000000000</u></u></u></u>	0,19,000.0 08,49,247.0 57,52,275.0 - 29,66,059.0 0 55,22,761.0 6,51,590.0 6,51,590.0 12,19,581.0 ed over 5 year	$\frac{\overline{D}}{\overline{D}}$
Bamboo Techn 10,92,000 (p.y.10, b) Investment in o Total OTHER FINAN Unsecured con i) Capital advar ii) Advances of a) Security d b) Advances of c) Other adv iii) Bank deposits of OTHER NON C i)Preoperative Ex Add: During th Less: Amortise Less: Current A Balance at year Miscellaneous expen INVENTORIES a) Raw materials	ology Park 92,000) equitor other instru CIAL ASS sidered good nces ther than ca leposits to related p ances sits with model ₹ 4,03,99,49 URRENT penses the year d during that Asset end ses (establish	y shares of ₹ ments SETS od pital advar arties ore than 12 6.00 (P.Y. ₹ ASSETS e year ment, salary.	nces months ma 5,31,62,648.	aturity* <u>15</u> 00) pledged to	<u>1</u> 2, 5,40,97,645 5 bank agains	- .10,19,000 38,35,073. 22,36,580. - .2,80,25,992 00 t Bank Guara 48,71,171 16,51,592 16,51,592 15,67,98 ₹79,93,952.0 29,06,530	<u>.00</u> 00 <u>.00</u> <u>.14,0</u> .00 .00 2.00 <u>.00</u> 9.00 0, which is b	<u>1.1</u> 1,( 1,c <u>11.2</u> <u>5,67,581.0</u> <u>5,67,581.0</u> <u>112</u> <u>2</u> <u>eing amortiz</u> 5	0,19,000.0 08,49,247.0 57,52,275.0 - 29,66,059.0 0 55,22,761.0 - 6,51,590.0 6,51,590.0 6,51,590.0 12,19,581.0 ed over 5 year 5,95,050.00	$\frac{\overline{D}}{\overline{D}}$
Bamboo Techn 10,92,000 (p.y.10, b) Investment in o Total OTHER FINAN Unsecured con i) Capital advar ii) Advances of a) Security d b) Advances of c) Other adv iii) Bank deposits of OTHER NON C i)Preoperative Ex Add: During th Less: Amortise Less: Current A Balance at year Miscellaneous expen	ology Park 92,000) equitor other instru CIAL ASS sidered good nces ther than ca leposits to related p ances sits with model ₹ 4,03,99,49 URRENT penses the year d during that Asset end ses (establish	y shares of ₹ ments SETS od pital advar arties ore than 12 6.00 (P.Y. ₹ ASSETS e year ment, salary.	nces months ma 5,31,62,648.	aturity* <u>15</u> 00) pledged to	<u>1</u> 2, 5,40,97,645 5 bank agains	- .10,19,000 38,35,073. 22,36,580. - .2,80,25,992 00 t Bank Guara 48,71,17 16,51,592 16,51,592 16,51,592 15,67,98 ₹79,93,952.0	<u>.00</u> 00 <u>.00</u> <u>.14,0</u> .00 .00 2.00 <u>.00</u> 9.00 0, which is b	<u>1.1</u> 1,( 1,c <u>11.2</u> <u>5,67,581.0</u> <u>5,67,581.0</u> <u>112</u> <u>2</u> <u>eing amortiz</u> 5	0,19,000.0 08,49,247.0 57,52,275.0 - 29,66,059.0 0 55,22,761.0 6,51,590.0 6,51,590.0 12,19,581.0 ed over 5 year	$\frac{\overline{D}}{\overline{D}}$
Bamboo Techn 10,92,000 (p.y.10, b) Investment in o Total OTHER FINAN Unsecured con i) Capital advar ii) Advances of a) Security d b) Advances of c) Other adv iii) Bank deposits of OTHER NON C i)Preoperative Ex Add: During th Less: Amortise Less: Current A Balance at year Miscellaneous expen INVENTORIES a) Raw materials	cology Park (92,000) equitor other instru <b>CIAL ASS</b> sidered good nces ther than ca leposits to related p ances sits with model ₹ 4,03,99,49 <b>URRENT</b> penses the year d during that asset e nd ses (establish) exes (Contrado	y shares of ₹ ments SETS od pital advar arties ore than 12 6.00 (P.Y. ₹ ASSETS e year ment, salary.	nces months ma 5,31,62,648.	aturity* <u>15</u> 00) pledged to	<u>1</u> 2, 5,40,97,645 5 bank agains	- .10,19,000 38,35,073. 22,36,580. - .2,80,25,992 00 t Bank Guara 48,71,171 16,51,592 16,51,592 15,67,98 ₹79,93,952.0 29,06,530	<u>.00</u> 00 00 <u>.00</u> <u>.14,0</u> .00 1.00 2.00 <u>.00</u> 9.00 0, which is b 0.00 0.00	<u>1.1</u> 1,( 1,c <u>11.2</u> <u>5,67,581.0</u> <u>5</u> <u>5</u> <u>3,6</u>	0,19,000.0 08,49,247.0 57,52,275.0 - 29,66,059.0 0 55,22,761.0 - 6,51,590.0 6,51,590.0 6,51,590.0 12,19,581.0 ed over 5 year 5,95,050.00	$ \frac{\overline{0}}{\overline{0}} $ 0 0 0 0 0 0 0 0 0 0 0 0 0 0 0 0 0
Bamboo Techn 10,92,000 (p.y.10, b) Investment in o Total OTHER FINAN Unsecured con i) Capital advar ii) Advances of a) Security d b) Advances of c) Other adv iii) Bank deposits of OTHER NON C i)Preoperative Ex Add: During th Less: Amortise Less: Current A Balance at year Miscellaneous expen INVENTORIES a) Raw materials b) Work in progres c) Finished goods	cology Park (92,000) equitor other instru <b>CIAL ASS</b> sidered good nces ther than ca leposits to related p ances sits with model ₹ 4,03,99,49 <b>URRENT</b> penses the year d during that asset to end ses (contractors)	y shares of ₹ ments EETS od pital advar arties ore than 12 6.00 (P.Y. ₹ ASSETS e year ment, salary. ct job)	nces months ma 5,31,62,648. , insurance, e	aturity* <u>15</u> 00) pledged to tc.) for Samaş	<u>1</u> 2, 5,40,97,645 5 bank agains	- .10,19,000 38,35,073. 22,36,580. 22,36,580. -	<u>.00</u> 00 <u>14,0</u> .00 .00 2.00 <u>2.00</u> 0, which is b 0.00 0.00 7.00	<u>1.1</u> 1,( 1,c <u>11.2</u> <u>15,67,581.0</u> <u>15,67,581.0</u> <u>11.2</u> <u>13</u> <u>2</u> <u>eing amortiz</u> 5 3,c <u>6</u>	0,19,000.0 08,49,247.0 57,52,275.0 - 29,66,059.0 0 55,22,761.0 - 6,51,590.0 6,51,590.0 6,51,590.0 12,19,581.0 ed over 5 year 5,95,050.00 8,57,782.0	$ \frac{\overline{D}}{\overline{D}} $ 0 0 0 0 0 0 0 0 0 0 0 0 0 0 0 0 0 0
Bamboo Techn 10,92,000 (p.y.10, b) Investment in o Total OTHER FINAN Unsecured con i) Capital advar ii) Advances of a) Security d b) Advances of c) Other adv iii) Bank deposits of OTHER NON C i)Preoperative Ex Add: During th Less: Amortise Less: Current A Balance at year Miscellaneous expen INVENTORIES a) Raw materials b) Work in progre	ology Park 92,000) equitor other instru <b>CIAL ASS</b> sidered good nces ther than ca leposits to related p ances to related p set to related p set to related p set to related p to related p to related p to related p set to related p to relat	y shares of ₹ ments EETS od pital advar arties ore than 12 6.00 (P.Y. ₹ ASSETS e year ment, salary. ct job)	nces months ma 5,31,62,648. , insurance, e	aturity* <u>15</u> 00) pledged to tc.) for Samaş	<u>1</u> 2, 5,40,97,645 5 bank agains	- .10,19,000 38,35,073. 22,36,580. - .2,80,25,992 00 t Bank Guara 48,71,17 16,51,592 16,51,592 15,67,98 ₹79,93,952.0 29,06,530 1,50,71,870 52,68,57	<u>.00</u> 00 <u>14,0</u> .00 .00 2.00 2.00 9.00 0, which is b 0.00 0.00 7.00 5.00	<u>1.1</u> 1,( 1,c <u>11.2</u> <u>15,67,581.0</u> <u>15,67,581.0</u> <u>112</u> <u>2</u> <u>eing amortiz</u> 5 3,c <u>6</u>	0,19,000.0 08,49,247.0 57,52,275.0 - 29,66,059.0 0 55,22,761.0 6,51,590.0 6,51,590.0 6,51,590.0 12,19,581.0 ed over 5 year 5,95,050.00 8,57,782.0 59,50,665.0	$ \frac{\overline{D}}{\overline{D}} $

## 8. CURRENT INVESTMENT

8. CUKKENI INVESIMENI				
Quoted				
a) Investment in Mutual Funds	th Docular Dian			50 35 493 00
i)ABSL Low Duration Fund-Growt ii)DSP Liquidity Fund – Regular P		- 1.50	,06,849.00	50,35,483.00
iii)DSP Overnight Fund – Regular		6,60,00,00	· ·	
iv)DSP Savings Fund – Regular Pla		1,50,00,00		_
v)Franklin India Banking and PSU		1,2 0,00,00	-	1,50,91,272.00
vi)ICICI Prudential Saving Fund-G			-	50,02,066.00
vii)SBI DualAdvantageFund-Seriesxvii			-	23,09,920.00
viii)SBI Saving Fund – Regular Pla	an - Growth		-	<u>1,51,18,757.00</u>
		<u>9,60,06,849.</u>	<u>00</u>	4,25,57,498.00
9. TRADE RECEIVABLES				
Secured considered good			-	-
Unsecured considered good		10.2	8,39,375.00	9,45,19,404.00
Less: Expected Credit Losses	s	10,	<u>3,48,770.00</u>	-
Loss. Expected Creak Losse	5	10.2	4,90,605.00	9,45,19,404.00
10 CASH & CASH FOUNALI	CNITC	10,	1,20,000,000	2,10,12,101.00
10. CASH & CASH EQUIVAL	LINIS		07 226 00	1 67 754 00
a) Cash in hand			97,226.00	1,67,754.00
b) Balance with banks :			<b>5</b> 0 ( <b>5</b> 0 00	22.040.00
(i) In current accounts			58,658.00	33,040.00
(ii) Bank deposit with original 1	maturity of less than three r			<u> </u>
			73,63,549.00	2,00,794.00
11. BANK BALANCE OTHER	THAN CASH & CASH	I EQUIVALENTS		
Earmarked balance with banl				
In current account for unpaid d			3,820.00	9,50,420.00
Bank deposit with original matur	rity of less than twelve mon			5,84,00,000.00
than 3 months*			<u>,576.00</u>	<u>5,93,50,420.00</u>
*Bank deposits of ₹ Nil (P.Y. ₹	2,20,00,000.00) pledged to b	bank against Bank Gura	ntee and LC	
12. OTHER CURRENT ASSET				
Unsecured considered good u	unless otherwise stated			
Advance other than capital a	dvance			
a) Security Deposits			-	-
<ul><li>a) Security Deposits</li><li>b) Advances to related parties (E)</li></ul>	Employee)	51,75	- 6.00	- 44,470.00
<ul><li>a) Security Deposits</li><li>b) Advances to related parties (E</li><li>c) Other advances (specify na</li></ul>	Employee) ature)	51,75	- 6.00	44,470.00
<ul> <li>a) Security Deposits</li> <li>b) Advances to related parties (E</li> <li>c) Other advances (specify na</li> <li>i) Advances with Revenue</li> </ul>	Employee) ature) Authorities*	,	- 6.00 7 <b>,89,326.0</b> 0	<b>44,470.00</b> 2,41,81,244.00
<ul><li>a) Security Deposits</li><li>b) Advances to related parties (E</li><li>c) Other advances (specify na</li></ul>	Employee) ature) Authorities*	6		,
<ul> <li>a) Security Deposits</li> <li>b) Advances to related parties (E</li> <li>c) Other advances (specify na</li> <li>i) Advances with Revenue</li> </ul>	Employee) ature) Authorities*	( 2	7,89,326.00	2,41,81,244.00
<ul> <li>a) Security Deposits</li> <li>b) Advances to related parties (E</li> <li>c) Other advances (specify na</li> <li>i) Advances with Revenue</li> <li>ii) Income tax paid/deduct</li> </ul>	Employee) ature) Authorities* ed at source	( 2	7,89,326.00 8,12,512.00	2,41,81,244.00 43,37,647.00
<ul> <li>a) Security Deposits</li> <li>b) Advances to related parties (E</li> <li>c) Other advances (specify na</li> <li>i) Advances with Revenue</li> <li>ii) Income tax paid/deduct</li> <li>iii) Advance to suppliers</li> </ul>	Employee) ature) Authorities* ed at source in cash or	( 2	7,89,326.00 8,12,512.00	2,41,81,244.00 43,37,647.00 74,30,097.00
<ul> <li>a) Security Deposits</li> <li>b) Advances to related parties (E</li> <li>c) Other advances (specify na</li> <li>i) Advances with Revenue</li> <li>ii) Income tax paid/deduct</li> <li>iii) Advance to suppliers</li> <li>iv) Advances recoverable</li> </ul>	Employee) ature) Authorities* ed at source in cash or received	( 2 1	7,89,326.00 8,12,512.00 0,15,756.00 5,64,413.00	2,41,81,244.00 43,37,647.00 74,30,097.00 1,35,739.00
<ul> <li>a) Security Deposits</li> <li>b) Advances to related parties (E</li> <li>c) Other advances (specify na</li> <li>i) Advances with Revenue</li> <li>ii) Income tax paid/deduct</li> <li>iii) Advance to suppliers</li> <li>iv) Advances recoverable</li> <li>kind or for value to be</li> <li>v) Earnest money deposits</li> </ul>	Employee) ature) Authorities* ed at source in cash or received	( 2 1	7,89,326.00 8,12,512.00 0,15,756.00 5,64,413.00 6,08,705.00	2,41,81,244.00 43,37,647.00 74,30,097.00 1,35,739.00 20,16,811.00
<ul> <li>a) Security Deposits</li> <li>b) Advances to related parties (E</li> <li>c) Other advances (specify na</li> <li>i) Advances with Revenue</li> <li>ii) Income tax paid/deduct</li> <li>iii) Advance to suppliers</li> <li>iv) Advances recoverable i</li> <li>kind or for value to be</li> <li>v) Earnest money deposits</li> <li>vi) Prepaid expenses **</li> </ul>	Employee) ature) Authorities* ed at source in cash or received	( 2 1 1	7,89,326.00 8,12,512.00 0,15,756.00 5,64,413.00 6,08,705.00 4,53,353.00	2,41,81,244.00 43,37,647.00 74,30,097.00 1,35,739.00 20,16,811.00 <u>5,88,799.00</u>
<ul> <li>a) Security Deposits</li> <li>b) Advances to related parties (E</li> <li>c) Other advances (specify na</li> <li>i) Advances with Revenue</li> <li>ii) Income tax paid/deduct</li> <li>iii) Advance to suppliers</li> <li>iv) Advances recoverable i</li> <li>kind or for value to be</li> <li>v) Earnest money deposits</li> <li>vi) Prepaid expenses **</li> <li>vii)Preoperative Expenses</li> </ul>	Employee) ature) Authorities* ed at source in cash or received	( 2 1 	7,89,326.00 8,12,512.00 0,15,756.00 5,64,413.00 6,08,705.00 <u>4,53,353.00</u> <u>16,51,590.00</u>	2,41,81,244.00 43,37,647.00 74,30,097.00 1,35,739.00 20,16,811.00 <u>5,88,799.00</u> 16,51,590.00
<ul> <li>a) Security Deposits</li> <li>b) Advances to related parties (E</li> <li>c) Other advances (specify na</li> <li>i) Advances with Revenue</li> <li>ii) Income tax paid/deduct</li> <li>iii) Advance to suppliers</li> <li>iv) Advances recoverable</li> <li>kind or for value to be</li> <li>v) Earnest money deposits</li> <li>vi) Prepaid expenses **</li> <li>vii)Preoperative Expenses</li> <li>* Includes CGST Reimbursement of the second sec</li></ul>	Employee) ature) Authorities* ed at source in cash or received claim ₹ 4,98,230.00 (P.Y. ₹ 7	( 2 1 1 0,03,689.00) <b>1,4</b>	7,89,326.00 8,12,512.00 0,15,756.00 5,64,413.00 6,08,705.00 <u>4,53,353.00</u> 16,51,590.00 0,47,411.00	$2,41,81,244.00 \\ 43,37,647.00 \\ 74,30,097.00 \\ 1,35,739.00 \\ 20,16,811.00 \\ \underline{5,88,799.00} \\ \underline{16,51,590.00} \\ 4,03,86,397.00 \\ \end{array}$
<ul> <li>a) Security Deposits</li> <li>b) Advances to related parties (E</li> <li>c) Other advances (specify na</li> <li>i) Advances with Revenue</li> <li>ii) Income tax paid/deduct</li> <li>iii) Advance to suppliers</li> <li>iv) Advances recoverable i</li> <li>kind or for value to be</li> <li>v) Earnest money deposits</li> <li>vi) Prepaid expenses **</li> <li>vii)Preoperative Expenses</li> <li>* Includes CGST Reimbursement ** Includes unexpired insurance ₹</li> </ul>	Employee) ature) • Authorities* ed at source in cash or received ; claim ₹ 4,98,230.00 (P.Y. ₹ 74 2,60,370.00 (P.Y. ₹2,04,630.00	( 2 1 1 0,03,689.00) <b>1,4</b>	7,89,326.00 8,12,512.00 0,15,756.00 5,64,413.00 6,08,705.00 <u>4,53,353.00</u> 16,51,590.00 0,47,411.00	$2,41,81,244.00 \\ 43,37,647.00 \\ 74,30,097.00 \\ 1,35,739.00 \\ 20,16,811.00 \\ \underline{5,88,799.00} \\ \underline{16,51,590.00} \\ 4,03,86,397.00 \\ \end{array}$
<ul> <li>a) Security Deposits</li> <li>b) Advances to related parties (E</li> <li>c) Other advances (specify na</li> <li>i) Advances with Revenue</li> <li>ii) Income tax paid/deducti</li> <li>iii) Advance to suppliers</li> <li>iv) Advances recoverable i</li> <li>kind or for value to be</li> <li>v) Earnest money deposits</li> <li>vi) Prepaid expenses **</li> <li>vii)Preoperative Expenses</li> <li>* Includes CGST Reimbursement ** Includes unexpired insurance ₹</li> </ul>	Employee) ature) • Authorities* ed at source in cash or received ; claim ₹ 4,98,230.00 (P.Y. ₹ 74 2,60,370.00 (P.Y. ₹2,04,630.00	( 2 1 1 0,03,689.00) <b>1,4</b>	7,89,326.00 8,12,512.00 0,15,756.00 5,64,413.00 6,08,705.00 <u>4,53,353.00</u> 16,51,590.00 0,47,411.00	$2,41,81,244.00 \\ 43,37,647.00 \\ 74,30,097.00 \\ 1,35,739.00 \\ 20,16,811.00 \\ \underline{5,88,799.00} \\ \underline{16,51,590.00} \\ 4,03,86,397.00 \\ \end{array}$
<ul> <li>a) Security Deposits</li> <li>b) Advances to related parties (E</li> <li>c) Other advances (specify na</li> <li>i) Advances with Revenue</li> <li>ii) Income tax paid/deduct</li> <li>iii) Advance to suppliers</li> <li>iv) Advances recoverable i</li> <li>kind or for value to be</li> <li>v) Earnest money deposits</li> <li>vi) Prepaid expenses **</li> <li>vii)Preoperative Expenses</li> <li>* Includes CGST Reimbursement ** Includes unexpired insurance ₹</li> </ul>	Employee) ature) Authorities* ed at source in cash or received claim ₹ 4,98,230.00 (P.Y. ₹ 7/2 2,60,370.00 (P.Y. ₹2,04,630.0 L	( 2 1 1 0,03,689.00) <b>1,4</b>	7,89,326.00 8,12,512.00 0,15,756.00 5,64,413.00 (6,08,705.00 4,53,353.00 (6,51,590.00 (4,7,411.00) x of ₹1,92,983.0	$2,41,81,244.00 \\ 43,37,647.00 \\ 74,30,097.00 \\ 1,35,739.00 \\ 20,16,811.00 \\ \underline{5,88,799.00} \\ \underline{16,51,590.00} \\ 4,03,86,397.00 \\ \end{array}$
<ul> <li>a) Security Deposits</li> <li>b) Advances to related parties (E</li> <li>c) Other advances (specify na</li> <li>i) Advances with Revenue</li> <li>ii) Income tax paid/deducti</li> <li>iii) Advance to suppliers</li> <li>iv) Advances recoverable i</li> <li>kind or for value to be</li> <li>v) Earnest money deposits</li> <li>vi) Prepaid expenses **</li> <li>vii)Preoperative Expenses</li> <li>* Includes CGST Reimbursement</li> <li>** Includes unexpired insurance ₹</li> </ul>	Employee) ature) Authorities* ed at source in cash or received claim ₹ 4,98,230.00 (P.Y. ₹ 7/ 2,60,370.00 (P.Y. ₹2,04,630.0 <b>L</b> y shares of ₹10.00 each	( 2 1 0,03,689.00) <u>1,49</u> 0) and prepaid vehicle ta	7,89,326.00 8,12,512.00 0,15,756.00 5,64,413.00 (6,08,705.00 4,53,353.00 (6,51,590.00 (4,7,411.00) x of ₹1,92,983.0	2,41,81,244.00 43,37,647.00 74,30,097.00 20,16,811.00 <u>5,88,799.00</u> <u>16,51,590.00</u> <u>4,03,86,397.00</u> 00 (P.Y. ₹3,84,169.00)
<ul> <li>a) Security Deposits</li> <li>b) Advances to related parties (E</li> <li>c) Other advances (specify na</li> <li>i) Advances with Revenue</li> <li>ii) Income tax paid/deducti</li> <li>iii) Advance to suppliers</li> <li>iv) Advances recoverable i</li> <li>kind or for value to be</li> <li>v) Earnest money deposits</li> <li>vi) Prepaid expenses **</li> <li>vii)Preoperative Expenses</li> <li>* Includes Unexpired insurance ₹</li> </ul> <b>13. EQUITY SHARE CAPITA</b> AUTHORISED <ul> <li>60,00,000 (p.y.60,00,000) equity</li> </ul>	Employee) ature) Authorities* ed at source in cash or received claim ₹ 4,98,230.00 (P.Y. ₹ 7/ 2,60,370.00 (P.Y. ₹2,04,630.0 <b>L</b> y shares of ₹10.00 each JLLY PAID UP	( 2 ] 0,03,689.00) <u>1,49</u> 0) and prepaid vehicle ta 6,00,00,00	7,89,326.00 8,12,512.00 0,15,756.00 5,64,413.00 6,08,705.00 4,53,353.00 16,51,590.00 2,47,411.00 x of ₹1,92,983.0	2,41,81,244.00 43,37,647.00 74,30,097.00 20,16,811.00 <u>5,88,799.00</u> <u>16,51,590.00</u> <u>4,03,86,397.00</u> 00 (P.Y. ₹3,84,169.00)
<ul> <li>a) Security Deposits</li> <li>b) Advances to related parties (E</li> <li>c) Other advances (specify na</li> <li>i) Advances with Revenue</li> <li>ii) Income tax paid/deduct</li> <li>iii) Advance to suppliers</li> <li>iv) Advances recoverable i</li> <li>kind or for value to be</li> <li>v) Earnest money deposits</li> <li>vi) Prepaid expenses **</li> <li>vii)Preoperative Expenses</li> <li>* Includes CGST Reimbursement (** Includes unexpired insurance ₹</li> </ul> <b>13. EQUITY SHARE CAPITA</b> AUTHORISED <ul> <li>60,00,000 (p.y.60,00,000) equity</li> <li>ISSUED, SUBSCRIBED &amp; FU</li> </ul>	Employee) ature) Authorities* ed at source in cash or received claim ₹ 4,98,230.00 (P.Y. ₹ 7/ 2,60,370.00 (P.Y. ₹2,04,630.0 <b>L</b> y shares of ₹10.00 each JLLY PAID UP	( 2 2 1 0,03,689.00) <u>1.44</u> 0) and prepaid vehicle ta 6,00,00,00 v paid up <u>4,92,39,00</u> <u>8,27,64</u>	7,89,326.00 8,12,512.00 0,15,756.00 5,64,413.00 6,08,705.00 4,53,353.00 (6,51,590.00) 0,47,411.00 x of ₹1,92,983.0 0.00 0.00	$\begin{array}{r} 2,41,81,244.00\\ 43,37,647.00\\ 74,30,097.00\\ \hline 1,35,739.00\\ 20,16,811.00\\ \underline{5,88,799.00}\\ 16,51,590.00\\ \underline{4,03,86,397.00}\\ 00 \ (P.Y. ₹3,84,169.00)\\ \hline 6,00,00,000.00\\ \underline{4,92,39,000.00}\\ \underline{8,27,640.00}\\ \end{array}$
<ul> <li>a) Security Deposits</li> <li>b) Advances to related parties (E</li> <li>c) Other advances (specify na</li> <li>i) Advances with Revenue</li> <li>ii) Income tax paid/deductiii) Advance to suppliers</li> <li>iv) Advances recoverable ikind or for value to be</li> <li>v) Earnest money deposits</li> <li>vi) Prepaid expenses **</li> <li>vii)Preoperative Expenses</li> <li>* Includes CGST Reimbursement (** Includes unexpired insurance ₹</li> </ul> <b>13. EQUITY SHARE CAPITA</b> <ul> <li>AUTHORISED</li> <li>60,00,000 (p.y.60,00,000) equity</li> <li>ISSUED, SUBSCRIBED &amp; FU</li> <li>49,23,900 (p.y.49,23,900) equity</li> <li>Add: Forfeited shares</li> </ul>	Employee) ature) Authorities* ed at source in cash or received claim ₹ 4,98,230.00 (P.Y. ₹ 7/ 2,60,370.00 (P.Y. ₹2,04,630.0 <b>L</b> / shares of ₹10.00 each J <b>LLY PAID UP</b> / shares of ₹10.00 each fully	( 2 2 3 0,03,689.00) <u>1,44</u> 0) and prepaid vehicle ta 6,00,00,00 7 paid up 4,92,39,00 <u>8,27,64</u> 5,00,66,64	7,89,326.00 8,12,512.00 0,15,756.00 5,64,413.00 6,08,705.00 4,53,353.00 (6,51,590.00) (47,411.00) x of ₹1,92,983.0 0.00 0.00 0.00 0.00	$2,41,81,244.00 \\ 43,37,647.00 \\ 74,30,097.00 \\ 1,35,739.00 \\ 20,16,811.00 \\ 5,88,799.00 \\ 16,51,590.00 \\ 4,03,86,397.00 \\ 00 (P.Y. ₹3,84,169.00) \\ 6,00,00,000.00 \\ 4,92,39,000.00 \\ \end{cases}$
<ul> <li>a) Security Deposits</li> <li>b) Advances to related parties (E</li> <li>c) Other advances (specify na</li> <li>i) Advances with Revenue</li> <li>ii) Income tax paid/deductiii) Advance to suppliers</li> <li>iv) Advances recoverable ikind or for value to be</li> <li>v) Earnest money deposits</li> <li>vi) Prepaid expenses **</li> <li>vii) Preoperative Expenses</li> <li>* Includes CGST Reimbursement (** Includes unexpired insurance ₹</li> </ul> <b>13. EQUITY SHARE CAPITA</b> <ul> <li>AUTHORISED</li> <li>60,00,000 (p.y.60,00,000) equity</li> <li>ISSUED, SUBSCRIBED &amp; FU</li> <li>49,23,900 (p.y.49,23,900) equity</li> <li>Add: Forfeited shares</li> </ul>	Employee) ature) Authorities* ed at source in cash or received claim ₹ 4,98,230.00 (P.Y. ₹ 7/ 2,60,370.00 (P.Y. ₹2,04,630.0 L $^{\prime}$ shares of ₹10.00 each JLLY PAID UP $^{\prime}$ shares of ₹10.00 each fully shares of ₹10.00 each fully	( 2 2 3 0,03,689.00) <u>1,44</u> 0) and prepaid vehicle ta 6,00,00,00 7 paid up 4,92,39,00 <u>8,27,64</u> 5,00,66,644 inning and at the end of t	7,89,326.00 8,12,512.00 0,15,756.00 5,64,413.00 6,08,705.00 4,53,353.00 (6,51,590.00) (47,411.00) x of ₹1,92,983.0 0.00 0.00 0.00 0.00	2,41,81,244.00 43,37,647.00 74,30,097.00 1,35,739.00 20,16,811.00 <u>5,88,799.00</u> 16,51,590.00 <u>4,03,86,397.00</u> 00 (P.Y. ₹3,84,169.00) 6,00,00,000.00 4,92,39,000.00 <u>8,27,640.00</u> <u>5,00,66,640.00</u>
<ul> <li>a) Security Deposits</li> <li>b) Advances to related parties (E</li> <li>c) Other advances (specify na</li> <li>i) Advances with Revenue</li> <li>ii) Income tax paid/deductiii) Advance to suppliers</li> <li>iv) Advances recoverable ikind or for value to be</li> <li>v) Earnest money deposits</li> <li>vi) Prepaid expenses **</li> <li>vii)Preoperative Expenses</li> <li>* Includes CGST Reimbursement (** Includes unexpired insurance ₹</li> </ul> <b>13. EQUITY SHARE CAPITA</b> <ul> <li>AUTHORISED</li> <li>60,00,000 (p.y.60,00,000) equity</li> <li>ISSUED, SUBSCRIBED &amp; FU</li> <li>49,23,900 (p.y.49,23,900) equity</li> <li>Add: Forfeited shares</li> </ul>	Employee) ature) Authorities* ed at source in cash or received claim ₹ 4,98,230.00 (P.Y. ₹ 7/ 2,60,370.00 (P.Y. ₹2,04,630.0 L y shares of ₹10.00 each JLLY PAID UP y shares of ₹10.00 each fully shares of ₹10.00 each fully TLY PAID UP	0,03,689.00) <u>1,44</u> 00) and prepaid vehicle ta 6,00,00,00 7 paid up <u>4,92,39,00</u> <u>8,27,64</u> <u>5,00,66,64</u> <u>1020</u>	7,89,326.00 8,12,512.00 0,15,756.00 5,64,413.00 6,08,705.00 4,53,353.00 16,51,590.00 0,47,411.00 x of ₹1,92,983.0 0.00 0.00 0.00 0.00 0.00 0.00 0.00	2,41,81,244.00 43,37,647.00 74,30,097.00 1,35,739.00 20,16,811.00 5,88,799.00 16,51,590.00 4,03,86,397.00 00 (P.Y. ₹3,84,169.00) 6,00,00,000.00 4,92,39,000.00 8,27,640.00 5,00,66,640.00 31-03-2019
<ul> <li>a) Security Deposits</li> <li>b) Advances to related parties (E</li> <li>c) Other advances (specify na</li> <li>i) Advances with Revenue</li> <li>ii) Income tax paid/deducti</li> <li>iii) Advance to suppliers</li> <li>iv) Advances recoverable i</li> <li>kind or for value to be</li> <li>v) Earnest money deposits</li> <li>vi) Prepaid expenses **</li> <li>vii)Preoperative Expenses</li> <li>* Includes CGST Reimbursement</li> <li>** Includes unexpired insurance ₹</li> </ul> <b>13. EQUITY SHARE CAPITA</b> <ul> <li>AUTHORISED</li> <li>60,00,000 (p.y.60,00,000) equity</li> <li>ISSUED, SUBSCRIBED &amp; FU</li> <li>49,23,900 (p.y.49,23,900) equity</li> <li>Add: Forfeited shares</li> </ul>	Employee) ature) • Authorities* ed at source in cash or received ; claim ₹ 4,98,230.00 (P.Y. ₹ 74 2,60,370.00 (P.Y. ₹2,04,630.0) L / shares of ₹10.00 each //LLY PAID UP / shares of ₹10.00 each fully • shares outstanding at the beg 31-03-2 No. of shares	6,00,00,00 0,03,689.00) <u>1,4</u> 1,4 0) and prepaid vehicle ta 6,00,00,00 7 paid up 4,92,39,00 <u>8,27,64</u> 5,00,66,64 inning and at the end of t 020 Amount in (₹)	7,89,326.00 8,12,512.00 0,15,756.00 5,64,413.00 6,08,705.00 4,53,353.00 16,51,590.00 0,47,411.00 x of ₹1,92,983.0 0.00 0.00 0.00 0.00 he year	$\begin{array}{r} 2,41,81,244.00\\ 43,37,647.00\\ 74,30,097.00\\ \hline 1,35,739.00\\ 20,16,811.00\\ \underline{5,88,799.00}\\ 16,51,590.00\\ \underline{4,03,86,397.00}\\ 00 (P.Y. ₹3,84,169.00)\\ \hline 6,00,00,000.00\\ \underline{4,92,39,000.00}\\ \underline{8,27,640.00}\\ \hline \underline{5,00,66,640.00}\\ \hline \hline \hline \\ \hline$
<ul> <li>a) Security Deposits</li> <li>b) Advances to related parties (E</li> <li>c) Other advances (specify na</li> <li>i) Advances with Revenue</li> <li>ii) Income tax paid/deducti</li> <li>iii) Advance to suppliers</li> <li>iv) Advances recoverable i</li> <li>kind or for value to be</li> <li>v) Earnest money deposits</li> <li>vi) Prepaid expenses **</li> <li>vii)Preoperative Expenses</li> <li>* Includes UCST Reimbursement ** Includes unexpired insurance ₹</li> </ul> <b>13. EQUITY SHARE CAPITA</b> <ul> <li>AUTHORISED</li> <li>60,00,000 (p.y.60,00,000) equity</li> <li>ISSUED, SUBSCRIBED &amp; FU</li> <li>49,23,900 (p.y.49,23,900) equity</li> <li>Add: Forfeited shares</li> </ul> a) Reconciliation of the number of <ul> <li>Equity Shares</li> <li>At the beginning of the year</li> </ul>	Employee) ature) Authorities* ed at source in cash or received claim ₹ 4,98,230.00 (P.Y. ₹ 7/ 2,60,370.00 (P.Y. ₹2,04,630.0 L y shares of ₹10.00 each JLLY PAID UP y shares of ₹10.00 each fully shares of ₹10.00 each fully TLY PAID UP	0,03,689.00) <u>1,44</u> 00) and prepaid vehicle ta 6,00,00,00 7 paid up <u>4,92,39,00</u> <u>8,27,64</u> <u>5,00,66,64</u> <u>1020</u>	7,89,326.00 8,12,512.00 0,15,756.00 5,64,413.00 6,08,705.00 4,53,353.00 16,51,590.00 0,47,411.00 x of ₹1,92,983.0 0.00 0.00 0.00 0.00 0.00 0.00 0.00	$\begin{array}{r} 2,41,81,244.00\\ 43,37,647.00\\ 74,30,097.00\\ \hline 1,35,739.00\\ 20,16,811.00\\ \underline{5,88,799.00}\\ 16,51,590.00\\ \underline{4,03,86,397.00}\\ 00 (P.Y. ₹3,84,169.00)\\ \hline 6,00,00,000.00\\ \underline{4,92,39,000.00}\\ \underline{8,27,640.00}\\ \hline \underline{5,00,66,640.00}\\ \hline \hline \hline \\ \hline$
<ul> <li>a) Security Deposits</li> <li>b) Advances to related parties (E</li> <li>c) Other advances (specify na</li> <li>i) Advances with Revenue</li> <li>ii) Income tax paid/deducti</li> <li>iii) Advance to suppliers</li> <li>iv) Advances recoverable i</li> <li>kind or for value to be</li> <li>v) Earnest money deposits</li> <li>vi) Prepaid expenses **</li> <li>vii)Preoperative Expenses</li> <li>* Includes CGST Reimbursement</li> <li>** Includes unexpired insurance ₹</li> </ul> <b>13. EQUITY SHARE CAPITA</b> <ul> <li>AUTHORISED</li> <li>60,00,000 (p.y.60,00,000) equity</li> <li>ISSUED, SUBSCRIBED &amp; FU</li> <li>49,23,900 (p.y.49,23,900) equity</li> <li>Add: Forfeited shares</li> </ul>	Employee) ature) • Authorities* ed at source in cash or received ; claim ₹ 4,98,230.00 (P.Y. ₹ 74 2,60,370.00 (P.Y. ₹2,04,630.0) L / shares of ₹10.00 each //LLY PAID UP / shares of ₹10.00 each fully • shares outstanding at the beg 31-03-2 No. of shares	6,00,00,00 0,03,689.00) <u>1,4</u> 1,4 0) and prepaid vehicle ta 6,00,00,00 7 paid up 4,92,39,00 <u>8,27,64</u> 5,00,66,64 inning and at the end of t 020 Amount in (₹)	7,89,326.00 8,12,512.00 0,15,756.00 5,64,413.00 6,08,705.00 4,53,353.00 16,51,590.00 0,47,411.00 x of ₹1,92,983.0 0.00 0.00 0.00 0.00 he year	2,41,81,244.00 43,37,647.00 74,30,097.00 1,35,739.00 20,16,811.00 <u>5,88,799.00</u> 16,51,590.00 4,03,86,397.00 00 (P.Y. ₹3,84,169.00) 6,00,00,000.00 4,92,39,000.00 <u>8,27,640.00</u> <u>31-03-2019</u> es Amount in (₹) 0 4,92,39,000.00
<ul> <li>a) Security Deposits</li> <li>b) Advances to related parties (E</li> <li>c) Other advances (specify na</li> <li>i) Advances with Revenue</li> <li>ii) Income tax paid/deducti</li> <li>iii) Advance to suppliers</li> <li>iv) Advances recoverable i</li> <li>kind or for value to be</li> <li>v) Earnest money deposits</li> <li>vi) Prepaid expenses **</li> <li>vii)Preoperative Expenses</li> <li>* Includes UCST Reimbursement ** Includes unexpired insurance ₹</li> </ul> <b>13. EQUITY SHARE CAPITA</b> <ul> <li>AUTHORISED</li> <li>60,00,000 (p.y.60,00,000) equity</li> <li>ISSUED, SUBSCRIBED &amp; FU</li> <li>49,23,900 (p.y.49,23,900) equity</li> <li>Add: Forfeited shares</li> </ul> a) Reconciliation of the number of <ul> <li>Equity Shares</li> <li>At the beginning of the year</li> <li>Add: Issued during the year</li> <li>Outstanding at the end of the year</li> </ul>	Employee) ature) • Authorities* ed at source in cash or received • claim ₹ 4,98,230.00 (P.Y. ₹ 7/2,04,630.0) L f shares of ₹10.00 each ILLY PAID UP f shares of ₹10.00 each fully • shares of ₹10.00 e	(2 2 1 0,03,689.00) <b>1,4</b> 00) and prepaid vehicle ta 6,00,00,00 4 paid up <b>4,92,39,00</b> <u>8,27,64</u> <u>5,00,66,64</u> inning and at the end of to <u>020</u> <u>4,92,39,000,00</u>	7,89,326.00 8,12,512.00 0,15,756.00 5,64,413.00 6,08,705.00 4,53,353.00 (6,51,590.00) 0,47,411.00 x of ₹1,92,983.0 0.00 0.00 0.00 0.00 he year No. of shar 49,23,900	2,41,81,244.00 43,37,647.00 74,30,097.00 1,35,739.00 20,16,811.00 <u>5,88,799.00</u> 16,51,590.00 4,03,86,397.00 00 (P.Y. ₹3,84,169.00) 6,00,00,000.00 4,92,39,000.00 <u>8,27,640.00</u> <u>31-03-2019</u> es Amount in (₹) 0 4,92,39,000.00
<ul> <li>a) Security Deposits</li> <li>b) Advances to related parties (E</li> <li>c) Other advances (specify na</li> <li>i) Advances with Revenue</li> <li>ii) Income tax paid/deducti</li> <li>iii) Advance to suppliers</li> <li>iv) Advances recoverable i</li> <li>kind or for value to be</li> <li>v) Earnest money deposits</li> <li>vi) Prepaid expenses **</li> <li>vii)Preoperative Expenses</li> <li>* Includes CGST Reimbursement ** Includes unexpired insurance ₹</li> </ul> <b>13. EQUITY SHARE CAPITA</b> <ul> <li>AUTHORISED</li> <li>60,00,000 (p.y.60,00,000) equity</li> <li>ISSUED, SUBSCRIBED &amp; FU</li> <li>49,23,900 (p.y.49,23,900) equity</li> <li>Add: Forfeited shares</li> </ul> a) Reconciliation of the number of Equity Shares <ul> <li>At the beginning of the year</li> <li>Add: Issued during the year</li> </ul>	Employee) ature) • Authorities* ed at source in cash or received • claim ₹ 4,98,230.00 (P.Y. ₹ 7/2,04,630.0) L f shares of ₹10.00 each ILLY PAID UP f shares of ₹10.00 each fully • shares of ₹10.00 e	(2 2 1 0,03,689.00) <b>1,4</b> 00) and prepaid vehicle ta <b>6,00,00,00</b> 2 paid up <b>4,92,39,00</b> <u><b>8,27,64</b> <b>5,00,66,64</b> inning and at the end of to <u>020</u> Amount in (₹) 4,92,39,000.00</u>	7,89,326.00 8,12,512.00 0,15,756.00 5,64,413.00 6,08,705.00 4,53,353.00 (6,51,590.00) 0,47,411.00 x of ₹1,92,983.0 0.00 0.00 0.00 0.00 he year No. of shar 49,23,900	2,41,81,244.00 43,37,647.00 74,30,097.00 1,35,739.00 20,16,811.00 <u>5,88,799.00</u> 16,51,590.00 4,03,86,397.00 00 (P.Y. ₹3,84,169.00) 6,00,00,000.00 4,92,39,000.00 <u>8,27,640.00</u> <u>31-03-2019</u> es Amount in (₹) 0 4,92,39,000.00
<ul> <li>a) Security Deposits</li> <li>b) Advances to related parties (E</li> <li>c) Other advances (specify na</li> <li>i) Advances with Revenue</li> <li>ii) Income tax paid/deductiii) Advance to suppliers</li> <li>iv) Advances recoverable ikind or for value to be</li> <li>v) Earnest money deposits</li> <li>vi) Prepaid expenses **</li> <li>vii) Preoperative Expenses</li> <li>* Includes CGST Reimbursement of ** Includes unexpired insurance ₹</li> </ul> <b>13. EQUITY SHARE CAPITA</b> <ul> <li>AUTHORISED</li> <li>60,00,000 (p.y.60,00,000) equity</li> <li>ISSUED, SUBSCRIBED &amp; FU</li> <li>49,23,900 (p.y.49,23,900) equity</li> <li>Add: Forfeited shares</li> </ul> a) Reconciliation of the number of Equity Shares <ul> <li>At the beginning of the year</li> <li>Add: Issued during the year</li> <li>Outstanding at the end of the year</li> <li>b) Share holders holding more that</li> </ul>	Employee) ature) Authorities* ed at source in cash or received claim ₹ 4,98,230.00 (P.Y. ₹ 7/2,60,370.00 (P.Y. ₹2,04,630.00) L / shares of ₹10.00 each ULLY PAID UP / shares of ₹10.00 each fully shares of ₹10.00 each fully shares of ₹10.00 each fully (shares of \$10.00 each fully (shares of \$	( 2 2 3 3 3 3 3 3 3 3 3 3 3 3 3 3 3 3 3	7,89,326.00 8,12,512.00 0,15,756.00 5,64,413.00 6,08,705.00 4,53,353.00 (6,51,590.00) (4,	2,41,81,244.00 43,37,647.00 74,30,097.00 1,35,739.00 20,16,811.00 5,88,799.00 16,51,590.00 4,03,86,397.00 00 (P.Y. ₹3,84,169.00) 6,00,00,000.00 4,92,39,000.00 8,27,640.00 5,00,66,640.00 31-03-2019 res Amount in (₹) 0 4,92,39,000.00 31-03-2019 res Amount in (₹) 0 4,92,39,000.00 31-03-2019 res Amount in (₹) 0 4,92,39,000.00 31-03-2019
<ul> <li>a) Security Deposits</li> <li>b) Advances to related parties (E</li> <li>c) Other advances (specify na</li> <li>i) Advances with Revenue</li> <li>ii) Income tax paid/deducti</li> <li>iii) Advance to suppliers</li> <li>iv) Advances recoverable i</li> <li>kind or for value to be</li> <li>v) Earnest money deposits</li> <li>vi) Prepaid expenses **</li> <li>vii)Preoperative Expenses</li> <li>* Includes CGST Reimbursement</li> <li>** Includes unexpired insurance ₹</li> </ul> <b>13. EQUITY SHARE CAPITA</b> <ul> <li>AUTHORISED</li> <li>60,00,000 (p.y.60,00,000) equity</li> <li>ISSUED, SUBSCRIBED &amp; FU</li> <li>49,23,900 (p.y.49,23,900) equity</li> <li>Add: Forfeited shares</li> </ul> a) Reconciliation of the number of <ul> <li>Equity Shares</li> <li>At the beginning of the year</li> <li>Outstanding at the end of the year</li> <li>b) Share holders holding more that</li> </ul>	Employee) ature) • Authorities* ed at source in cash or received • claim ₹ 4,98,230.00 (P.Y. ₹ 7/2,60,370.00 (P.Y. ₹2,04,630.00 L / shares of ₹10.00 each //LLY PAID UP / shares of ₹10.00 each fully • • shares of \$10.00 each fully • shares \$	0,03,689.00) <u>1,4</u> 0,03,689.00) <u>1,4</u> 0) and prepaid vehicle ta 6,00,00,00 7 paid up <u>4,92,39,00</u> <u>8,27,64</u> 5,00,66,64 inning and at the end of to 020 Amount in (₹) 4,92,39,000.00 	7,89,326.00 8,12,512.00 0,15,756.00 5,64,413.00 6,08,705.00 4,53,353.00 16,51,590.00 0,47,411.00 x of ₹1,92,983.0 0.00 0.00 0.00 0.00 0.00 0.00 0.00	$\begin{array}{r} 2,41,81,244.00\\ 43,37,647.00\\ 74,30,097.00\\ \hline 1,35,739.00\\ 20,16,811.00\\ \underline{5,88,799.00}\\ 16,51,590.00\\ \underline{4,03,86,397.00}\\ 0 (P.Y. ₹3,84,169.00)\\ \hline 6,00,00,000.00\\ \underline{4,92,39,000.00}\\ \underline{8,27,640.00}\\ \underline{5,00,66,640.00}\\ \hline \hline \\ \hline \\ \underline{31.03-2019}\\ es \\ \hline \\ Amount in (₹)\\ \underline{31.4^{st} March, 2019}\\ \hline \\ \hline \\ \hline \\ \hline \\ 0 \\ \hline \\ \hline \\ 32.22\% \\ \hline \end{array}$
<ul> <li>a) Security Deposits</li> <li>b) Advances to related parties (E</li> <li>c) Other advances (specify na</li> <li>i) Advances with Revenue</li> <li>ii) Income tax paid/deducti</li> <li>iii) Advance to suppliers</li> <li>iv) Advances recoverable i</li> <li>kind or for value to be</li> <li>v) Earnest money deposits</li> <li>vi) Prepaid expenses **</li> <li>vii)Preoperative Expenses</li> <li>* Includes CGST Reimbursement ** Includes unexpired insurance ₹</li> </ul> <b>13. EQUITY SHARE CAPITA</b> AUTHORISED <ul> <li>60,00,000 (p.y.60,00,000) equity</li> <li>ISSUED, SUBSCRIBED &amp; FU</li> <li>49,23,900 (p.y.49,23,900) equity</li> <li>Add: Forfeited shares</li> </ul> a) Reconciliation of the number of <ul> <li>Equity Shares</li> <li>At the beginning of the year</li> <li>Outstanding at the end of the year</li> <li>b) Share holders holding more that</li> <li>Name of share holders</li> <li>Abhijit Barooah</li> <li>Derby Commodities Pvt. Ltd.</li> </ul>	Employee) ature) • Authorities* ed at source in cash or received • claim ₹ 4,98,230.00 (P.Y. ₹ 7 2,60,370.00 (P.Y. ₹ 2,04,630.0) L t t t t t t t t	0,03,689.00) <u>1,4</u> 0,03,689.00) <u>1,4</u> 0) and prepaid vehicle ta 6,00,00,00 7 paid up <u>4,92,39,00</u> <u>8,27,64</u> <u>5,00,66,64</u> inning and at the end of to <u>020</u> <u>Amount in (₹)</u> <u>4,92,39,000.00</u> <u></u>	7,89,326.00 8,12,512.00 0,15,756.00 5,64,413.00 6,08,705.00 4,53,353.00 16,51,590.00 0,47,411.00 x of ₹1,92,983.0 0.00 0.00 0.00 0.00 0.00 0.00 0.00	$\begin{array}{r} 2,41,81,244.00\\ 43,37,647.00\\ 74,30,097.00\\ \hline 1,35,739.00\\ 20,16,811.00\\ \underline{5,88,799.00}\\ 16,51,590.00\\ \underline{4,03,86,397.00}\\ 0 (P.Y. ₹3,84,169.00)\\ \hline 6,00,00,000.00\\ \underline{4,92,39,000.00}\\ \underline{8,27,640.00}\\ \underline{5,00,66,640.00}\\ \hline \hline \\ \hline 31-03-2019\\ \hline \\ \hline$
<ul> <li>a) Security Deposits</li> <li>b) Advances to related parties (E</li> <li>c) Other advances (specify na</li> <li>i) Advances with Revenue</li> <li>ii) Income tax paid/deducti</li> <li>iii) Advance to suppliers</li> <li>iv) Advances recoverable i</li> <li>kind or for value to be</li> <li>v) Earnest money deposits</li> <li>vi) Prepaid expenses **</li> <li>vii)Preoperative Expenses</li> <li>* Includes CGST Reimbursement</li> <li>** Includes unexpired insurance ₹</li> </ul> <b>13. EQUITY SHARE CAPITA</b> <ul> <li>AUTHORISED</li> <li>60,00,000 (p.y.60,00,000) equity</li> <li>ISSUED, SUBSCRIBED &amp; FU</li> <li>49,23,900 (p.y.49,23,900) equity</li> <li>Add: Forfeited shares</li> </ul> a) Reconciliation of the number of <ul> <li>Equity Shares</li> <li>At the beginning of the year</li> <li>Outstanding at the end of the year</li> <li>b) Share holders holding more that</li> </ul>	Employee) ature) • Authorities* ed at source in cash or received • claim ₹ 4,98,230.00 (P.Y. ₹ 7/2,60,370.00 (P.Y. ₹2,04,630.00 L / shares of ₹10.00 each //LLY PAID UP / shares of ₹10.00 each fully • • shares of \$10.00 each fully • shares \$	0,03,689.00) <u>1,4</u> 0,03,689.00) <u>1,4</u> 0) and prepaid vehicle ta 6,00,00,00 7 paid up <u>4,92,39,00</u> <u>8,27,64</u> 5,00,66,64 inning and at the end of to 020 Amount in (₹) 4,92,39,000.00 	7,89,326.00 8,12,512.00 0,15,756.00 5,64,413.00 6,08,705.00 4,53,353.00 16,51,590.00 0,47,411.00 x of ₹1,92,983.0 0.00 0.00 0.00 0.00 0.00 0.00 0.00	$\begin{array}{r} 2,41,81,244.00\\ 43,37,647.00\\ 74,30,097.00\\ \hline 1,35,739.00\\ 20,16,811.00\\ \underline{5,88,799.00}\\ 16,51,590.00\\ \underline{4,03,86,397.00}\\ 0 (P.Y. ₹3,84,169.00)\\ \hline 6,00,00,000.00\\ \underline{4,92,39,000.00}\\ \underline{8,27,640.00}\\ \underline{5,00,66,640.00}\\ \hline \hline \\ \hline 31-03-2019\\ \hline \\ \hline$

c) Rights, preferences and restrictions attached to shares

The Company has only one class of equity shares having a par value of  $\overline{\mathbf{x}}10$  each. Each shareholder is eligible for one vote per share held. The dividend proposed by the Board of Directors is subject to the approval of the shareholders in the ensuing Annual General Meeting, except in case of interim dividend. In the event of liquidation, the equity shareholders are eligible to receive the remaining assets of the Company after distribution of all preferential amount, in proportion to their shareholding.

#### **14. OTHER EQUITY**

Particulars	Capital Reserve	General reserve	Retained Earnings	Other	Equity Portion of Compound Financial Instruments*	
Balance as on 1 <sup>st</sup> April 19	-	20,00,00,000.00	26,26,79,128.00	-	1,98,000.00	46,28,77,128.00
Add: Profit during the year			2,84,94,028.00			2,84,94,028.00
Less: Transferred to Reserve		1,00,00,000.00	(1,00,00,000.00)			-
Less: Dividend		-	(59,08,680.00)			(59,08,680.00)
Less: Dividend distribution tax		-	(12,14,543.00)			(12,14,543.00)
Less: Taxation relating to prior years		-	(13,60,127.00)			(13,60,127.00)
Balance as at 31 <sup>st</sup> March,2020	-	21,00,00,000.00	27,26,89,806.00	-	1,98,000.00	48,28,87,806.00

\* Note:- Equity Portion of Compound Financial Instruments includes interest free loan from AIDC.

Particulars	Capital Reserve	General reserve	Retained Earnings	()ther	Equity Portion of Compound Financial Instruments*	
Balance as on 1 <sup>st</sup> April 18	-	19,00,00,000.00	23,71,49,001.00	-	1,98,000.00	42,73,47,001.00
Add: Profit during the year			4,62,77,164.00			4,62,77,164.00
Less: Transferred to Reserve		1,00,00,000.00	(1,00,00,000.00)			-
Less: Dividend		-	(59,08,680.00)			(59,08,680.00)
Less: Dividend distribution tax		-	(12,02,865.00)			(12,02,865.00)
Less: Taxation relating to prior years		-	(36,35,492.00)			(36,35,492.00)
Balance as at 31 <sup>st</sup> March,2019	-	20,00,00,000.00	26,26,79,128.00	-	1,98,000.00	46,28,77,128.00

\* Note:- Equity Portion of Compound Financial Instruments includes interest free loan from AIDC.

#### 15. NON CURRENT LIABILITIES FINANCIAL LIABILITIES BORROWINGS Secured

Term loans from Bank (SBI)

<u>18,76,82,811.00</u> <u>18,76,82,811.00</u>

#### <u>23,03,85,419.00</u> <u>23,03,85,419.00</u>

- Note: i) Term loan of ₹29.00 crore (p.y. ₹29.00 crore) for Samaguri Project from State Bank of India is secured by way of equitable mortgage on land measuring 6769.29 sq. meter, along with factory building, located at Gendhali Bebejia, Nagaon and hypothecation of plant & machinery in that plot. Collateral security of EM on the existing factory land measuring 8254.25 sq. mt with factory building located at Saukuchi, Guwahati. Monthly repayment is ₹20.00 lakhs, starting in April, 2018 and last instalment is due in March, 2025. There is no default of Principal and interest payment.
  - ii) Term loan of ₹1.69 crores (p.y. ₹1.69 crore) for DA (expansion) Project from State Bank of India is secured by way of equitable mortgage on land measuring 8254.25 sq. meters at Saukuchi, Guwahati along with factory building and hypothecation over plant & machinery located in that plot. Monthly repayment is @ ₹3.52 lakhs, last instalment due on 01.03.2022. There is no default of principal and interest payment.
  - iii) Two directors of the company have personally guaranteed the repayment of the above two loans.
  - iv) Collateral security of first charge on the current assets of the company for the above two loans.
  - v) Car loan of ₹24.00 lakhs (p.y. ₹24.00 lakhs) is secured by hypothecation of the vehicle and personal guarantee of a director. The loan is repayable in 84 EMI of ₹40,776.00 each, last installment was due on 07-12-2019.

#### 16. NON-CURRENT PROVISIONS

a) Provision	for employee	henefits

i)Provision for gratuity	3.88.117.00	11,21,501.00
ii)Provision for leave encashment	24,01,320.00	23,22,558.00
b) Others		<u> </u>
	<u>27,89,437.00</u>	34,44,059.00

The Company makes annual contribution to the Employee's Group Gratuity-cum-Life Assurance Scheme of the Life Insurance Corporation of India, a funded defined benefit plan for eligible employees. The scheme provides for lump sum payment to vested employees at retirement, death while in employment or on termination of employment of an amount equivalent to 15 days salary payable for each completed year of service or thereof in excess of 6 months subject to a maximum of ₹15 lacs. Vesting occurs upon completion of 5 years of service. The present value of the defined benefit obligation and the related current service cost were measured using the Projected Unit Credit Method with actuarial valuations being carried out at each balance sheet date.

17. DEFERRED TAX LIABILITIES	<u>1,98,78,205.00</u>	1,86,85,932.00
	<u>1,98,78,205.00</u>	<u>1,86,85,932.00</u>

### 18. OTHER NON CURRENT LIABILITIES

a)Advance	-	-
b)Others*	<u>94,28,541.00</u> <u>94,28,541.00</u>	<u>82,97,237.00</u> 82,97,237.0
*Interest free security deposit received from dealers/ customers again	st cylinder holding.	
19. CURRENT LIABILITIES		
FINANCIAL LIABILITIES		
BORROWINGS Secured		
Loans repayable on demand Working capital loan from SBI, Guwahati	<u>5,33,66,720.00</u> 5,33,66,720.00	<u>4,94,45,181.0</u> <u>4,94,45,181.0</u>
<ul><li>i)Working capital loan is secured by hypothecation of entire stocks, extension of charge on fixed assets of projects financed by SBI.</li><li>ii) Two Directors of the Company have personally guaranteed the result.</li></ul>		and collateral security of
20. TRADE PAYABLES		
a) Micro and small enterprises		-
b) Others	50,87,469.00 1,84,3	<u>1,84,39,762.00</u> 39,762.00
information collected by the Management.		
a) Current maturities of long term borrowings b) Interest accrued but not due on borrowings c) Unpaid dividend	4,26,24,000.00 22,32,768.00 <u>9,60,620.00</u> 4.58,17.388.00	22,26,184.0 9,07,220.0
<ul> <li>21. OTHER FINANCIAL LIABILITIES</li> <li>a) Current maturities of long term borrowings</li> <li>b) Interest accrued but not due on borrowings</li> <li>c) Unpaid dividend</li> </ul>	22,32,768.00	22,26,184.0 9,07,220.0
<ul> <li>21. OTHER FINANCIAL LIABILITIES <ul> <li>a) Current maturities of long term borrowings</li> <li>b) Interest accrued but not due on borrowings</li> <li>c) Unpaid dividend</li> </ul> </li> <li>22. OTHER CURRENT LIABILITIES</li> </ul>	22,32,768.00 <u>9,60,620.00</u> <u>4,58,17,388.00</u>	22,26,184.0 9,07,220.0 4,11,77,842.0
<ul> <li>21. OTHER FINANCIAL LIABILITIES <ul> <li>a) Current maturities of long term borrowings</li> <li>b) Interest accrued but not due on borrowings</li> <li>c) Unpaid dividend</li> </ul> </li> <li>22. OTHER CURRENT LIABILITIES <ul> <li>a) Advance received from customers</li> </ul> </li> </ul>	22,32,768.00 <u>9,60,620.00</u> <u>4,58,17,388.00</u> 9,36,984.00	22,26,184.0 <u>9,07,220.0</u> 4,11,77,842.0 12,99,453.0
<ul> <li>21. OTHER FINANCIAL LIABILITIES <ul> <li>a) Current maturities of long term borrowings</li> <li>b) Interest accrued but not due on borrowings</li> <li>c) Unpaid dividend</li> </ul> </li> <li>22. OTHER CURRENT LIABILITIES</li> </ul>	22,32,768.00 <u>9,60,620.00</u> <u>4,58,17,388.00</u>	22,26,184.0 9,07,220.0 4,11,77,842.0 12,99,453.0 39,88,342.0
<ul> <li>21. OTHER FINANCIAL LIABILITIES <ul> <li>a) Current maturities of long term borrowings</li> <li>b) Interest accrued but not due on borrowings</li> <li>c) Unpaid dividend</li> </ul> </li> <li>22. OTHER CURRENT LIABILITIES <ul> <li>a) Advance received from customers</li> <li>b) Salary, wages, bonus and other employee payable</li> </ul> </li> </ul>	22,32,768.00 <u>9,60,620.00</u> <u>4,58,17,388.00</u> 9,36,984.00 37,14,659.00	22,26,184.0 9,07,220.0 4,11,77,842.0 12,99,453.0 39,88,342.0 1,19,06,529.0
<ul> <li>21. OTHER FINANCIAL LIABILITIES <ul> <li>a) Current maturities of long term borrowings</li> <li>b) Interest accrued but not due on borrowings</li> <li>c) Unpaid dividend</li> </ul> </li> <li>22. OTHER CURRENT LIABILITIES <ul> <li>a) Advance received from customers</li> <li>b) Salary, wages, bonus and other employee payable</li> </ul> </li> </ul>	$\begin{array}{r} 22,32,768.00\\ \underline{9,60,620.00}\\ 4,58,17,388.00\\ \hline \end{array}$	3,80,44,438.0 22,26,184.0 9,07,220.00 4,11,77,842.0 12,99,453.00 39,88,342.00 1,19,06,529.00 1,71,94,324.00 of ₹58,28,548.00 (P.Y
<ul> <li>21. OTHER FINANCIAL LIABILITIES <ul> <li>a) Current maturities of long term borrowings</li> <li>b) Interest accrued but not due on borrowings</li> <li>c) Unpaid dividend</li> </ul> </li> <li>22. OTHER CURRENT LIABILITIES <ul> <li>a) Advance received from customers</li> <li>b) Salary, wages, bonus and other employee payable</li> <li>c) Other payables *</li> </ul> </li> <li>Sincludes electricity bill accrued but not due ₹ 83,24,386.00 (P.Y. ₹ 23,20,620.00)</li> <li>23. CURRENT PROVISIONS</li> </ul>	$\begin{array}{r} 22,32,768.00\\ \underline{9,60,620.00}\\ 4,58,17,388.00\\ \hline \end{array}$	22,26,184.0 9,07,220.0 4,11,77,842.0 12,99,453.00 39,88,342.0 1,19,06,529.0 1,71,94,324.00
<ul> <li>21. OTHER FINANCIAL LIABILITIES <ul> <li>a) Current maturities of long term borrowings</li> <li>b) Interest accrued but not due on borrowings</li> <li>c) Unpaid dividend</li> </ul> </li> <li>22. OTHER CURRENT LIABILITIES <ul> <li>a) Advance received from customers</li> <li>b) Salary, wages, bonus and other employee payable</li> <li>c) Other payables *</li> </ul> </li> <li>23. CURRENT PROVISIONS <ul> <li>a) Provision for employee benefits</li> </ul> </li> </ul>	22,32,768.00 <u>9,60,620.00</u> <u>4,58,17,388.00</u> 9,36,984.00 37,14,659.00 <u>1,41,52,934.00</u> <u>1,88,04,577.00</u> 95,85,909.00) and other liabilities	22,26,184.0 9,07,220.0 4,11,77,842.0 12,99,453.00 39,88,342.0 1,19,06,529.0 1,71,94,324.00 of ₹58,28,548.00 (P.*
<ul> <li>21. OTHER FINANCIAL LIABILITIES <ul> <li>a) Current maturities of long term borrowings</li> <li>b) Interest accrued but not due on borrowings</li> <li>c) Unpaid dividend</li> </ul> </li> <li>22. OTHER CURRENT LIABILITIES <ul> <li>a) Advance received from customers</li> <li>b) Salary, wages, bonus and other employee payable</li> <li>c) Other payables *</li> </ul> </li> <li>Sincludes electricity bill accrued but not due ₹ 83,24,386.00 (P.Y. ₹ 23,20,620.00)</li> <li>23. CURRENT PROVISIONS <ul> <li>a) Provision for employee benefits</li> <li>Provision for bonus</li> </ul> </li> </ul>	22,32,768.00 <u>9,60,620.00</u> <u>4,58,17,388.00</u> 9,36,984.00 37,14,659.00 <u>1,41,52,934.00</u> <u>1,88,04,577.00</u> 95,85,909.00) and other liabilities 14,17,134.00	22,26,184.0 9,07,220.00 4,11,77,842.0 12,99,453.00 39,88,342.00 1,19,06,529.00 1,71,94,324.00 of ₹58,28,548.00 (P.Y 20,00,757.00
<ul> <li>21. OTHER FINANCIAL LIABILITIES <ul> <li>a) Current maturities of long term borrowings</li> <li>b) Interest accrued but not due on borrowings</li> <li>c) Unpaid dividend</li> </ul> </li> <li>22. OTHER CURRENT LIABILITIES <ul> <li>a) Advance received from customers</li> <li>b) Salary, wages, bonus and other employee payable</li> <li>c) Other payables *</li> </ul> </li> <li>23. CURRENT PROVISIONS <ul> <li>a) Provision for employee benefits</li> </ul> </li> </ul>	22,32,768.00 <u>9,60,620.00</u> <u>4,58,17,388.00</u> 9,36,984.00 37,14,659.00 <u>1,41,52,934.00</u> <u>1,88,04,577.00</u> 95,85,909.00) and other liabilities	22,26,184.0 9,07,220.00 4,11,77,842.0 12,99,453.00 39,88,342.00 1,19,06,529.00 1,71,94,324.00 of ₹58,28,548.00 (P.Y
<ul> <li>21. OTHER FINANCIAL LIABILITIES <ul> <li>a) Current maturities of long term borrowings</li> <li>b) Interest accrued but not due on borrowings</li> <li>c) Unpaid dividend</li> </ul> </li> <li>22. OTHER CURRENT LIABILITIES <ul> <li>a) Advance received from customers</li> <li>b) Salary, wages, bonus and other employee payable</li> <li>c) Other payables *</li> </ul> </li> <li>23. CURRENT PROVISIONS <ul> <li>a) Provision for employee benefits</li> <li>Provision for leave encashment</li> </ul> </li> <li>24. CURRENT TAX LIABILITIES (Net)</li> </ul>	22,32,768.00 <u>9,60,620.00</u> <u>4,58,17,388.00</u> 9,36,984.00 37,14,659.00 <u>1,41,52,934.00</u> <u>1,88,04,577.00</u> 95,85,909.00) and other liabilities 14,17,134.00 <u>25,06,878.00</u>	22,26,184.0 9,07,220.0 4,11,77,842.0 12,99,453.00 39,88,342.0 1,19,06,529.0 1,71,94,324.00 of ₹58,28,548.00 (P. 20,00,757.00 19,47,758.0
<ul> <li>21. OTHER FINANCIAL LIABILITIES <ul> <li>a) Current maturities of long term borrowings</li> <li>b) Interest accrued but not due on borrowings</li> <li>c) Unpaid dividend</li> </ul> </li> <li>22. OTHER CURRENT LIABILITIES <ul> <li>a) Advance received from customers</li> <li>b) Salary, wages, bonus and other employee payable</li> <li>c) Other payables *</li> </ul> </li> <li>23. CURRENT PROVISIONS <ul> <li>a) Provision for employee benefits</li> <li>Provision for leave encashment</li> </ul> </li> <li>24. CURRENT TAX LIABILITIES (Net) Current</li> </ul>	22,32,768.00 <u>9,60,620.00</u> <u>4,58,17,388.00</u> 9,36,984.00 37,14,659.00 <u>1,41,52,934.00</u> <u>1,88,04,577.00</u> 95,85,909.00) and other liabilities 14,17,134.00 <u>25,06,878.00</u>	22,26,184.0 9,07,220.0 4,11,77,842.0 12,99,453.00 39,88,342.0 1,19,06,529.0 1,71,94,324.00 of ₹58,28,548.00 (P. 20,00,757.00 19,47,758.0
<ul> <li>21. OTHER FINANCIAL LIABILITIES <ul> <li>a) Current maturities of long term borrowings</li> <li>b) Interest accrued but not due on borrowings</li> <li>c) Unpaid dividend</li> </ul> </li> <li>22. OTHER CURRENT LIABILITIES <ul> <li>a) Advance received from customers</li> <li>b) Salary, wages, bonus and other employee payable</li> <li>c) Other payables *</li> </ul> </li> <li>23. CURRENT PROVISIONS <ul> <li>a) Provision for employee benefits</li> <li>Provision for leave encashment</li> </ul> </li> <li>24. CURRENT TAX LIABILITIES (Net) <ul> <li>Current</li> <li>Current tax liability</li> </ul> </li> </ul>	22,32,768.00 <u>9,60,620.00</u> <u>4,58,17,388.00</u> 9,36,984.00 37,14,659.00 <u>1,41,52,934.00</u> <u>1,88,04,577.00</u> 95,85,909.00) and other liabilities 14,17,134.00 <u>25,06,878.00</u> <u>39,24,012.00</u>	22,26,184.0 9,07,220.0 4,11,77,842.0 12,99,453.00 39,88,342.0 1,19,06,529.0 1,71,94,324.00 of ₹58,28,548.00 (P. 20,00,757.00 19,47,758.0
<ul> <li>21. OTHER FINANCIAL LIABILITIES <ul> <li>a) Current maturities of long term borrowings</li> <li>b) Interest accrued but not due on borrowings</li> <li>c) Unpaid dividend</li> </ul> </li> <li>22. OTHER CURRENT LIABILITIES <ul> <li>a) Advance received from customers</li> <li>b) Salary, wages, bonus and other employee payable</li> <li>c) Other payables *</li> </ul> </li> <li>23. CURRENT PROVISIONS <ul> <li>a) Provision for employee benefits</li> <li>Provision for leave encashment</li> </ul> </li> <li>24. CURRENT TAX LIABILITIES (Net) Current</li> </ul>	22,32,768.00 <u>9,60,620.00</u> <u>4,58,17,388.00</u> 9,36,984.00 37,14,659.00 <u>1,41,52,934.00</u> <u>1,88,04,577.00</u> 95,85,909.00) and other liabilities 14,17,134.00 <u>25,06,878.00</u>	22,26,184.0 9,07,220.0 4,11,77,842.0 12,99,453.00 39,88,342.0 1,19,06,529.0 1,71,94,324.00 of ₹58,28,548.00 (P. 20,00,757.00 19,47,758.0

25. REVENUE FROM OPERATIONS		
a) Sales of products (excluding inter branch sales)*	36,60,92,141.00	34,16,73,974.00
b) Sales of services	1,10,66,252.00	1,36,37,283.00
c) Other operating revenue (Government grant)	4,98,230.00	70,03,689.00
d) Construction income	7,70,40,616.00	4,77,72,127.00
*Excluded inter branch sale ₹ 8,26,75,367.00 (P.Y. ₹ 6,65,68,235.00)	45,46,97,239.00	41,00,87,073.00

#### **26. OTHER INCOME**

a) Interest income on			
Bank deposits	1,18,75,201.00		
Less: Excess accounted in F.Y. 2018-19	20,87,827.00	97,87,374.00	1,39,91,453.00
Others *		4,96,003.00	3,150.00
b) Gain on investment carried at FVTPL			
i) Long term gain		65,780.00	3,41,397.00
ii) Short term gain		5,20,027.00	3,81,975.00
iii) Fair value of Current investments		6,849.00	3,45,418.00
c) Misc. Income		-	1,05,82,192.00
d) Other gain and (losses)			
Net gain(losses) on foreign currency transaction	ons	2,00,122.00	-
e) Profit/(Loss) from sale of assets (net)		-	2,209.00
f) Other non-operating income **		3,48,532.00	1,87,736.00
		1,14,24,687.00	2,58,35,530.00

\*Load Security interest received from APDCL ₹4,96,003.00, \*\* Cash back from Fleet Card ₹3,09,567.00, Insurance claim received ₹38,600.00

27.COST OF MATERIALS CONSUMED		
a) Raw materials consumed*		
Opening Stock	55,95,050.00	31,60,713.00
Add: Purchase & Other Direct Expenses	2,75,76,232.00	3,87,25,845.00
	3,31,71,282.00	4,18,86,558.00
Less: Closing Stock	29,06,530.00	55,95,050.00
	3,02,64,752.00	3,62,91,508.00
b) Stores & spares consumed	80,77,119.00	62,12,892.00
-	3,83,41,871.00	4,25,04,400.00
*Includes calcium carbide ₹1,86,06,782/- and Ammonium nitra		

All the materials, stores and spares consumed during the year are indigenous.

8. PURCHASE OF STOCK IN TRADE				
Purchase of stock in trade*	<u>1,60,37,161.00</u> 1,60,37,161.00	<u>43,31,133.00</u> 43,31,133.00		
*Excludes inter branch purchase ₹8,26,75,373.00 (P.Y. ₹6,65,68,235.00)				
9. CHANGES IN INVENTORIES OF FINISHED GOODS, (includin	g			
Raw materials, Stock in trade and work-in-progress)				
Opening balance				
a) Finished goods	69,50,666.00	31,07,625.00		
b) Stock in trade	1,36,823.00	1,13,406.00		
c) Work-in-progress	<u>3,68,57,782.00</u>	1,52,08,001.00		
Total opening balance	4,39,45,271.00	1,84,29,032.00		
Closing balance				
a) Finished goods	52,68,577.00	69,50,666.00		
b) Stock in trade	1,28,745.00	1,36,823.00		
c) Work-in-progress	1,50,71,870.00	3,68,57,782.00		
Total closing balance	2,04,69,192.00	4,39,45,271.00		
	2,34,76,079.00	(2,55,16,239.00)		
0. EMPLOYEES BENEFIT EXPENSES				
a) Salary & wages, bonus etc	3,56,86,536.00	3,57,37,575.00		
b) Contribution to Provident & other funds *	25,81,373.00	39,73,691.00		
c) Staff welfare	8,31,035.00	8,24,415.00		
	3,90,98,944.00	4,05,35,681.00		

\*Includes EPF ₹17,68,574.00 ( ₹18,13,480.00, ESIC ₹4,24,682.00 ( ₹5,84,357.00) and gratuity fund contribution ₹3,88,117.00 (₹15,75,854.00).

31.FINANCE COST		
a) Interest on term loan	2,46,81,592.00	2,76,81,666.00
b) Interest on Loan Against Deposits	23,08,911.00	-
c) Interest on working capital loan	40,08,503.00	37,92,467.00
d) Interest to others	11,758.00	3,17,170.00
e) Bank guarantee commission & charges	8,09,970.00	9,95,432.00
	3,18,20,734.00	3,27,86,735.00

#### **32.OTHER EXPENSES**

Power cost		10,35,71,621.00	10,95,49,644.00
Distribution expenses		2,94,10,457.00	2,45,48,194.00
Travelling & conveyance		8,67,124.00	11,61,581.00
Printing & stationery		2,56,965.00	2,31,639.00
Telephone, fax & internet		2,96,591.00	2,96,911.00
Postage		29,074.00	45,959.00
Advertisement		1,23,528.00	77,932.00
Books & periodicals		3,135.00	18,171.00
Directors' sitting fees		1,30,000.00	1,77,500.00
Director's Commission		2,97,434.00	4,84,775.00
Donation		11,000.00	55,750.00
Miscellaneous expenses		81,804.00	75,142.00
House rent		12,40,000.00	12,27,875.00
Insurance		4,45,638.00	4,52,019.00
Membership & subscription		1,37,597.00	96,500.00
Petrol, oil & lubricant		2,17,482.00	3,56,658.00
Professional fees		3,74,154.00	5,35,371.00
Rates & taxes		3,29,614.00	2,31,626.00
Repairs & AMC:		20,13,903.00	
Building	4,78,684.00		6,94,777.00
Machinery	9,48,801.00		14,09,382.00
Motor vehicles	1,47,827.00		1,84,848.00
Computer	2,01,990.00		3,35,060.00
Others	2,36,601.00		1,72,037.00
Lime sludge disposal expense		2,92,905.00	6,58,550.00
Loss on Sale of Assets		45,272.00	-
Bad debt written off		-	1,09,609.00
Provision for bad debts		3,48,770.00	-
Security expenses		18,15,615.00	18,40,131.00
Statutory fees		3,53,276.00	13,40,229.00
Payment to auditors (ref. Note 28(11)		75,000.00	44,000.00
Registrars & share transfer expenses		12,000.00	12,000.00
Recruitment expenses		10,000.00	-
Office electricity expenses		2,99,324.00	2,67,546.00
Corporate social responsibility (CSR) ex	kpenditure	29,93,000.00	7,12,105.00
Expenses against construction income		7,51,00,232.00	7,81,51,406.00
		22,11,82,514.00	22,55,54,927.00

#### Notes on Financial Statements for the year ended 31<sup>st</sup> March,2020 (Contd.)

#### **33. DEFERRED TAX**

The current year Deferred tax liability of Rs. 11,92,273/- has been debited to Statement of Profit & Loss. Details are as below:

Particulars	31-03-2020	Current year charge/(credit)	
Deferred tax liability			
Depreciation & amortization (A)	2,00,19,46	6 1,45,532	1,98,73,934
Deferred tax assets			
Leave salary (B)	1,41,26	61 (10,46,741)	11,88,002
Deferred tax liability/(assets) (net) (A)-(B)	1,98,78,20	11,92,273	1,86,85,932
34. Foreign exchange transactions			
<ul> <li>a) Value of import: <ol> <li>Raw materials</li> <li>Component and spare parts</li> <li>Capital goods</li> <li>Advance for capital goods</li> <li>Advance for Stores &amp; Spares</li> </ol> </li> <li>b) Expenditure in foreign currency: <ol> <li>On account of royalty, know-how, professional and consultancy fee &amp; interes</li> <li>Others</li> <li>Advance for expenses</li> </ol> </li> <li>c) Value of imported raw materials, spares and component and percentage with indigenous of each with total consumption</li> </ul>	: : est :	Rs. 62,90,615/- NIL NIL s.1,23,85,972/- (1	(P.Y. NIL) .Y.Rs. 12,99,971/-) (P.Y. NIL) (P.Y. NIL) (P.Y. NIL) (P.Y. NIL) P.Y. Rs. 3,45,500/-) Y. Rs. 35,88,087/-) (P.Y. 19.25%)
<ul> <li>d) Dividends remitted in foreign currency: <ol> <li>No. of non-resident shareholders</li> <li>No of share held by them</li> <li>Amount of dividend paid</li> </ol> </li> <li>e) Earning in foreign exchange: <ol> <li>Export of goods calculated on FOB basis</li> <li>Royalty, know-how, professional &amp; consultation fee</li> <li>Interest and dividend</li> <li>Other income, indicating the nature there</li> </ol> </li> </ul>	:	NIL NIL NIL NIL NIL NIL	(P.Y. NIL) (P.Y. NIL) (P.Y. NIL) (P.Y. NIL) (P.Y. NIL) (P.Y. NIL) (P.Y. NIL)
<b>35.</b> The figures related to previous year have been	reclassified, whe	erever necessary.	
36. Earnings per share (EPS) – Basic & Diluted	l :	Rs. 5.79	(P.Y. Rs. 9.40)
37. Contingent liabilities to the extent not provi	ded		
a.Bank guarantees given by bank on behalf of the c	ompany: Rs	s. 3,58,00,607.00 (P.Y	7. Rs. 5,52,47,743.00)

b.Excise Duty of Rs 22,93,920/-

In view of appeal filed by the department before Gauhati High Court against order of Custom, Excise & Service Tax Appellate Tribunal. The liability was arisen out of disallowance of CENVAT credit which was availed by Company during the period April'10 to April'11.

#### c.Excise Duty of Rs 15,95,332/-

In view of Company's appeal was rejected by Custom, Excise & Service Tax Appellate Tribunal. The liability was arisen out of disallowance of refund pertaining to period Nov.'07 to June.'08 under notification no. 32/99-CE dated 08/07/1999. The company has filed appeal before Gauhati High Court.

#### d. Excise Duty of Rs 50,94,772/-

In view of the Supreme Court order no. Ref: CIVIL APPEAL No. 2256-2263 of 2020 (arising out of S.L.P. (C) Nos. 28194-28201/2010) dated 22<sup>nd</sup> April 2020, the excise duty of Rs 50,94,772/- received by the Company is shown as contingent liability. The company is in the process of filing a review petition with the Supreme court.

- 38. Amount due and outstanding to be credited to Investor Education & Protection Fund: NIL (P.Y. NIL).
- 39. The value of contract outstanding on capital account at year end less advance is estimated at Rs. Nil (P.Y. Rs. NIL)
- 40. The Company is engaged in the business of manufacture, trading, services and construction of facilities of industrial & medical gases and natural gas, which is a single business segment as per Ind AS-108. All the activities of the Company are in India and hence is a single geographical segment.

#### Notes on Financial Statements for the year ended 31 st March, 2020 (Contd.)

41	Revenue from sales of products and services :	Current year	Previous year
	a)Products Sale of gases	<u>36,60,92,141.00</u> 36,60,92,141.00	<u>34,16,73,974.00</u> 34,16,73,974.00
	b)Services		
	Sale of services	$\frac{1,10,66,252.00}{1,10,66,252.00}$	<u>1,36,37,283.00</u> <u>1,36,37,283.00</u>
	c) Other operating revenue		
	i) NEIIPP incentive	<u>4,98,230.00</u> 4,98,230.00	70,03,689.00 70,03,689.00
	d) Constructions income	7 <u>,70,40,616.00</u> <b>7</b> ,70,40,616.00	<u>4,77,72,127.00</u> 4,77,72,127.00
	Total	45,46,97,239.00	41,00,87,073.00
42	Payment to auditors :	Current year	Previous year
	Statutory audit fe	60,000.00	27,500.00
	Taxation matters	15,000.00	11,000.00
	For other services		5,500.00
	Total	75,000.00	44,000.00

#### 43 Managerial remuneration to managing director during the year was Rs. 28,09,034.00

	Current year	Previous year
Salay	21,15,000.00	19,35,000.00
House rent allowance/accommodation	3,60,000.00	3,60,000.00
Contriburion to EPF	21,600.00	21,600.00
Medical reimbursement	15,000.00	15,000.00
Commission payable on profit	<u>2,97,434.00</u>	4,84,775.00
Total	28,09,034.00	28,16,375.00

#### 44. Related party disclosures:

a) List of related parties with whom the company has entered into transactions during the year in the ordinary course of business.

> Relation **Common Directors**

Director Relative of Director

	Party
A)	Assam Air Products (P) Ltd.
B)	Mrs. Anamika Chowdhary

D)	IVII S.	лпаппка	Chowuna
$(\mathbf{n})$	3.4	17.1	D 1

C) Mrs. Kalpana Barooah

b)	Related	party	transactions:
----	---------	-------	---------------

) Related party transactions:				(Amount in ₹)
Transactions	(A)	<b>(B</b> )	(C)	Total
Sales	15,08,35,729	-	-	15,08,35,729
House rent paid	-	8,80,000	360,000	12,40,000
Debit balance as on 31-03-20	10,20,173	-	-	10,20,173

#### **INDEPENDENT AUDITORS' REPORT**

#### To, The Members of Premier Cryogenics Limited

#### **Report on the audit of the Consolidated Financial Statements**

#### Opinion

We have audited the accompanying consolidated financial statements of **Premier Cryogenics Limited** (hereinafter referred to as "the Holding Company"), its subsidiaries (the Holding Company and subsidiaries together referred to as "the Group") comprising of the Consolidated Balance Sheet as at **31<sup>st</sup> March 2020**, the Consolidated Statement of Profit and Loss, including other comprehensive income, the Consolidated Statement of Cash Flows and the Consolidated Statement of Changes in Equity for the year then ended, and notes to the consolidated Financial Statements, including a summary of significant accounting policies and other explanatory information (hereinafter referred to as the "Consolidated Financial Statements").

In our opinion and to the best of our information and according to the explanations given to us, the aforesaid Consolidated Financial Statements give the information required by the Companies Act, 2013, as amended ("the Act") in the manner so required and give a true and fair view in conformity with the accounting principles generally accepted in India, of the consolidated state of affairs of the Group as at March 31, 2020, their consolidated profit including other comprehensive income, their cash flows and the consolidated statement of changes in equity for the year ended on that date.

#### **Basis for Opinion**

We conducted our audit of the Consolidated Financial Statements in accordance with the Standards on Auditing (SAs) as specified under section 143 (10) of the Act, 2013. Our responsibilities under those Standards are further described in the Auditor's Responsibilities for the Audit of the Consolidated Financial Statements section of our report. We are independent of the Group in accordance with the 'Code of Ethics' issued by the Institute of Chartered Accountants of India together with the ethical requirements that are relevant to our audit of the Consolidated Financial Statements under the provisions of the Act and the rules thereunder, and we have fulfilled our other ethical responsibilities in accordance with these requirements and the code of ethics.

We believe that the audit evidence we have obtained is sufficient and appropriate to provide a basis for our opinion on the Consolidated Financial Statements.

#### Key audit matters

Key audit matters are those matters that, in our professional judgement, were of most significance in our audit of the Consolidated Financial Statements for the financial year ended 31<sup>st</sup> March 2020. These matters were addressed in the context of our audit of the consolidated financial statements as a whole, and in forming our opinion thereon, and we do not provide a separate opinion on these matters.

#### Information other than the ConsolidatedFinancial Statements and Auditors' Report thereon

The Holding Company's Board of Directors is responsible for the preparation of the other information. The other information comprises the information included in the Board's Report including Annexures to Board's Report, Business Responsibility Report but does not include the Consolidated Financial Statements and our Auditor's Report thereon.

Our opinion on the ConsolidatedFinancial Statements does not cover the other information and we do not express any form of assurance conclusion thereon.

In connection with our audit of the consolidated financial statements, our responsibility is to read the other information and, in doing so, consider whether the other information is materially inconsistent with the consolidated financial statements or our knowledge obtained during the course of our audit or otherwise appears to be materially misstated.

If, based on the work we have performed, we conclude that there is a material misstatement of this other information, we are required to report that fact. We have nothing to report in this regard.

#### Management's responsibility for the consolidated financial statements

The Holding Company's Board of Directors is responsible for preparation and presentation of these Consolidated Financial Statements in terms of requirement of the Act that give a true and fair view of the consolidated financial position, consolidated financial performance including other comprehensive income, consolidated cash flows and consolidated statement of changes in equity of the Group in accordance with the accounting principles generally accepted in India, including the Indian Accounting Standards (Ind AS) specified under section 133 of the Act read with the Companies (Indian Accounting Standards) Rules, 2015, as amended. The respective Board of Directors of the companies included in the Group are responsible for maintenance of adequate accounting records in accordance with the provisions of the Act for safeguarding of the assets of the Group and for preventing and detecting frauds and other irregularities; selection and application of appropriate accounting policies; making judgements and estimates that are reasonable and prudent; and the design, implementation and maintenance of adequate internal financial controls, that were operating effectively for ensuring the accuracy and completeness of the accounting records, relevant to the preparation of the Consolidated Financial Statements that give a true and fair view and are free from material misstatement, whether due to faurd or error, which has been used for the preparation of the Consolidated Financial Statements by the Directors of the Holding Company, as aforesaid.

In preparing the Consolidated Financial Statements, the respective Board of Directors of the companies included in the Group are responsible for assessing the ability of the Group to continue as a going concern, disclosing, as applicable, matters related to going concern and using the going concern basis of accounting unless management either intends to liquidate the Group or to cease operations, or has no realistic alternative but to do so.

The respective Board of Directors of the companies included in the Group are also responsible for overseeing the financial reporting process of the Group.

#### Auditor's responsibilities for the audit of the consolidated financial statements

Our objectives are to obtain reasonable assurance about whether the consolidated financial statements as a whole are free from material misstatement, whether due to fraud or error, and to issue an auditor's report that includes our opinion. Reasonable assurance is a high level of assurance, but is not a guarantee that an audit conducted in accordance with SAs will always detect a material misstatement when it exists. Misstatements can arise from fraud or error and are considered material if, individually or in the aggregate, they could reasonably be expected to influence the economic decisions of users taken on the basis of these consolidated financial statements.

As part of an audit in accordance with SAs, we exercise professional judgment and maintain professional skepticism throughout the audit. We also:

- Identify and assess the risks of material misstatement of the consolidated financial statements, whether due to fraud or error, design and perform audit procedures responsive to those risks, and obtain audit evidence that is sufficient and appropriate to provide a basis for our opinion. The risk of not detecting a material misstatement resulting from fraud is higher than for one resulting from error, as fraud may involve collusion, forgery, intentional omissions, misrepresentations, or the override of internal control.
- Obtain an understanding of internal control relevant to the audit in order to design audit procedures that are appropriate in the circumstances. Under section 143(3)(i) of the Companies Act, 2013, we are also responsible for expressing our opinion on whether the Holding Company has adequate internal financial controls with reference to the Consolidated Financial Statements in place and the operating effectiveness of such controls
- Evaluate the appropriateness of accounting policies used and the reasonableness of accounting estimates and related disclosures made by management.
- Conclude on the appropriateness of management's use of the going concern basis of accounting and, based on the audit evidence obtained, whether a material uncertainty exists related to events or conditions that may cast significant doubt on the ability od the Group to continue as a going concern. If we conclude that a material uncertainty exists, we are required to draw attention in our auditor's report to the related disclosures in the consolidated financial statements or, if such disclosures are inadequate, to modify our opinion. Our conclusions are based on the audit evidence obtained up to the date of our auditor's report. However, future events or conditions may cause the Group to cease to continue as a going concern.
- Evaluate the overall presentation, structure and content of the consolidated financial statements, including the disclosures, and whether the consolidated financial statements represent the underlying transactions and events in a manner that achieves fair presentation.
- Obtain sufficient appropriate audit evidence regarding the financial information of the entities or business activities within the Group of which we are independent auditors and whose financial information we have audited, to express an opinion on the Consolidated Financial Statements. We are responsible for the direction, supervision and performance of the audit of the financial statements of which we are the independent auditors.

We communicate with those charged with governance of the Holding Company and such other entities included in the Consolidated Financial Statements of which we are the independent auditors regarding, among other matters, the planned scope and timing of the audit and significant audit findings, including any significant deficiencies in internal control that we identify during our audit.

We also provide those charged with governance with a statement that we have complied with relevant ethical requirements regarding independence, and to communicate with them all relationships and other matters that may reasonably be thought to bear on our independence, and where applicable, related safeguards.

From the matters communicated with those charged with governance, we determine those matters that were of most significance in the audit of the consolidated financial statements for the financial year ended 31<sup>st</sup> March 2020 and are therefore the key audit matters. We describe these matters in our auditor's report unless law or regulation precludes public disclosure about the matter or when, in extremely rare circumstances, we determine that a matter should not be communicated in our report because the adverse consequences of doing so would reasonably be expected to outweigh the public interest benefits of such communication.

#### Report on other legal and regulatory requirements

As required by Section 143(3) of the Act, based on our audit, we report that:

- a)We have sought and obtained all the information and explanations which to the best of our knowledge and belief were necessary for the purposes of our audit of the aforesaid Consolidated Financial Statements;
- b)In our opinion, proper books of account as required by law relating to preparation of the aforesaid consolidation of the financial statements have been kept so far as it appears from our examination of those books;

- c)The consolidated balance sheet, the consolidated statement of profit and loss including other comprehensive income, the Consolidated Cash Flow Statement and the Consolidated Statement of Changes in Equity dealt with by this report are in agreement with the books of account maintained for the purpose of preparation of the Consolidated Financial Statements;
- d)In our opinion, the aforesaid consolidated financial statements comply with the accounting standards specified under section 133 of the Act, read with Companies (Indian Accounting Standards) Rules, 2015, as amended;
- e)On the basis of the written representations received from the directors of the Holding Company as on March 31, 2020 taken on record by the Board of Directors of the Holding Company, none of the directors of the group companies is disqualified as on March 31, 2020 from being appointed as a director in terms of Section 164 (2) of the Act;
- f)With respect to the adequacy of the internal financial controls over financial reporting of the Company with reference to these Consolidated Financial Statements of the Holding Company and operating effectiveness of such controls, refer to our separate report in Annexure "A" to this report;
- g)In our opinion, the managerial remuneration for the year ended 31<sup>st</sup> March, 2020 has been paid / provided by the Holding Company and its subsidiaries to their directors in accordance with the provisions of Section 197 read with Schedule V to the Act; and
- h)With respect to the other matters to be included in the Auditor's Report in accordance with Rule 11 of the Companies (Audit and Auditors) Rules, 2014 as amended, in our opinion and to the best of our information and according to the explanations given to us;
  - a. The Consolidated Financial Statements has disclosed the impact of pending litigation on its consolidated financial position of the Group as referred to **Note No. 37** (b) and **37** (c)to the Consolidated Financial Statements.
  - b. Provision has been made in the Consolidated Financial Statements, as required under the applicable law or accounting standards, for material foreseeable losses, if any on long-term contracts including derivative contracts; and
  - c. There has been no delay in transferring amounts, required to be transferred, to the Investor Education and Protection Fund by the Holding Company and its subsidiary during the year ended 31<sup>st</sup> March 2020.

**For Singhi & Co.** *Chartered Accountants* FRN: 302049E

CA Sandeep Khaitan Partner M. No.: 058080 UDIN: 20058080AAAAAS4278

#### Place: Guwahati Date: 31.07.2020

## Annexure-A to the Independent Auditor's Report of even date on the Consolidated Financial Statement of Premier Cryogenics Limited

## Report on the Internal Financial Controls under Clause (i) of Sub Section 3 of Section 143 of the Companies Act, 2013 ("the Act")

In conjunction with our audit of the Consolidated Financial Statements of **Premier Cryogenics Limited**, as of and for the year ended 31<sup>st</sup> March, 2020, we have audited the internal financial controls over financial reporting of **Premier Cryogenics Limited** (hereinafter referred to as the "Holding Company") and its subsidiary as of that date.

#### Management's Responsibility for Internal Financial Controls:

The respective Board of Directors of the Holding Company and its subsidiary is responsible for establishing and maintaining internal financial control; based on the internal control over financial reporting criteria established by the Holding Company considering the essential components of internal control stated in the Guidance Note on Audit of Internal Financial Controls over Financial Reporting (the "Guidance Note") issued by the Institute of Chartered Accountants of India. These responsibilities include the design, implementation and maintenance of adequate Internal Financial Controls that were operating effectively for ensuring the orderly and efficient conduct of its business, including adherence to the respective company's policies, the safeguarding of its assets, the prevention and detection of frauds and errors, the accuracy and completeness of the accounting records, and the timely preparation of reliable financial information, as required under the Companies Act, 2013.

#### Auditor's Responsibility

Our responsibility is to express an opinion on the Holding Company and its subsidiary's Internal Financial Controls over financial reporting with reference to these Consolidated Financial Statements based on our audit. We conducted our audit in accordance with the Guidance Note and the Standards on Auditing as specified under section 143(10) of the Companies Act 2013, to the extent applicable to an audit of Internal Financial Controls and both issued by the Institute of Chartered Accountants of India. Those Standards and the Guidance Note requires that we comply with ethical requirements and plan and perform the audit to obtain reasonable assurance about whether adequate Internal Financial Controls over financial reporting with reference to these Consolidated Financial Statements was established and maintained and if such controls operated effectively in all material respects.

Our audit involves performing procedures to obtain audit evidence about the adequacy of the Internal Financial Controls system over financial reporting with reference to these Consolidated Financial Statements and their operating effectiveness. Our audit of Internal Financial Controls over Financial Reporting with reference to these Consolidated Financial Statements included obtaining an understanding of Internal Financial Controls over financial reporting with reference to these Consolidated Financial Statements included obtaining an understanding of Internal Financial Controls over financial reporting with reference to these Consolidated Financial Statements, assessing the risk that a material weakness exists, and testing and evaluating the design and operating effectiveness of internal control based on the assessed risk. The procedures selected depend on the Auditors judgement, including the assessment of the risk of material misstatement of the financial statements, whether due to fraud or error.

We believe that the audit evidence we have obtained is sufficient and appropriate to provide a basis for our audit opinion on the Internal Financial Controls system over financial reporting with reference to these Consolidated Financial Statements.

#### Meaning of Internal Financial Control over Financial Reporting

A Company's Internal Financial Controls system over financial reporting with reference to these Consolidated Financial Statements is a process designed to provide reasonable assurance regarding the reliability of financial reporting and the preparation of financial statements for external purposes in accordance with generally accepted accounting principles. A company's Internal Financial Controls system over financial reporting with reference to these Consolidated Financial Statements includes those policies and procedures that (1) pertain to the maintenance of records that, in reasonable detail, accurately and fairly reflect the transactions and dispositions of the assets of the company; (2) provide reasonable assurance that transactions are recorded as necessary to permit preparation of financial statements in accordance with generally accepted accounting principles, and that receipts and expenditures of the company are being made only in accordance with authorisations of management and directors of the company; and (3) provide reasonable assurance regarding prevention or timely detection of unauthorised acquisition, use, or disposition of the Company's assets that could have a material effect on the financial statements.

#### Inherent Limitations of Internal Financial Control over financial reporting

Because of the inherent limitations of Internal Financial Controls over financial reporting with reference to these Consolidated Financial Statements, including the possibility of collusion or improper management overrides of controls, material misstatement due to error or fraud may occur and not be detected. Also, projections of any evaluation of the Internal Financial Controls over financial reporting with reference to these Consolidated Financial Statements to future periods are subjected to the risk that the Internal Financial Controls over financial reporting with reference to these Consolidated Financial Statements may become inadequate because of changes in conditions, or that the degree of compliance with the policies or procedures may deteriorate.

#### Opinion

In our opinion, to the best of the information and explanations given to us, the Holding Company and its subsidiary have, maintained in all material respects, an adequate Internal Financial Controls system over financial reporting with reference to these Consolidated Financial Statements and such Internal Financial Controls over financial reporting with reference to these Consolidated Financial Statements were operating effectively as at 31<sup>st</sup> March, 2020, based on the Internal Control over financial reporting criteria established by the Company considering the essential components of internal control stated in the Guidance Note on Audit of Internal Financial Controls over Financial Reporting issued by the Institute of Chartered Accountants of India.

**For Singhi & Co.** Chartered Accountants FRN: 302049E

**CA Sandeep Khaitan** Partner M. No. 058080

UDIN: 20058080AAAAAS4278

Place: Guwahati Date: 31.07.2020

### CONSOLIDATED BALANCE SHEET AS AT 31<sup>ST</sup> MARCH, 2020

PARTICULARS	NOTE NO.	AS AT 31 <sup>ST</sup> MARCH, 2020 (Rupees)	AS AT 31 <sup>ST</sup> MARCH, 2019 (Rupees)
ASSETS			
1. Non-current assets			
a) Property, plant and equipment	3	42,10,53,713.00	45,48,55,286.00
b) Capital work-in-progress	3	-	14,20,013.00
c) Intangible assets	3	-	-
d) Financial Assets		1 00 00 000 00	1 00 00 000 00
i) Investment	4	1,09,20,000.00	1,09,20,000.00
ii) Other financial assets	5	15,40,97,645.00	14,05,67,581.00
d) Other non-current assets	6	15,87,390.00	32,38,982.00
2. Current assets	-		
a) Inventories	7	3,02,74,016.00	5,58,66,064.00
b) Financial assets	0		4 25 57 400 00
i) Investments	8	9,60,06,849.00	4,25,57,498.00
ii) Trade receivables	9	10,24,90,605.00	9,45,19,404.00
iii) Cash & cash equivalents	10	2,74,48,369.00	3,14,399.00
iv) Bank balance other than iii) abo	ve 11 12	2,34,85,576.00	5,93,50,420.00 4,03,86,397.00
c) Other current assets TOTAL ASSETS	12	<u>1,49,47,411.00</u> 88,23,11,574.00	<u>4,03,86,397.00</u> 90,39,96,044.00
		<u>88,23,11,574.00</u>	90,39,90,044.00
EQUITY AND LIABILITIES			
Equity			
a) Equity share capital	13	5,00,66,640.00	5,00,66,640.00
b) Other equity	14	48,26,25,377.00	46,26,54,878.00
Minority Interest		(1,651.00)	(1,245.00)
LIABILITIES			
1. Non-current liabilities			
a) Financial liabilities			
Borrowings	15	18,76,82,811.00	23,03,85,419.00
b) Provisions	16	27,89,437.00	34,44,059.00
c) Deferred tax liabilities (Net)	17	1,98,78,205.00	1,86,85,932.00
d) Other non-current liabilities	18	94,28,541.00	82,97,237.00
2. Current liabilities			- ,- ,
a) Financial liabilities			
i) Borrowings	19	5,33,66,720.00	4,94,45,181.00
ii) Trade payables	20	50,87,469.00	1,84,39,762.00
iii) Other current financial liabilities		4,58,17,388.00	4,11,77,842.00
b) Other current liabilities	22	1,90,73,877.00	1,74,51,824.00
c) Provisions	23	39,24,012.00	39,48,515.00
d) Current tax liabilities (Net)	24	25,72,748.00	
TOTAL EQUITY AND LIABILITH	ES	88,23,11,574.00	90,39,96,044.00
See accompanying notes to the financial stat	tements		
<u> </u>			

Signed in terms of our report of even date

For Singhi & Co.Chartered AccountantsFirm Registration No. 302049ESd/-CA Sandeep KhaitanPartnerMembership No. 058080Place: GuwahatiARCIDate: 31st July,2020Chief

Sd/-ARCHANA BARUAH Chief Financial Officer Sd/-ANJAN TALUKDAR Company Secretary For and on behalf of the Board

Sd/-ABHIJIT BAROOAH

Managing Director

Sd/-ANAMIKA CHOWDHARY Director

### STATEMENT OF CONSOLIDATED PROFIT AND LOSS FOR THE YEAR ENDED 31<sup>ST</sup> MARCH, 2020

PARTICULARS	NOTE NO.	YEAR ENDED 31 <sup>ST</sup> MARCH'20 (Rupees)	YEAR ENDED 31 <sup>ST</sup> MARCH'19 (Rupees)
REVENUE			
Revenue from operations	25	45,46,97,239.00	41,00,87,073.00
Other income	26	<u>1,14,24,687.00</u>	2,58,35,530.00
Total revenue		46,61,21,926.00	43,59,22,603.00
EXPENSES:			
Cost of materials consumed	27	3,83,41,871.00	4,25,04,400.00
Purchases of stock-in-trade	28	1,60,37,161.00	43,31,133.00
Changes in inventories of finished go	ods		
work-in-progress and stock-in-trade	29	2,34,76,079.00	(2,55,16,239.00)
Employees benefits expenses	30	3,90,98,944.00	4,05,35,681.00
Finance cost	31	3,18,20,734.00	3,27,86,735.00
Depreciation and amortisation expense	ses 1&3	5,45,28,290.00	5,44,36,708.00
Other expenses	32	22,12,23,099.00	22,57,79,422.00
Total expenses		42,45,26,178.00	37,48,57,840.00
Profit/(Loss) before exceptional iter	ms and taxes	4,15,95,748.00	6,10,64,763.00
Exceptional items		-	-
Profit/(Loss) before tax		4,15,95,748.00	6,10,64,763.00
Tax expenses:			
(a) Current tax		1,19,50,032.00	<b>1,25,67,132</b> .00
(b) Deferred tax		<u>11,92,273.00</u>	24,44,962.00
Total tax expenses		<u>1,31,42,305.00</u>	1,50,12,094.00
Profit/(Loss) for the period from cont	inuing operations	2,84,53,443.00	4,60,52,669.00
Profit/(Loss) from discontinued operation		-	-
Tax expenses of discontinued operati		-	-
Profit/(Loss) from discontinuing open		-	-
Profit/(Loss) for the period after ta		2,84,53,443.00	4,60,52,669.00
Other comprehensive income			
(a) i) Items that will not be reclassified	ed to profit or loss (net of	f tax) -	-
ii) Income tax relating to items that to profit or loss			
(b) i) Items that will be reclassified to	profit or loss	•	-
i) Income tax relating to items that	t will be reclassified	-	-
to profit or loss	at will be reclassified		
TOTAL COMPREHENSIVE INC	OME FOR THE YEAI	R 2,84,53,443.00	4,60,52,669.00
Earnings per equity share			
Basic and diluted earnings per share:		5.78	9.35
See accompanying notes to the financial	statements		
Signed in terms of our report of even date	2	For and	on behalf of the Board
For Singhi & Co.			
Chartered Accountants			
Firm Registration No. 302049E		Sd/-	
Sd/-		ABHIJIT BA	
CA Sandeep Khaitan Partner		ľ	Managing Director

Partner Membership No. 058080 Place: Guwahati Date: 31<sup>st</sup> July,2020

Sd/-ARCHANA BARUAH Chief Financial Officer Sd/-ANJAN TALUKDAR Company Secretary Sd/-ANAMIKA CHOWDHARY Director

### CONSOLIDATED CASH FLOW STATEMENT FOR THE YEAR ENDED ON 31<sup>ST</sup> MARCH' 2020

	Particulars	As at 31 <sup>st</sup> March, 2020	As at 31 <sup>st</sup> March, 2019
A.	CASH FLOW FROM OPERATING ACTIVITIES Net profit before tax as per Profit & Loss Account Add/(Less): Adjustments:	4,15,95,748.00	6,10,64,763.00
	Depreciation & Amortization Expenses Profit/(loss) on Sale of Property	5,45,28,290.00 45,272.00	5,44,36,708.00 (2,209.00)
	Interest Income Other Non Operating Income	(1,02,83,377.00) (3,48,532.00)	(1,39,94,603.00) (1,07,69,928.00)
	Gain on Sale of Investments Operating Profit before working capital changes	(5,92,656.00) 8,49,44,745.00	(10,68,790.00) 8,96,65,941.00
	Adjustment for change in: (Increase)/Decrease in Trade Receivables (Increase)/Decrease in Other Current Assets	(79,71,201.00) 5,10,31,034.00	(1,39,26,207.00) (1,91,97,492.00)
	& short term loans and advances. Increase/(Decrease) in Trade Payable & Current Liabilities <b>Cash generated from Operations</b> Direct Taxes Paid <b>Net Cash Flow from operating activities</b>	$\frac{(77,69,819.00)}{12,02,34,759.00}$ $\frac{(1,07,37,411.00)}{10,94,97,348.00}$	$\frac{-87,51,313.00}{6,52,93,555.00}$ $\frac{(1,64,82,871.00)}{4,88,10,684.00}$
B.	CASH FLOW FROM INVESTING ACTIVITIES Acquisition of Fixed Assets Investment in Capital Work-in-Progress (Increase)/Decrease in Non Current Assets (Increase)/Decrease in Investments Interest Income Gain on Sale of Investments Other Operating Revenue	$(1,91,20,397.00) \\ 14,20,013.00 \\ (1,35,30,064.00) \\ (5,34,49,351.00) \\ 1,02,83,377.00 \\ 5,92,656.00 \\ \hline 3,48,532.00 \\ \hline (7,34,55,234.00) \\ (7,3$	$(1,47,97,896.00) \\ (49,702.00) \\ (1,28,29,323.00) \\ (1,95,86,177.00) \\ 1,39,94,603.00 \\ 10,68,790.00 \\ \underline{1,07,69,928.00} \\ (2,14,29,777.00) \\ (2$
C.	CASH FLOW FROM FINANCING ACTIVITIES Issue of Share Capital Increase in Borrowing Dividend & Dividend Tax paid Increase / Decrease in Other Non Current Liabilities NET INCREASE / (DECREASE) IN CASH AND CASH EQUIVALENTS (A+B+C)	$(3,87,81,069.00) \\ (71,23,223.00) \\ \underline{11,31,304.00} \\ (4,47,72,988.00) \\ \underline{(87,30,874.00)}$	1,000.00 (1,79,99,621.00) (71,11,545.00) <u>10,11,802.00</u> (2,40,98,364.00) <u>32,82,543.00</u>
	Cash and Cash Equivalents at the beginning of the year Cash and Cash Equivalents at the Closing of the year	5,96,64,819.00 <u>5,09,33,945.00</u> <u>87,30,874.00</u>	5,63,82,276.00 <u>5,96,64,819.00</u> <u>32,82,543.00</u>

Notes referred to above form an integral part of Financial Statements

As per our Report of even date attached.

For Singhi & Co. Chartered Accountants Firm Registration No. 302049E Sd/-CA Sandeep Khaitan Partner Membership No. 058080 Place: Guwahati A

Date: 31<sup>st</sup> July,2020

Sd/-ARCHANA BARUAH Chief Financial Officer Sd/-ANJAN TALUKDAR Company Secretary

Sd/-ANAMIKA CHOWDHARY

Managing Director

Director

For and on behalf of the Board

Sd/-ABHIJIT BAROOAH

#### Notes to the financial statements for the year ended March 31, 2020

#### **1 SIGNIFICANT ACCOUNTING POLICIES**

a) Principles of Consolidation

The Consolidated Financial Statement ("CFS") relate to Premier Cryogenics Limited ("the Company") and it's subsidiary (the company and it's subsidiary collectively referred to as "the Group"). The Consolidated Financial Statement have been prepared on the the following basis:

- i) The financial statement of the Company and its subsidiary Companies are combined on a line by line basisby adding together the book values of like items of assets, liabilities, income and expenses, after fully eliminating intra group balances and intra group transactions resulting in unrealized profits or losses in accordance with Indian Accounting Standard 110 "Consolidated Financial Statements".
- ii) The consolidated financial statements are prepared to the extent possible by using uniform accounting policies for like transactions and other events in similar circumstances and are presented in the same manner as the Company's separate financial statements except as otherwise stated.
- b) The subsidiary company PCL Power Private Limited is included in the consolidation and the Company's holding therein is 99%
- c) These consolidated financial statement were approved for issue by the Board of Directors of the Company on 30<sup>th</sup> May 2019

#### 2 OTHER SIGNIFICANT ACCOUNTING POLICIES

These are set out under "Significant Accounting Policies" as given in the Company's separate financial statement.

		GROSS	BLOCK			DEPREC	IATION		NET BI	LOCK
Assets	As on	Addition	Disposed	As on	Opening	During	Deduction	Total	As on	As on
Assets	01.04.19	during	off	31.03.20	balance	the	during	up to	31.03.20	31.03.19
		the year	-		01.04.19	Year	the year	31.03.20		
B)Tangible assets		, i i i i i i i i i i i i i i i i i i i								
Land	3,03,89,447	-	-	3,03,89,447	-	-	-	-	3,03,89,447	3,03,89,4
Buildings	9,16,72,310	21,29,425	-	9,38,01,735	2,00,29,835	38,50,732	-	2,38,80,567	6,99,21,168	7,16,42,4
Plant & equipment	36,50,84,492	69,29,855	-	37,20,14,347	11,57,93,007	3,55,89,829	-	15,13,82,836	22,06,31,511	24,92,91,4
Furniture & fixture	65,40,013	1,42,223	-	66,82,236	45,83,313	6,25,353	-	52,08,666	14,73,570	19,56,7
Vehicle	4,08,13,314	-	22,74,936	3,85,38,378	2,38,00,230	35,84,518	21,61,189	2,52,23,559	1,33,14,819	1,70,13,0
Computer	31,95,808	29,746	-	32,25,554	22,62,933	5,81,116	-	28,44,049	3,81,505	9,32,8
Misc. fixed assets	1,33,05,505	3,51,323	-	1,36,56,828	94,62,349	9,17,059	-	1,03,79,408	32,77,420	38,43,1
Elec. installation	4,29,33,541	13,18,667	-	4,42,52,208	1,46,05,240	30,86,158	-	1,76,91,398	2,65,60,810	2,83,28,3
Water system	85,82,185	7,52,800	-	93,34,985	35,02,694	9,06,484	-	44,09,178	49,25,807	50,79,4
Cryogenic tank	5,73,19,480	75,34,833	-	6,48,54,313	2,10,12,492	22,43,848	-	2,32,56,340	4,15,97,973	3,63,06,9
Gas cylinder	6,75,04,889 72,73,40,984	- 1,91,88,872	- 22.74.936	6,75,04,889 74,42,54,920	5,74,33,605 27,24,85,698	14,91,601 5,28,76,698	- 21.61.189	5,89,25,206 32,32,01,207	85,79,683 42,10,53,713	1,00,71,2 45,48,55,2
B) Intangible asse		1,91,00,072	22,7 1,750	/ 1, 12,0 1,720	27,21,00,070	5,20,70,070	21,01,107	52,52,01,207	12,10,00,710	10,10,00,2
Software	75,540	-	-	75,540	75,540	-	-	75,540	-	-
Total	72,74,16,524	1,91,88,872	22,74,936	74,43,30,460		5,28,76,698	21,61,189	32,32,76,747	42,10,53,713	45,48,55,2
Previous year	71,51,65,582	1,70,28,139	47,77,196	72,74,16,525	22,23,25,283	5,27,85,118	25,49,162	27,25,61,239	45,48,55,286	49,28,40,2
C)Capital work-in	n-progress			•					-	14,20,0
	INVEST	MENT			М	AS AT 3 ARCH, 20 (Rupe	20		AS AT 31 <sup>ST</sup> RCH, 2019 (Rupees)	
ION CLIDDENT										
ON CURRENT										
nvestment measu	ured at Cos	st)								
nvestment measu Investment in equ	ured at Cos	st)								
nvestment measu	ured at Cos	st)				-		-		
nvestment measu Investment in equ Quoted: Unquoted:	ured at Cos uity instru	st)				-		-		
Investment measu Investment in equipation Quoted:	ured at Cos uity instru	st)				-		-		
nvestment measu Investment in equ Quoted: Unquoted:	ared at Cos uity instrum nt	st) ments				-		-		

## Notes on Consolidated Financial Statements for the year ended 31<sup>st</sup> March, 2020 3.\_\_\_\_\_

Unquoted:		
Other investment		
Bamboo Technology Park Ltd.		
10,92,000 (p.y.10,92,000) equity shares of $\gtrless$ 10.00 each fully paid	<u>1,09,20,000.00</u>	1,09,20,000.00
Total	1,09,20,000.00	1,09,20,000.00
5. OTHER FINANCIAL ASSETS		
Unsecured considered good		
i) Capital advances	38,35,073.00	1,08,49,247.00
ii)Advances other than capital advances		
a) Security deposits	2,22,36,580.00	1,67,52,275.00
b) Advance to related parties	-	-
c) Other advances	-	-
iii) Bank deposits with more than 12 months maturity*	12,80,25,992.00	11,29,66,059.00
15,4	10,97,645.00	14,05,67,581.00
*Bank deposits of ₹ 4,03,99,496/- (P.Y. ₹ 5,31,62,648/-) pledged to bank	k against Bank Guarantee and LC	C issued.
6. OTHER NON CURRENT ASSETS		
i) Preoperative Expenses	48,71,171.00	65,22,761.00
Add: During the year	-	-
Less: Amortised during the year	16,51,592.00	16,51,590.00
Less: Current Asset	16,51,590.00	16,51,590.00
Balance at year end	15,67,990.00	32,19,582.00
ii) Preliminary Expenses (To the extent not written off)	19,400.00	19,400.00
n) i renning Zhpenses (re uie entent not written on)	15,87,390.00	32,38,982.00
Miscellaneous expenses (establishment, salary, insurance, etc.) for Samagu		
7. INVENTORIES		
a) Raw materials	29,06,530.00	55,95,050.00
b) Work in progress (Contract job)	1,50,71,870.00	3,68,57,782.00
c) Finished goods	52,68,577.00	69,50,665.00
d) Stock in trade (in respect goods acquired for trading)	1,28,745.00	1,36,823.00
e) Stores & spares	68,98,295.00	63,25,744.00
Inventories are valued at cost or net realizable value, whichever is low		5,58,66,064.00

#### 8. CURRENT INVESTMENT

8. CURRENT INVESTMENT				
Quoted				
Investment in Mutual Funds i) ABSL Low Duration Fund-Grow	th Docular Dian			50 35 493 00
ii)DSP Liquidity Fund – Regular Pl	8	- 1 50	06,849.00	50,35,483.00
iii)DSP Overnight Fund – Regular I		6,60,00,000	· ·	_
iv)DSP Savings Fund – Regular Pla		1,50,00,000		-
v)Franklin India Banking and PSU			-	1,50,91,272.00
vi)ICICI Prudential Saving Fund-G	rowth		-	50,02,066.00
vii)SBI DualAdvantageFund-SeriesxvII-			-	23,09,920.00
viii)SBI Saving Fund – Regular Pla	n - Growth		-	<u>1,51,18,757.00</u>
		<u>9,60,06,849.</u>	<u>00</u>	4,25,57,498.00
9. TRADE RECEIVABLES				
Secured considered good			-	-
Unsecured considered good		10,2	8,39,375.00	9,45,19,404.00
Less: Expected Credit Losses	5		3,48,770.00	-
L L		10,2	4,90,605.00	9,45,19,404.00
10. CASH & CASH EQUIVAL	ENTS			
a)Cash in hand	21(10)		97,226.00	1,67,754.00
b)Balance with banks :			77,220.00	1,07,754.00
i) In current accounts			1,43,478.00	1,46,645.00
	maturity of loss than three		, ,	1,40,045.00
ii) Bank deposit with original	maturity of less than three			3,14,399.00
			74,48,369.00	3,14,399.00
<b>11. BANK BALANCE OTHER</b>		I EQUIVALENTS		
Earmarked balance with bank		10.0		
In current account for unpaid d	ividend		3,820.00	9,50,420.00
Bank deposit with original matur than 3 months*	ity of less than twelve mon			<u>5,84,00,000.00</u> 5,02,50,420,00
*Bank deposits of ₹ Nil (P.Y. ₹ 2	$220.00.000/_)$ pledged to be	2,34,85 ank against Bank Guran		<u>5,93,50,420.00</u>
-		ank against Dank Guran		
12. OTHER CURRENT ASSET				
Unsecured considered good u	inless otherwise stated			
	1			
Advance other than capital ac	lvance			
Advance other than capital ac a) Security Deposits		51 75	- 6.00	- 44 470 00
Advance other than capital ac a) Security Deposits b) Advances to related parties (E	mployee)	51,75	- 6.00	- 44,470.00
Advance other than capital ac a) Security Deposits b) Advances to related parties (E c) Other advances (specify na	mployee) ature)	,		,
Advance other than capital ac a) Security Deposits b) Advances to related parties (E c) Other advances (specify na i) Advances with Revenue	mployee) nture) Authorities*	6	7,89,326.00	2,41,81,244.00
Advance other than capital ac a) Security Deposits b) Advances to related parties (E c) Other advances (specify na i) Advances with Revenue ii) Income tax paid/deducted	mployee) nture) Authorities*	6 2	7,89,326.00 8,12,512.00	2,41,81,244.00 43,37,647.00
Advance other than capital ac a) Security Deposits b) Advances to related parties (E c) Other advances (specify na i) Advances with Revenue ii) Income tax paid/deducto iii) Advance to suppliers	mployee) ature) Authorities* ed at source	6 2	7,89,326.00	2,41,81,244.00
Advance other than capital ac a) Security Deposits b) Advances to related parties (E c) Other advances (specify na i) Advances with Revenue ii) Income tax paid/deducto iii) Advance to suppliers iv) Advances recoverable i	mployee) ature) Authorities* ed at source n cash or	6 2 1	7,89,326.00 8,12,512.00 0,15,756.00	2,41,81,244.00 43,37,647.00 74,30,097.00
Advance other than capital ac a) Security Deposits b) Advances to related parties (E c) Other advances (specify na i) Advances with Revenue ii) Income tax paid/deducto iii) Advance to suppliers iv) Advances recoverable i kind or for value to be	mployee) ature) Authorities* ed at source n cash or received	6 2 1	7,89,326.00 8,12,512.00 0,15,756.00 5,64,413.00	2,41,81,244.00 43,37,647.00 74,30,097.00 1,35,739.00
Advance other than capital ac a) Security Deposits b) Advances to related parties (E c) Other advances (specify na i) Advances with Revenue ii) Income tax paid/deducto iii) Advance to suppliers iv) Advances recoverable i kind or for value to be v) Earnest money deposits	mployee) ature) Authorities* ed at source n cash or received	6 2 1	7,89,326.00 8,12,512.00 0,15,756.00 5,64,413.00 6,08,705.00	2,41,81,244.00 43,37,647.00 74,30,097.00 1,35,739.00 20,16,811.00
Advance other than capital ac a) Security Deposits b) Advances to related parties (E c) Other advances (specify na i) Advances with Revenue ii) Income tax paid/deducto iii) Advance to suppliers iv) Advances recoverable i kind or for value to be v) Earnest money deposits vi) Prepaid expenses **	mployee) ature) Authorities* ed at source n cash or received	6 2 1	7,89,326.00 8,12,512.00 0,15,756.00 5,64,413.00 6,08,705.00 4,53,353.00	2,41,81,244.00 43,37,647.00 74,30,097.00 1,35,739.00 20,16,811.00 <u>5,88,799.00</u>
Advance other than capital ac a) Security Deposits b) Advances to related parties (E c) Other advances (specify na i) Advances with Revenue ii) Income tax paid/deducto iii) Advance to suppliers iv) Advances recoverable i kind or for value to be v) Earnest money deposits vi) Prepaid expenses ** vii)Preoperative Expenses	mployee) hture) Authorities* ed at source n cash or received	6 2 1 1	7,89,326.00 8,12,512.00 0,15,756.00 5,64,413.00 6,08,705.00 <u>4,53,353.00</u> <u>16,51,590.00</u>	$2,41,81,244.00 \\ 43,37,647.00 \\ 74,30,097.00 \\ 1,35,739.00 \\ 20,16,811.00 \\ \underline{5,88,799.00} \\ \underline{16,51,590.00}$
Advance other than capital ac a) Security Deposits b) Advances to related parties (E c) Other advances (specify na i) Advances with Revenue ii) Income tax paid/deducto iii) Advance to suppliers iv) Advances recoverable i kind or for value to be v) Earnest money deposits vi) Prepaid expenses ** vii)Preoperative Expenses * Includes CGST Reimbursement of	mployee) hture) Authorities* ed at source n cash or received claim ₹ 4,98,230/- (P.Y. ₹ 70,	6 2 1 1 	7,89,326.00 8,12,512.00 0,15,756.00 5,64,413.00 6,08,705.00 4,53,353.00 16,51,590.00 9,47,411.00	$2,41,81,244.00 \\ 43,37,647.00 \\ 74,30,097.00 \\ 1,35,739.00 \\ 20,16,811.00 \\ \underline{5,88,799.00} \\ \underline{16,51,590.00} \\ 4,03,86,397.00 \\ \end{array}$
Advance other than capital ac a) Security Deposits b) Advances to related parties (E c) Other advances (specify na i) Advances with Revenue ii) Income tax paid/deducta iii) Advance to suppliers iv) Advances recoverable i kind or for value to be v) Earnest money deposits vi) Prepaid expenses ** vii)Preoperative Expenses * Includes CGST Reimbursement ** Includes unexpired insurance ₹	mployee) ture) Authorities* ed at source n cash or received claim ₹ 4,98,230/- (P.Y. ₹ 70, 2,60,370/- (P.Y. ₹2,04,630/-)	6 2 1 1 	7,89,326.00 8,12,512.00 0,15,756.00 5,64,413.00 6,08,705.00 4,53,353.00 16,51,590.00 9,47,411.00	$2,41,81,244.00 \\ 43,37,647.00 \\ 74,30,097.00 \\ 1,35,739.00 \\ 20,16,811.00 \\ \underline{5,88,799.00} \\ \underline{16,51,590.00} \\ 4,03,86,397.00 \\ \end{array}$
Advance other than capital ac a) Security Deposits b) Advances to related parties (E c) Other advances (specify na i) Advances with Revenue ii) Income tax paid/deducto iii) Advance to suppliers iv) Advances recoverable i kind or for value to be v) Earnest money deposits vi) Prepaid expenses ** vii)Preoperative Expenses * Includes CGST Reimbursement ** Includes unexpired insurance ₹2 13. EQUITY SHARE CAPITAL	mployee) ture) Authorities* ed at source n cash or received claim ₹ 4,98,230/- (P.Y. ₹ 70, 2,60,370/- (P.Y. ₹2,04,630/-)	6 2 1 1 	7,89,326.00 8,12,512.00 0,15,756.00 5,64,413.00 6,08,705.00 4,53,353.00 16,51,590.00 9,47,411.00	$2,41,81,244.00 \\ 43,37,647.00 \\ 74,30,097.00 \\ 1,35,739.00 \\ 20,16,811.00 \\ \underline{5,88,799.00} \\ \underline{16,51,590.00} \\ 4,03,86,397.00 \\ \end{array}$
Advance other than capital ac a) Security Deposits b) Advances to related parties (E c) Other advances (specify na i) Advances with Revenue ii) Income tax paid/deducto iii) Advance to suppliers iv) Advances recoverable i kind or for value to be v) Earnest money deposits vi) Prepaid expenses ** vii)Preoperative Expenses * Includes CGST Reimbursement ** Includes unexpired insurance ₹ <b>2</b> <b>13. EQUITY SHARE CAPITAL</b> AUTHORISED	mployee) ture) Authorities* ed at source n cash or received claim ₹ 4,98,230/- (P.Y. ₹ 70. 2,60,370/- (P.Y. ₹2,04,630/-)	6 2 1 1 .03,689/-) <u>1,49</u> and prepaid vehicle tax o	7,89,326.00 8,12,512.00 0,15,756.00 5,64,413.00 6,08,705.00 4,53,353.00 16,51,590.00 4,74,11.00 f ₹1,92,983/- (P.)	$2,41,81,244.00$ $43,37,647.00$ $74,30,097.00$ $1,35,739.00$ $20,16,811.00$ $\underline{5,88,799.00}$ $\underline{16,51,590.00}$ $4.03,86,397.00$ Y. ₹3,84,169/-)
Advance other than capital ac a) Security Deposits b) Advances to related parties (E c) Other advances (specify na i) Advances with Revenue ii) Income tax paid/deducto iii) Advance to suppliers iv) Advances recoverable i kind or for value to be v) Earnest money deposits vi) Prepaid expenses ** vii)Preoperative Expenses * Includes CGST Reimbursement ** Includes unexpired insurance ₹2 13. EQUITY SHARE CAPITAL	mployee) ture) Authorities* ed at source n cash or received claim ₹ 4,98,230/- (P.Y. ₹ 70, 2,60,370/- (P.Y. ₹2,04,630/-) - shares of ₹10.00 each	6 2 1 1 	7,89,326.00 8,12,512.00 0,15,756.00 5,64,413.00 6,08,705.00 4,53,353.00 16,51,590.00 4,74,11.00 f ₹1,92,983/- (P.)	$2,41,81,244.00 \\ 43,37,647.00 \\ 74,30,097.00 \\ 1,35,739.00 \\ 20,16,811.00 \\ \underline{5,88,799.00} \\ \underline{16,51,590.00} \\ 4,03,86,397.00 \\ \end{array}$
Advance other than capital ac a) Security Deposits b) Advances to related parties (E c) Other advances (specify na i) Advances with Revenue ii) Income tax paid/deducta iii) Advance to suppliers iv) Advances recoverable i kind or for value to be v) Earnest money deposits vi) Prepaid expenses ** vii)Preoperative Expenses * Includes UGST Reimbursement a ** Includes unexpired insurance ₹ <b>2</b> <b>13. EQUITY SHARE CAPITAL</b> AUTHORISED 60,00,000 (p.y.60,00,000) equity	mployee) ture) Authorities* ed at source n cash or received claim ₹ 4,98,230/- (P.Y. ₹ 70. 2,60,370/- (P.Y. ₹2,04,630/-) shares of ₹10.00 each LLY PAID UP	6 2 1 .03,689/-) <u>1.49</u> and prepaid vehicle tax o 6,00,00,000	7,89,326.00 8,12,512.00 0,15,756.00 5,64,413.00 6,08,705.00 4,53,353.00 16,51,590.00 4,7,411.00 f ₹1,92,983/- (P.)	2,41,81,244.00 $43,37,647.00$ $74,30,097.00$ $1,35,739.00$ $20,16,811.00$ $5,88,799.00$ $16,51,590.00$ $4,03,86,397.00$ Y. ₹3,84,169/-) $6,00,00,000.00$
Advance other than capital ac a) Security Deposits b) Advances to related parties (E c) Other advances (specify na i) Advances with Revenue ii) Income tax paid/deducto iii) Advance to suppliers iv) Advances recoverable i kind or for value to be v) Earnest money deposits vi) Prepaid expenses ** vii)Preoperative Expenses * Includes Unexpired insurance ₹ <b>13. EQUITY SHARE CAPITAL</b> AUTHORISED 60,00,000 (p.y.60,00,000) equity ISSUED, SUBSCRIBED & FU	mployee) ture) Authorities* ed at source n cash or received claim ₹ 4,98,230/- (P.Y. ₹ 70. 2,60,370/- (P.Y. ₹2,04,630/-) shares of ₹10.00 each LLY PAID UP	6 2 1 .03,689/-) <u>1,49</u> and prepaid vehicle tax o 6,00,00,000 7 paid up <u>4,92,39,00</u> <u>8,27,64</u>	7,89,326.00 8,12,512.00 0,15,756.00 5,64,413.00 6,08,705.00 <u>4,53,353.00</u> <u>16,51,590.00</u> <u>47,411.00</u> f₹1,92,983/- (P. <sup>3</sup> ) 0.00 0.00	2,41,81,244.00 43,37,647.00 74,30,097.00 1,35,739.00 20,16,811.00 <u>5,88,799.00</u> <u>16,51,590.00</u> 4,03,86,397.00 Y. ₹3,84,169/-) 6,00,00,000.00 4,92,39,000.00 <u>8,27,640.00</u>
Advance other than capital ac a) Security Deposits b) Advances to related parties (E c) Other advances (specify na i) Advances with Revenue ii) Income tax paid/deducta iii) Advance to suppliers iv) Advances recoverable i kind or for value to be v) Earnest money deposits vi) Prepaid expenses ** vii)Preoperative Expenses * Includes CGST Reimbursement a ** Includes unexpired insurance ₹ <b>2</b> <b>13. EQUITY SHARE CAPITAL</b> <b>AUTHORISED</b> 60,00,000 (p.y.60,00,000) equity <b>ISSUED, SUBSCRIBED &amp; FU</b> 49,23,900 (p.y.49,23,900) equity Add: Forfeited shares	mployee) ture) Authorities* ed at source n cash or received claim ₹ 4,98,230/- (P.Y. ₹ 70. 2,60,370/- (P.Y. ₹2,04,630/-) shares of ₹10.00 each LLY PAID UP shares of ₹10.00 each fully	6 2 1 .03,689/-) <u>1,49</u> and prepaid vehicle tax o 6,00,00,000 7 paid up <u>4,92,39,00</u> <u>8,27,64</u> 5,00,66,640	7,89,326.00 8,12,512.00 0,15,756.00 5,64,413.00 6,08,705.00 4,53,353.00 (6,51,590.00 (47,411.00 f₹1,92,983/- (P. <sup>3</sup> ) 0.00 0.00 0.00	2,41,81,244.00 $43,37,647.00$ $74,30,097.00$ $1,35,739.00$ $20,16,811.00$ $5,88,799.00$ $16,51,590.00$ $4,03,86,397.00$ Y. ₹3,84,169/-) $6,00,00,000.00$
Advance other than capital ac a) Security Deposits b) Advances to related parties (E c) Other advances (specify na i) Advances with Revenue ii) Income tax paid/deducta iii) Advance to suppliers iv) Advances recoverable i kind or for value to be v) Earnest money deposits vi) Prepaid expenses ** vii)Preoperative Expenses * Includes CGST Reimbursement a ** Includes unexpired insurance ₹2 <b>13. EQUITY SHARE CAPITAL</b> AUTHORISED 60,00,000 (p.y.60,00,000) equity ISSUED, SUBSCRIBED & FU 49,23,900 (p.y.49,23,900) equity Add: Forfeited shares a) Reconciliation of the number of	mployee) ture) Authorities* ed at source n cash or received claim ₹ 4,98,230/- (P.Y. ₹ 70. 2,60,370/- (P.Y. ₹2,04,630/-) shares of ₹10.00 each LLY PAID UP shares of ₹10.00 each fully	6 2 1 03,689/-) <u>1,49</u> and prepaid vehicle tax o 6,00,00,000 y paid up <u>4,92,39,00</u> <u>8,27,64</u> <u>5,00,66,640</u> inning and at the end of the second secon	7,89,326.00 8,12,512.00 0,15,756.00 5,64,413.00 6,08,705.00 4,53,353.00 (6,51,590.00 (47,411.00 f₹1,92,983/- (P. <sup>3</sup> ) 0.00 0.00 0.00	$\begin{array}{r} 2,41,81,244.00\\ 43,37,647.00\\ 74,30,097.00\\ \hline 1,35,739.00\\ 20,16,811.00\\ \underline{5,88,799.00}\\ 16,51,590.00\\ \underline{4,03,86,397.00}\\ Y. ₹3,84,169/-)\\ \hline 6,00,00,000.00\\ \underline{4,92,39,000.00}\\ \underline{8,27,640.00}\\ \underline{5,00,66,640.00}\\ \hline \end{array}$
Advance other than capital ac a) Security Deposits b) Advances to related parties (E c) Other advances (specify na i) Advances with Revenue ii) Income tax paid/deducta iii) Advance to suppliers iv) Advances recoverable i kind or for value to be v) Earnest money deposits vi) Prepaid expenses ** vii)Preoperative Expenses * Includes CGST Reimbursement a ** Includes unexpired insurance ₹ <b>2</b> <b>13. EQUITY SHARE CAPITAL</b> <b>AUTHORISED</b> 60,00,000 (p.y.60,00,000) equity <b>ISSUED, SUBSCRIBED &amp; FU</b> 49,23,900 (p.y.49,23,900) equity Add: Forfeited shares	mployee) ture) Authorities* ed at source n cash or received claim ₹ 4,98,230/- (P.Y. ₹ 70, 2,60,370/- (P.Y. ₹2,04,630/-) shares of ₹10.00 each LLY PAID UP shares of ₹10.00 each fully shares outstanding at the beg <u>31-03-2</u>	6 2 1 03,689/-) <u>1,49</u> and prepaid vehicle tax o 6,00,00,000 7 paid up <u>4,92,39,00</u> <u>8,27,64</u> <u>5,00,66,640</u> inning and at the end of ti <u>020</u>	7,89,326.00 8,12,512.00 0,15,756.00 5,64,413.00 6,08,705.00 <u>4,53,353.00</u> <u>16,51,590.00</u> <u>47,411.00</u> f₹1,92,983/- (P. <sup>-</sup> ) 0.00 0.00 0.00 0.00 0.00 0.00 0.00	$\begin{array}{r} 2,41,81,244.00\\ 43,37,647.00\\ 74,30,097.00\\ 1,35,739.00\\ 20,16,811.00\\ \underline{5,88,799.00}\\ 16,51,590.00\\ \underline{4,03,86,397.00}\\ Y. ₹3,84,169/-)\\ \hline 6,00,00,000.00\\ \underline{4,92,39,000.00}\\ \underline{8,27,640.00}\\ \underline{5,00,66,640.00}\\ \hline \hline \\ \hline 31-03-2019\\ \hline \end{array}$
<ul> <li>Advance other than capital ac</li> <li>a) Security Deposits</li> <li>b) Advances to related parties (E</li> <li>c) Other advances (specify na</li> <li>i) Advances with Revenue</li> <li>ii) Income tax paid/deducta</li> <li>iii) Advance to suppliers</li> <li>iv) Advances recoverable i</li> <li>kind or for value to be</li> <li>v) Earnest money deposits</li> <li>vi) Prepaid expenses **</li> <li>vii)Preoperative Expenses</li> <li>* Includes CGST Reimbursement at the insurance ₹</li> </ul> <b>13. EQUITY SHARE CAPITAL</b> <ul> <li>AUTHORISED</li> <li>60,00,000 (p.y.60,00,000) equity</li> <li>ISSUED, SUBSCRIBED &amp; FU</li> <li>49,23,900 (p.y.49,23,900) equity</li> <li>Add: Forfeited shares</li> </ul>	mployee) ture) Authorities* ed at source n cash or received claim ₹ 4,98,230/- (P.Y. ₹ 70, 2,60,370/- (P.Y. ₹2,04,630/-) shares of ₹10.00 each <b>LLY PAID UP</b> shares of ₹10.00 each fully shares outstanding at the beg <u>31-03-2</u> No. of shares	6 2 1 03,689/-) <u>1,49</u> and prepaid vehicle tax o 6,00,00,000 / paid up <u>4,92,39,00</u> <u>8,27,64</u> <u>5,00,66,640</u> inning and at the end of ti <u>020</u> Amount in (₹)	7,89,326.00         8,12,512.00         0,15,756.00         5,64,413.00         6,08,705.00 $4,53,353.00$ $16,51,590.00$ $4,7,411.00$ $f ₹ 1,92,983/- (P.Y)$ 0.00         0.00         0.00         0.00         0.00         0.00         No. of share	$\begin{array}{r} 2,41,81,244.00\\ 43,37,647.00\\ 74,30,097.00\\ \hline 1,35,739.00\\ 20,16,811.00\\ \underline{5,88,799.00}\\ 16,51,590.00\\ \underline{4,03,86,397.00}\\ Y. ₹3,84,169/-)\\ \hline 6,00,00,000.00\\ \underline{4,92,39,000.00}\\ \underline{8,27,640.00}\\ \underline{5,00,66,640.00}\\ \hline \hline \\ \hline 31-03-2019\\ \hline \hline \\ \hline \\$
Advance other than capital ac a) Security Deposits b) Advances to related parties (E c) Other advances (specify na i) Advances with Revenue ii) Income tax paid/deducto iii) Advance to suppliers iv) Advances recoverable i kind or for value to be v) Earnest money deposits vi) Prepaid expenses ** vii)Preoperative Expenses * Includes CGST Reimbursement a ** Includes unexpired insurance ₹2 <b>13. EQUITY SHARE CAPITAI</b> AUTHORISED 60,00,000 (p.y.60,00,000) equity ISSUED, SUBSCRIBED & FU 49,23,900 (p.y.49,23,900) equity Add: Forfeited shares a) Reconciliation of the number of Equity Shares At the beginning of the year	mployee) ture) Authorities* ed at source n cash or received claim ₹ 4,98,230/- (P.Y. ₹ 70, 2,60,370/- (P.Y. ₹2,04,630/-) shares of ₹10.00 each LLY PAID UP shares of ₹10.00 each fully shares outstanding at the beg <u>31-03-2</u>	6 2 1 03,689/-) <u>1,49</u> and prepaid vehicle tax o 6,00,00,000 7 paid up <u>4,92,39,00</u> <u>8,27,64</u> <u>5,00,66,640</u> inning and at the end of ti <u>020</u>	7,89,326.00 8,12,512.00 0,15,756.00 5,64,413.00 6,08,705.00 <u>4,53,353.00</u> <u>16,51,590.00</u> <u>47,411.00</u> f₹1,92,983/- (P. <sup>-</sup> ) 0.00 0.00 0.00 0.00 0.00 0.00 0.00	$\begin{array}{r} 2,41,81,244.00\\ 43,37,647.00\\ 74,30,097.00\\ \hline 1,35,739.00\\ 20,16,811.00\\ \underline{5,88,799.00}\\ 16,51,590.00\\ \underline{4,03,86,397.00}\\ Y. \overline{\$}3,84,169/-) \end{array}$ $6,00,00,000.00\\ 4,92,39,000.00\\ \underline{8,27,640.00}\\ \underline{5,00,66,640.00}\\ \hline \hline 31-03-2019\\ \hline \hline$
<ul> <li>Advance other than capital ac</li> <li>a) Security Deposits</li> <li>b) Advances to related parties (E</li> <li>c) Other advances (specify na</li> <li>i) Advances with Revenue</li> <li>ii) Income tax paid/deducta</li> <li>iii) Advance to suppliers</li> <li>iv) Advances recoverable i</li> <li>kind or for value to be</li> <li>v) Earnest money deposits</li> <li>vi) Prepaid expenses **</li> <li>vii)Preoperative Expenses</li> <li>* Includes CGST Reimbursement at the insurance ₹</li> </ul> <b>13. EQUITY SHARE CAPITAL</b> <ul> <li>AUTHORISED</li> <li>60,00,000 (p.y.60,00,000) equity</li> <li>ISSUED, SUBSCRIBED &amp; FU</li> <li>49,23,900 (p.y.49,23,900) equity</li> <li>Add: Forfeited shares</li> </ul>	mployee) ture) Authorities* ed at source n cash or received claim ₹ 4,98,230/- (P.Y. ₹ 70, 2,60,370/- (P.Y. ₹2,04,630/-) shares of ₹10.00 each <b>LLY PAID UP</b> shares of ₹10.00 each fully shares outstanding at the beg <u>31-03-2</u> No. of shares	6 2 1 03,689/-) <u>1,49</u> and prepaid vehicle tax o 6,00,00,000 / paid up <u>4,92,39,00</u> <u>8,27,64</u> <u>5,00,66,640</u> inning and at the end of ti <u>020</u> Amount in (₹)	7,89,326.00         8,12,512.00         0,15,756.00         5,64,413.00         6,08,705.00 $4,53,353.00$ $16,51,590.00$ $4,7,411.00$ $f ₹ 1,92,983/- (P.Y)$ 0.00         0.00         0.00         0.00         0.00         0.00         No. of share	2,41,81,244.00 43,37,647.00 74,30,097.00 1,35,739.00 20,16,811.00 <u>5,88,799.00</u> <u>16,51,590.00</u> 4,03,86,397.00 Y. ₹3,84,169/-) 6,00,00,000.00 4,92,39,000.00 <u>8,27,640.00</u> 5,00,66,640.00 31-03-2019 ts Amount in (₹) 4,92,39,000.00
Advance other than capital ac         a) Security Deposits         b) Advances to related parties (E         c) Other advances (specify na         i) Advances with Revenue         ii) Income tax paid/deducted         iii) Advance to suppliers         iv) Advances recoverable i         kind or for value to be         v) Earnest money deposits         vi) Prepaid expenses **         vii)Preoperative Expenses         * Includes UGST Reimbursement at         ** Includes unexpired insurance ₹2         13. EQUITY SHARE CAPITAI         AUTHORISED         60,00,000 (p.y.60,00,000) equity         ISSUED, SUBSCRIBED & FU         49,23,900 (p.y.49,23,900) equity         Add: Forfeited shares         a) Reconciliation of the number of         Equity Shares         At the beginning of the year         Add: Issued during the year	mployee) ture) Authorities* ed at source n cash or received claim ₹ 4,98,230/- (P.Y. ₹ 70. 2,60,370/- (P.Y. ₹2,04,630/-) $\checkmark$ shares of ₹10.00 each LLY PAID UP shares of ₹10.00 each fully shares of ₹10.00 each fully	6 2 1 03,689/-) <u>1,49</u> and prepaid vehicle tax o 6,00,00,000 / paid up <u>4,92,39,00</u> <u>8,27,64</u> <u>5,00,66,640</u> inning and at the end of ti <u>020</u> Amount in (₹) 4,92,39,000	7,89,326.00 8,12,512.00 0,15,756.00 5,64,413.00 6,08,705.00 4,53,353.00 16,51,590.00 4,7,411.00 f ₹1,92,983/- (P. 0.00 0.00 0.00 0.00 he year No. of share 49,23,900	2,41,81,244.00 43,37,647.00 74,30,097.00 1,35,739.00 20,16,811.00 <u>5,88,799.00</u> <u>16,51,590.00</u> 4,03,86,397.00 Y. ₹3,84,169/-) 6,00,00,000.00 4,92,39,000.00 <u>8,27,640.00</u> 5,00,66,640.00 31-03-2019 ts Amount in (₹) 4,92,39,000.00
Advance other than capital ac         a) Security Deposits         b) Advances to related parties (E         c) Other advances (specify na         i) Advances with Revenue         ii) Income tax paid/deducta         iii) Advance to suppliers         iv) Advances recoverable i         kind or for value to be         v) Earnest money deposits         vi) Prepaid expenses **         vii) Preoperative Expenses         * Includes UGST Reimbursement at         ** Includes unexpired insurance ₹2         13. EQUITY SHARE CAPITAI         AUTHORISED         60,00,000 (p.y.60,00,000) equity         ISSUED, SUBSCRIBED & FU         49,23,900 (p.y.49,23,900) equity         Add: Forfeited shares         a) Reconciliation of the number of         Equity Shares         At the beginning of the year         Add: Issued during the year         Outstanding at the end of the year         b) Share holders holding more than	mployee) ture) Authorities* ed at source n cash or received claim ₹ 4,98,230/- (P.Y. ₹ 70. 2,60,370/- (P.Y. ₹2,04,630/-) $\checkmark$ shares of ₹10.00 each LLY PAID UP shares of ₹10.00 each fully shares of ₹10.00 each fully	6 2 1 03,689/-) 1,49 and prepaid vehicle tax o 6,00,00,000 7 paid up 4,92,39,00 <u>8,27,64</u> 5,00,66,640 inning and at the end of ti 020 Amount in (₹) 4,92,39,000.00 4,92,39,000.00	7,89,326.00 8,12,512.00 0,15,756.00 5,64,413.00 6,08,705.00 4,53,353.00 16,51,590.00 2,47,411.00 f ₹1,92,983/- (P. 0.00 0.00 0.00 0.00 0.00 0.00 0.00 0	2,41,81,244.00 43,37,647.00 74,30,097.00 1,35,739.00 20,16,811.00 <u>5,88,799.00</u> <u>16,51,590.00</u> 4,03,86,397.00 Y. ₹3,84,169/-) 6,00,00,000.00 4,92,39,000.00 <u>8,27,640.00</u> 5,00,66,640.00 31-03-2019 ts Amount in (₹) 4,92,39,000.00
Advance other than capital ac         a) Security Deposits         b) Advances to related parties (E         c) Other advances (specify na         i) Advances with Revenue         ii) Income tax paid/deducta         iii) Advance to suppliers         iv) Advances recoverable i         kind or for value to be         v) Earnest money deposits         vi) Prepaid expenses **         vii)Preoperative Expenses         * Includes CGST Reimbursement at         ** Includes unexpired insurance ₹         13. EQUITY SHARE CAPITAL         AUTHORISED         60,00,000 (p.y.60,00,000) equity         ISSUED, SUBSCRIBED & FU         49,23,900 (p.y.49,23,900) equity         Add: Forfeited shares         a) Reconciliation of the number of         Equity Shares         At the beginning of the year         Add: Issued during the year         Outstanding at the end of the year         b) Share holders holding more than         Name of share holders	mployee) ture) Authorities* ed at source n cash or received claim ₹ 4,98,230/- (P.Y. ₹ 70, 2,60,370/- (P.Y. ₹2,04,630/-) shares of ₹10.00 each LLY PAID UP shares of ₹10.00 each fully shares of \$10.00 each	6 2 1 03,689/-) 1,49 and prepaid vehicle tax o 6,00,00,000 7 paid up 4,92,39,00 <u>8,27,64</u> 5,00,66,64( inning and at the end of th 020 Amount in (₹) 4,92,39,000.00 4,92,39,000.00	7,89,326.00 8,12,512.00 0,15,756.00 5,64,413.00 6,08,705.00 4,53,353.00 16,51,590.00 147,411.00 14	$\begin{array}{r} 2,41,81,244.00\\ 43,37,647.00\\ 74,30,097.00\\ \hline 1,35,739.00\\ 20,16,811.00\\ \underline{5,88,799.00}\\ 16,51,590.00\\ \underline{4,03,86,397.00}\\ Y. ₹3,84,169/-)\\ \hline 6,00,00,000.00\\ \hline 4,92,39,000.00\\ \underline{8,27,640.00}\\ \underline{5,00,66,640.00}\\ \hline \hline 31-03-2019\\ \hline 10\\ \hline 10\\ \hline 9\\ \hline 10\\ \hline 10$
<ul> <li>Advance other than capital ac</li> <li>a) Security Deposits</li> <li>b) Advances to related parties (E</li> <li>c) Other advances (specify na</li> <li>i) Advances with Revenue</li> <li>ii) Income tax paid/deducta</li> <li>iii) Advance to suppliers</li> <li>iv) Advances recoverable i</li> <li>kind or for value to be</li> <li>v) Earnest money deposits</li> <li>vi) Prepaid expenses **</li> <li>vii)Preoperative Expenses</li> <li>* Includes CGST Reimbursement attribute</li> <li>** Includes unexpired insurance ₹2</li> </ul> <b>13. EQUITY SHARE CAPITAL</b> <ul> <li>AUTHORISED</li> <li>60,00,000 (p.y.60,00,000) equity</li> <li>ISSUED, SUBSCRIBED &amp; FU</li> <li>49,23,900 (p.y.49,23,900) equity</li> <li>Add: Forfeited shares</li> </ul> a) Reconciliation of the number of <ul> <li>Equity Shares</li> <li>At the beginning of the year</li> <li>Add: Issued during the year</li> <li>Outstanding at the end of the year</li> <li>b) Share holders holding more that</li> </ul>	mployee) ture) Authorities* ed at source n cash or received claim ₹ 4,98,230/- (P.Y. ₹ 70, 2,60,370/- (P.Y. ₹2,04,630/-) shares of ₹10.00 each LLY PAID UP shares of ₹10.00 each fully shares of \$10.00 each fully \$10.00 each	6 2 1 03,689/-) <u>1,49</u> and prepaid vehicle tax o 6,00,00,000 7 paid up <u>4,92,39,00</u> <u>8,27,64</u> <u>5,00,66,644</u> inning and at the end of th <u>020</u> <u>Amount in (₹)</u> 4,92,39,000.00 <u>4,92,39,000.00</u> <u>1,2020</u>	7,89,326.00 8,12,512.00 0,15,756.00 5,64,413.00 6,08,705.00 4,53,353.00 16,51,590.00 1,47,411.00 f₹1,92,983/- (P.* 0.00 0.00 0.00 0.00 0.00 0.00 0.00 0	$\begin{array}{r} 2,41,81,244.00\\ 43,37,647.00\\ 74,30,097.00\\ \hline 1,35,739.00\\ 20,16,811.00\\ \underline{5,88,799.00}\\ 16,51,590.00\\ \underline{4,03,86,397.00}\\ Y. ₹3,84,169/-)\\ \hline 6,00,00,000.00\\ \underline{4,92,39,000.00}\\ \underline{31-03-2019}\\ \hline \\ \hline$
Advance other than capital ac         a) Security Deposits         b) Advances to related parties (E         c) Other advances (specify na         i) Advances with Revenue         ii) Income tax paid/deducta         iii) Advance to suppliers         iv) Advances recoverable i         kind or for value to be         v) Earnest money deposits         vi) Prepaid expenses **         vii)Preoperative Expenses         * Includes CGST Reimbursement at         ** Includes unexpired insurance ₹         13. EQUITY SHARE CAPITAL         AUTHORISED         60,00,000 (p.y.60,00,000) equity         ISSUED, SUBSCRIBED & FU         49,23,900 (p.y.49,23,900) equity         Add: Forfeited shares         a) Reconciliation of the number of         Equity Shares         At the beginning of the year         Add: Issued during the year         Outstanding at the end of the year         b) Share holders holding more than         Name of share holders	mployee) ture) Authorities* ed at source n cash or received claim ₹ 4,98,230/- (P.Y. ₹ 70, 2,60,370/- (P.Y. ₹2,04,630/-) shares of ₹10.00 each LLY PAID UP shares of ₹10.00 each fully shares of \$10.00 each	6 2 1 03,689/-) 1,49 and prepaid vehicle tax o 6,00,00,000 7 paid up 4,92,39,00 <u>8,27,64</u> 5,00,66,64( inning and at the end of th 020 Amount in (₹) 4,92,39,000.00 4,92,39,000.00	7,89,326.00 8,12,512.00 0,15,756.00 5,64,413.00 6,08,705.00 4,53,353.00 16,51,590.00 147,411.00 14	$\begin{array}{r} 2,41,81,244.00\\ 43,37,647.00\\ 74,30,097.00\\ \hline 1,35,739.00\\ 20,16,811.00\\ \underline{5,88,799.00}\\ \hline 16,51,590.00\\ \underline{4,03,86,397.00}\\ Y. ₹3,84,169/-)\\ \hline 6,00,00,000.00\\ \hline 4,92,39,000.00\\ \hline \underline{31.03-2019}\\ \hline 31.03-2019\\ \hline 31.03-201$

c. Rights, preferences and restrictions attached to shares

The Company has only one class of equity shares having a par value of  $\overline{\mathbf{x}}$ 10 each. Each shareholder is eligible for one vote per share held. The dividend proposed by the Board of Directors is subject to the approval of the shareholders in the ensuing Annual General Meeting, except in case of interim dividend. In the event of liquidation, the equity shareholders are eligible to receive the remaining assets of the Company after distribution of all preferential amount, in proportion to their shareholding.

#### **14. OTHER EQUITY**

Particulars	Capital Reserve	General reserve	Retained Earnings	Uther	Equity Portion of Compound Financial Instruments*	
Balance as on 1 <sup>st</sup> April 19	-	20,00,00,000.00	26,24,56,878.00	-	1,98,000.00	46,26,54,878.00
Add: Profit during the year			2,84,53,849.00			2,84,53,849.00
Less: Transferred to Reserve		1,00,00,000.00	(1,00,00,000.00)			-
Less: Dividend		-	(59,08,680.00)			(59,08,680.00)
Less: Dividend distribution tax		-	(12,14,543.00)			(12,14,543.00)
Less: Taxation relating to prior years		-	(13,60,127.00)			(13,60,127.00)
Balance as at 31 <sup>st</sup> March,2020	-	21,00,00,000.00	27,24,27,377.00	-	1,98,000.00	48,26,25,377.00

\* Note:- Equity Portion of Compound Financial Instruments includes interest free loan from AIDC.

	Particulars	Capital Reserve	General reserve	Retained Earnings	()ther	Equity Portion of Compound Financial Instruments*	
Ba	alance as on 1 <sup>st</sup> April 18	-	19,00,00,000.00	23,71,49,001.00	-	1,98,000.00	42,73,47,001.00
Ac	dd: Profit during the year			4,60,54,914.00			4,60,54,914.00
Le	ess: Transferred to Reserve		1,00,00,000.00	(1,00,00,000.00)			-
Le	ess: Dividend		-	(59,08,680.00)			(59,08,680.00)
Le	ess: Dividend distribution tax		-	(12,02,865.00)			(12,02,865.00)
Le	ess: Taxation relating to prior years		-	(36,35,492.00)			(36,35,492.00)
Ba	alance as at 31st March,2019	-	20,00,00,000.00	26,24,56,878.00	-	1,98,000.00	46,26,54,878.00

\* Note:- Equity Portion of Compound Financial Instruments includes interest free loan from AIDC.

#### 15. NON CURRENT LIABILITIES FINANCIAL LIABILITIES BORROWINGS Secured

Term loans from Bank (SBI)

<u>18,76,82,811.00</u> <u>18,76,82,811.00</u>

#### <u>23,03,85,419.00</u> <u>23,03,85,419.00</u>

- Note: i) Term loan of ₹29.00 crore (p.y. ₹29.00 crore) for Samaguri Project from State Bank of India is secured by way of equitable mortgage on land measuring 6769.29 sq. meter, along with factory building, located at Gendhali Bebejia, Nagaon and hypothecation of plant & machinery in that plot. Collateral security of EM on the existing factory land measuring 8254.25 sq. mt with factory building located at Saukuchi, Guwahati. Monthly repayment is ₹20.00 lakhs, starting in April, 2018 and last instalment is due in March, 2025. There is no default of Principal and interest payment.
  - ii) Term loan of ₹1.69 crores (p.y. ₹1.69 crore) for DA (expansion) Project from State Bank of India is secured by way of equitable mortgage on land measuring 8254.25 sq. meters at Saukuchi, Guwahati along with factory building and hypothecation over plant & machinery located in that plot. Monthly repayment is @ ₹3.52 lakhs, last instalment due on 01.03.2022. There is no default of principal and interest payment.

iii) Two directors of the company have personally guaranteed the repayment of the above two loans.

- iv) Collateral security of first charge on the current assets of the company for the above two loans.
- v) Car loan of ₹24.00 lakhs (p.y. ₹24.00 lakhs) is secured by hypothecation of the vehicle and personal guarantee of a director. The loan is repayable in 84 EMI of ₹40,776/- each, last installment was due on 07-12-2019.

#### **16. NON-CURRENT PROVISIONS**

a) Provision for employee benefits		
i) Provision for gratuity	3,88,117.00	11,21,501.00
ii)Provision for leave encashment	24,01,320.00	23,22,558.00
b) Others	-	
	27,89,437.00	34,44,059.00

The Company makes annual contribution to the Employee's Group Gratuity-cum-Life Assurance Scheme of the Life Insurance Corporation of India, a funded defined benefit plan for eligible employees. The scheme provides for lump sum payment to vested employees at retirement, death while in employment or on termination of employment of an amount equivalent to 15 days salary payable for each completed year of service or thereof in excess of 6 months subject to a maximum of ₹15 lacs. Vesting occurs upon completion of 5 years of service. The present value of the defined benefit obligation and the related current service cost were measured using the Projected Unit Credit Method with actuarial valuations being carried out at each balance sheet date.

17. DEFERRED TAX LIABILITIES	<u>1,98,78,205.00</u>	1,86,85,932.00
	1,98,78,205.00	1,86,85,932.00

#### **18. OTHER NON CURRENT LIABILITIES**

<b>18. OTHER NON CURRENT LIABILITIES</b>		
a)Advance b)Others*	<u>94,28,541.00</u> <u>94,28,541.00</u>	<u>82,97,237.00</u> <u>82,97,237.00</u>
*Interest free security deposit received from dealers/ customers against	st cylinder holding.	
19. CURRENT LIABILITIES		
FINANCIAL LIABILITIES		
BORROWINGS Secured		
Loans repayable on demand		
Working capital loan from SBI, Guwahati	<u>5,33,66,720.00</u> <u>5,33,66,720.00</u>	<u>4,94,45,181.00</u> <u>4,94,45,181.00</u>
<ul><li>i) Working capital loan is secured by hypothecation of entire stocks of extension of charge on fixed assets of projects financed by SBI ii) Two Directors of the Company have personally guaranteed the re</li></ul>	I	ny and collateral security
20. TRADE PAYABLES		
a) Micro and small enterprises	-	-
b) Others	50,87,469.00 1,84,	<u>1,84,39,762.00</u> 39,762.00
Dues to Micro and Small Enterprises have been determined to the information collected by the Management.	e extent such parties have been ic	lentified on the basis of
21. OTHER FINANCIAL LIABILITIES		
a) Current maturities of long term borrowings	4,26,24,000.00	3,80,44,438.00
b) Interest accrued but not due on borrowings	22,32,768.00	22,26,184.00
c) Unpaid dividend	$\frac{9,60,620.00}{4,58,17,388.00}$	<u>9,07,220.00</u> <u>4,11,77,842.00</u>
22. OTHER CURRENT LIABILITIES		
a) Advance received from customers	9,36,984.00	12,99,453.00
b) Salary, wages, bonus and other employee payable	37,14,659.00	39,88,342.00
c) Other payables *	<u>1,44,22,234.00</u>	<u>1,21,64,029.00</u>
	<u>1,90,73,877.00</u>	<u>1,74,51,824.00</u>
*Includes electricity bill accrued but not due ₹ 83,24,386/- (P.Y. ₹ 95,85,5	909/-) and other liabilities of ₹58,28	,548/-(P.Y. ₹23,20,620/-)
23. CURRENT PROVISIONS		
a) Provision for employee benefits Provision for bonus	14,17,134.00	20,00,757.00
Provision for leave encashment	<u>25,06,878.00</u>	19,47,758.00
	39,24,012.00	<u>39,48,515.00</u>
24. CURRENT TAX LIABILITIES (Net) Current		
Current tax liability		
Provision for income tax	<u>25,72,748.00</u> <u>25,72,748.00</u>	
25. REVENUE FROM OPERATIONS		
a) Sales of products (excluding inter branch sales)*	36,60,92,141.00	34,16,73,974.00
b) Sales of services	1,10,66,252.00	1,36,37,283.00
c) Other operating revenue (Government grant)	4,98,230.00	70,03,689.00
d) Construction income	<u>7,70,40,616.00</u> 45,46,97,239.00	<u>4,77,72,127.00</u> 41,00,87,073.00
*Excluded inter branch sale ₹ 8.26.75.367/- (P.Y. ₹ 6.65.68.235/-)	TJ,TU,71,4J7.UU	<u>+1,00,07,073.00</u>

\*Excluded inter branch sale ₹ 8,26,75,367/- (P.Y. ₹ 6,65,68,235/-)

#### **26. OTHER INCOME**

a) Interest income on			
,	1,18,75,201.00		
Less: Excess accounted in F.Y. 2018-19	20,87,827.00	97,87,374.00	1,39,91,453.00
Others *		4,96,003.00	3,150.00
b)Gain on investment carried at FVTPL		, , ,	-,
i) Long term gain		65,780.00	3,41,397.00
ii) Short term gain		5,20,027.00	3,81,975.00
iii) Fair value of Current investments		6,849.00	3,45,418.00
c) Misc. Income		-	1,05,82,192.00
d) Other gain and (losses)			
Net gain(losses) on foreign currency transactions		2,00,122.00	-
e) Profit/(Loss) from sale of assets (net)		-	2,209.00
f) Other non-operating income **		3,48,532.00	1,87,736.00
		1,14,24,687.00	2,58,35,530.00

\*Load Security interest received from APDCL ₹4,96,003/-, \*\* Cash back from Fleet Card ₹3,09,567/-, Insurance claim received ₹38,600/- (PY : Power Subsidy Received from Govt. of Assam ₹1,05,82,192/-)

27. COST OF MATERIALS CONSUMED		
a) Raw materials consumed*		
Opening Stock	55,95,050.00	31,60,713.00
Add: Purchase & Other Direct Expenses	2,75,76,232.00	3,87,25,845.00
-	3,31,71,282.00	4,18,86,558.00
Less: Closing Stock	29,06,530.00	55,95,050.00
	3,02,64,752.00	3,62,91,508.00
b) Stores & spares consumed	80,77,119.00	62,12,892.00
<u></u>	<u>83,41,871.00</u>	4,25,04,400.00
*Includes calcium carbide ₹1,86,06,782/- and Ammonium nitrate ₹1,1 All the materials, stores and spares consumed during the year are indig	, ,	
28. PURCHASE OF STOCK IN TRADE		
Purchase of stock in trade*	<u>1,60,37,161.00</u>	43,31,133.00
	1,60,37,161.00	43,31,133.00
*Excludes inter branch purchase ₹8,26,75,373.00 (P.Y. ₹6,65,68,235.	00)	
29. CHANGES IN INVENTORIES OF FINISHED GOODS, (include	ling	
Raw materials, Stock in trade and work-in-progress)	0	
Opening balance		
a) Finished goods	69,50,666.00	31,07,625.00
b) Stock in trade	1,36,823.00	1,13,406.00
c) Work-in-progress	<u>3,68,57,782.00</u>	<u>1,52,08,001.00</u>
Total opening balance	4,39,45,271.00	1,84,29,032.00

Closing balance a) Finished goods 52,68,577.00 69,50,666.00 b) Stock in trade 1,28,745.00 1,36,823.00 c) Work-in-progress 1,50,71,870.00 3,68,57,782.00 Total closing balance 2,04,69,192.00 4,39,45,271.00 2,34,76,079.00 (2,55,16,239.00) **30. EMPLOYEES BENEFIT EXPENSES** a) Salary & wages, bonus etc 3,56,86,536.00 3,57,37,575.00 b) Contribution to Provident & other funds \* 25,81,373.00 39,73,691.00 c) Staff welfare 8,31,035.00 8,24,415.00 3,90,98,944.00 4,05,35,681.00

\*Includes EPF ₹17,68,574/- ( ₹18,13,480/-, ESIC ₹4,24,682/- ( ₹5,84,357/-) and gratuity fund contribution ₹3,88,117/- (PY ₹15,75,854/-).

31.FINANCE COST		
a) Interest on term loan	2,46,81,592.00	2,76,81,666.00
b) Interest on loan against deposits	23,08,911.00	-
c) Interest on working capital loan	40,08,503.00	37,92,467.00
d) Interest to others	11,758.00	3,17,170.00
e) Bank guarantee commission & charges	8,09,970.00	9,95,432.00
	3,18,20,734.00	3,27,86,735.00

#### **32.OTHER EXPENSES**

Power cost		10,35,71,621.00	10,95,49,644.00
Distribution expenses		2,94,10,457.00	2,45,48,194.00
Travelling & conveyance		8,67,124.00	11,61,581.00
Printing & stationery		2,56,965.00	2,31,639.00
Telephone, fax & internet		2,96,591.00	2,96,911.00
Bank Commission and Charges		649.00	2,09,326.00
Postage		29,074.00	45,959.00
Advertisement		1,23,528.00	77,932.00
Books & periodicals		3,135.00	18,171.00
Directors' sitting fees		1,30,000.00	1,77,500.00
Director's Commission		2,97,434.00	4,84,775.00
Donation		11,000.00	55,750.00
Miscellaneous expenses		81,804.00	75,142.00
House rent		12,40,000.00	12,27,875.00
Insurance		4,45,638.00	4,52,019.00
Membership & subscription		1,37,597.00	96,500.00
Petrol, oil & lubricant		2,17,482.00	3,56,658.00
Professional fees		4,06,190.00	5,43,040.00
Rates & taxes		3,29,614.00	2,31,626.00
Repairs & AMC:		20,13,903.00	
Building	4,78,684.00		6,94,777.00
Machinery	9,48,801.00		14,09,382.00
Motor vehicles	1,47,827.00		1,84,848.00
Computer	2,01,990.00		3,35,060.00
Others	2,36,601.00		1,72,037.00
Lime sludge disposal expense		2,92,905.00	6,58,550.00
Loss on Sale of Assets		45,272.00	-
Bad debt written off		-	1,09,609.00
Provision for bad debts		3,48,770.00	-
Security expenses		18,15,615.00	18,40,131.00
Statutory fees		3,53,676.00	13,40,229.00
Payment to auditors (ref. Note 28(11)		82,500.00	51,500.00
Registrars & share transfer expenses		12,000.00	12,000.00
Recruitment expenses		10,000.00	-
Office electricity expenses		2,99,324.00	2,67,546.00
Corporate social responsibility (CSR)	expenditure	29,93,000.00	7,12,105.00
Expenses against construction income	-	7,51,00,232.00	7,81,51,406.00
		22,12,23,099.00	22,57,79,422.00

#### Notes on Financial Statements for the year ended 31<sup>st</sup> March,2020 (Contd.)

#### **33. DEFERRED TAX**

The current year Deferred tax liability of Rs. 11,92,273/- has been debited to Statement of Profit & Loss. Details are as below:

Particulars	31-03-2020	Current year charge/(credit)	31-03-19
Deferred tax liability			
Depreciation & amortization (A)	2,00,19,466	1,45,532	1,98,73,934
Deferred tax assets			
Leave salary (B)	1,41,261	(10,46,741)	11,88,002
Deferred tax liability/(assets) (net) (A)-(B)	1,98,78,205	11,92,273	1,86,85,932
34. Foreign exchange transactions			
a) Value of import:			
i) Raw materials	:	NIL	(P.Y. NIL)
ii) Component and spare parts	:	NIL (P.	Y.Rs. 12,99,971/-)
iii) Capital goods	:	Rs. 62,90,615/-	(P.Y. NIL)
iv) Advance for capital goods	:	NIL	(P.Y. NIL)
v) Advance for Stores & Spares	:	NIL	(P.Y. NIL)
b) Expenditure in foreign currency:			
i) On account of royalty, know-how,			
professional and consultancy fee & intere	st:	NIL	(P.Y. NIL)
ii) Others	: F	Rs.1,23,85,972/- (F	P.Y. Rs. 3,45,500/-)
iii) Advance for expenses	:	NIL (P	.Y. Rs.35,88,087/-
c) Value of imported raw materials, spares			
and component and percentage with			
indigenous of each with total consumption	:	NIL	(P.Y. 19.25%)
d) Dividends remitted in foreign currency:			· · · · · · · · · · · · · · · · · · ·
i) No. of non-resident shareholders		NIL	(P.Y. NIL)
ii) No of share held by them	•	NIL	(P.Y. NIL)
	•	NIL	
iii) Amount of dividend paid	•	INIL	(P.Y. NIL)
e) Earning in foreign exchange:		NII	
i) Export of goods calculated on FOB basis	:	NIL	(P.Y. NIL)
ii) Royalty, know-how, professional &		NII	
consultation fee	:	NIL	(P.Y. NIL)
iii) Interest and dividend	:	NIL	(P.Y. NIL)
iv) Other income, indicating the nature there of		NIL	(P.Y. NIL)
<b>35.</b> The figures related to previous year have been r	eclassified, wher	ever necessary.	
86. Earnings per share (EPS) – Basic & Diluted	:	Rs. 5.78	(P.Y. Rs. 9.35)
<b>37.</b> Contingent liabilities to the extent not provid	ed		
i. Bank guarantees given by bank on behalf of the	e company: Rs.	3,58,00,607.00 (P.	Y. Rs. 5,52,47,743.00

ii. Excise Duty of Rs 22,93,920/-

In view of appeal filed by the department before Gauhati High Court against order of Custom, Excise & Service Tax Appellate Tribunal. The liability was arisen out of disallowance of CENVAT credit which was availed by Company during the period April'10 to April'11.

#### iii. Excise Duty of Rs 15,95,332/-

In view of Company's appeal was rejected by Custom, Excise & Service Tax Appellate Tribunal. The liability was arisen out of disallowance of refund pertaining to period Nov.'07 to June.'08 under notification no. 32/99-CE dated 08/07/1999. The company has filed appeal before Gauhati High Court.

#### iv. Excise Duty of Rs 50,94,772/-

In view of the Supreme Court order no. Ref: CIVIL APPEAL No. 2256-2263 of 2020 (arising out of S.L.P. (C) Nos. 28194-28201/2010) dated 22<sup>nd</sup> April 2020, the excise duty of Rs 50,94,772/received by the Company is shown as contingent liability. The company is in the process of filing a review petition with the Supreme court.

- 38. Amount due and outstanding to be credited to Investor Education & Protection Fund: NIL (P.Y. NIL).
- 39. The value of contract outstanding on capital account at year end less advance is estimated at Rs. Nil (P.Y. Rs. NIL)
- **40.** The Company is engaged in the business of manufacture, trading, services and construction of facilities of industrial & medical gases and natural gas, which is a single business segment as per Ind AS-108. All the activities of the Company are in India and hence is a single geographical segment.

#### Notes on Financial Statements for the year ended 31 st March, 2020 (Contd.)

41	Revenue from sales of products and services :	Current year	Previous year
	a) Products Sale of gases	<u>36,60,92,141.00</u> 36,60,92,141.00	<u>34,16,73,974.00</u> 34,16,73,974.00
	b) Services		
	Sale of services	$\underline{1,10,66,252.00}$ $\underline{1,10,66,252.00}$	<u>1,36,37,283.00</u> <u>1,36,37,283.00</u>
	c) Other operating revenue		
	i) NEIIPP incentive	<u>4,98,230.00</u> 4,98,230.00	70,03,689.00 70,03,689.00
	d) Constructions income	7 <u>,70,40,616.00</u> <b>7</b> ,70,40,616.00	<u>4,77,72,127.00</u> 4,77,72,127.00
	Total	45,46,97,239.00	41,00,87,073.00
42	Payment to auditors :	Current year	Previous year
	Statutory audit fee	60,000.00	27,500.00
	Taxation matters	15,000.00	11,000.00
	For other services		5,500.00
	Total	75,000.00	44,000.00

#### 43 Managerial remuneration to managing director during the year was Rs. 28,09,034.00

	<u>Current year</u>	Previous year
Salary	21,15,000.00	19,35,000.00
House rent allowance/accommodation	3,60,000.00	3,60,000.00
Contriburion to EPF	21,600.00	21,600.00
Medical reimbursement	15,000.00	15,000.00
Commission payable on profit	<u>2,97,434.00</u>	4,84,775.00
Total	28,09,034.00	28,16,375.00

#### 44. Related party disclosures:

a) List of related parties with whom the company has entered into transactions during the year in the ordinary course of business.

	<u>Party</u>	Relation
A)	Assam Air Products (P) Ltd.	Common Directors
B)	Mrs. Anamika Chowdhary	Director
C)	Mrs. Kalpana Barooah	Relative of Director

- C) Mrs. Kalpana Barooah
- b) Related party transactions:

Transactions	(A)	<b>(B)</b>	(C)	Total
Sales	15,08,35,729	-	-	15,08,35,729
House rent paid	-	8,80,000	360,000	12,40,000
Debit balance as on 31-03-20	10,20,173	-	-	10,20,173

(Amount in ₹)

#### Form No. SH-13

#### NOMINATION FORM

# [Pursuant to section 72 of the Companies Act, 2013 and rule 19(1) of the Companies (Share Capital and Debentures) Rules 2014]

To Premier Cryogenics Ltd. 136, Maniram Dewan Road Chandmari, Guwahati – 781 003

I/We..... the holder(s) of the securities particulars of which are give hereunder wish to make nomination and do hereby nominate the following persons in whom shall vest, all the rights in respect of such securities in the event of my/our death.

#### (1) PARTICULARS OF THE SECURITIES (in respect of which nomination is being made)

Nature of securities	Folio No.	No. of securities	Certificate No.	Distinctive No.

#### (2) PARTICULARS OF NOMINEE/S -

- (a) Name :
- (b) Date of Birth:
- (c) Father's/Mother's/Spouse's name:
- (d) Occupation
- (e) Nationality:
- (f) Address:
- (g) E-mail id:
- (h) Relationship with the security holder:

#### (3) IN CASE NOMINEE IS A MINOR-

- (a) Date of birth:
- (b) Date of attaining majority
- (c) Name of guardian:
- (d) Address of guardian:

#### Name:

Address :

Name of the Security

Holder(s)

Signature

Witness with name and address